PRICE OF ATTENDANCE

UNIVERSITY OF HAWAI‘I

ACADEMIC YEAR 1999-2000

Institutional Research Office

University of Hawai‘i

December 1999

File Reference: Management and Planning Support Folder, Finance

Reports now available online at: http://www.hawaii.edu/iro/maps.htm

University of Hawai‘i - Full-Time Tuition and Fees

Figure 1
Mānoa Resident

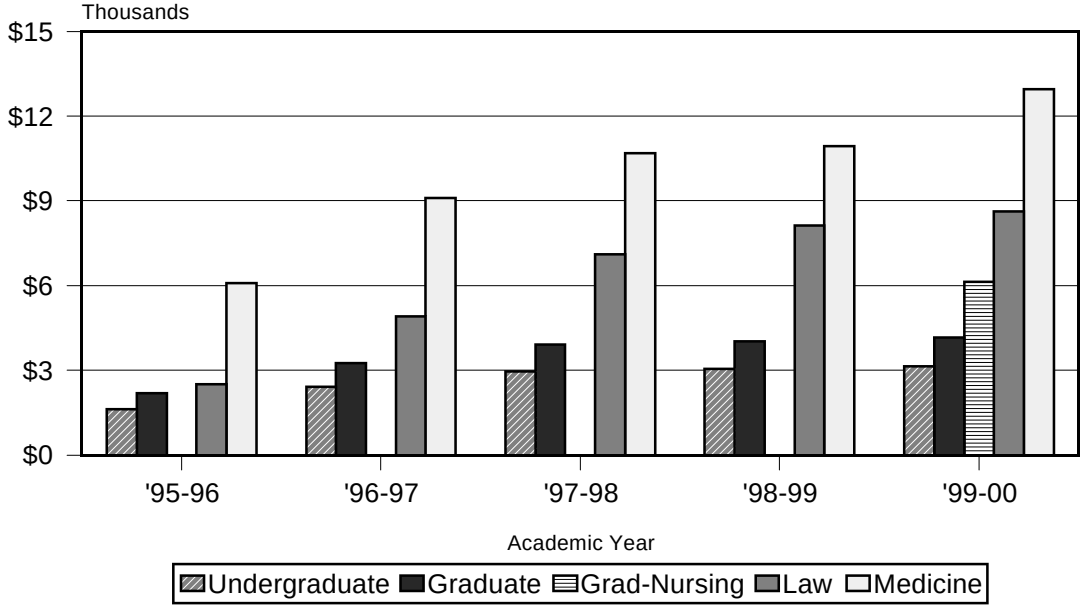

Figure 2
Mānoa Non-Resident

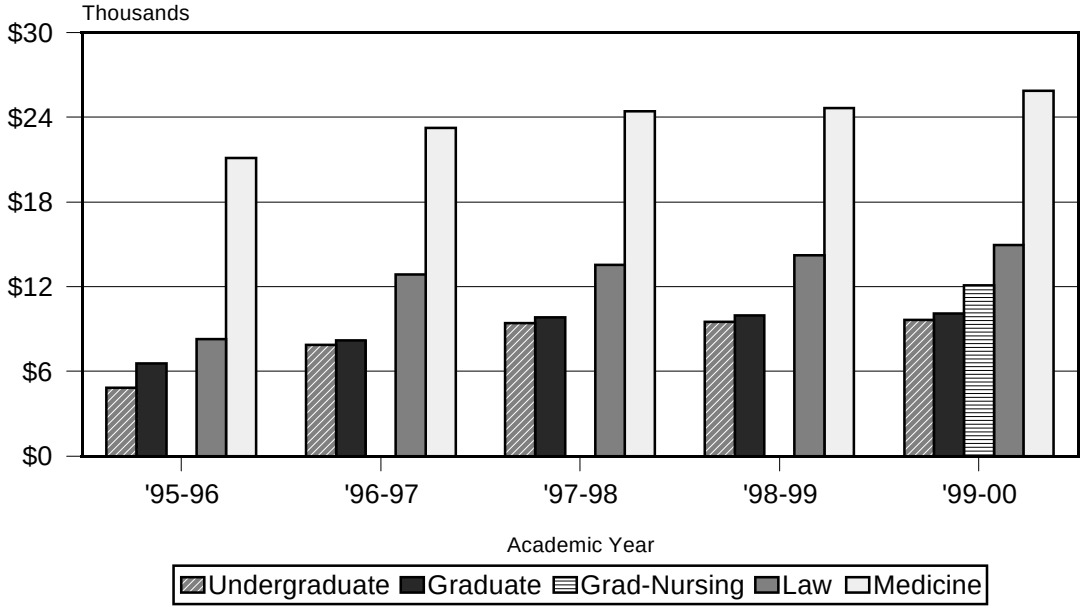

Notes: For AYs '97-98 and '98-99, resident law rates depend on the year of entrance. Figure 1 law rates are for first year (entering class) students. Graduate Nursing tuition and fees began in AY '99-00.

December 1999

Figure 3
Hilo Resident

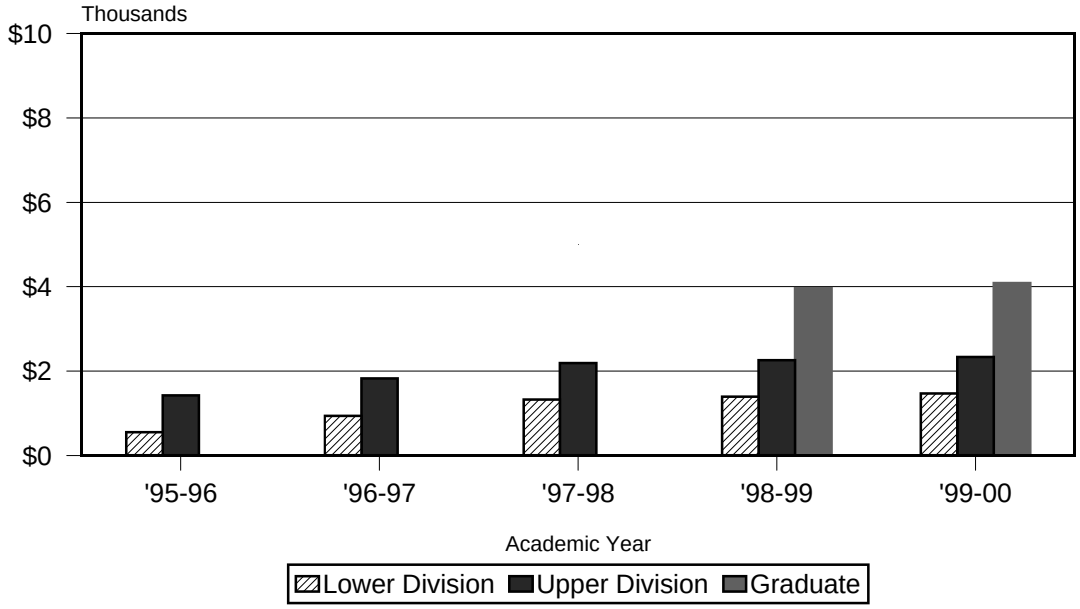

Figure 4
Hilo Non-Resident

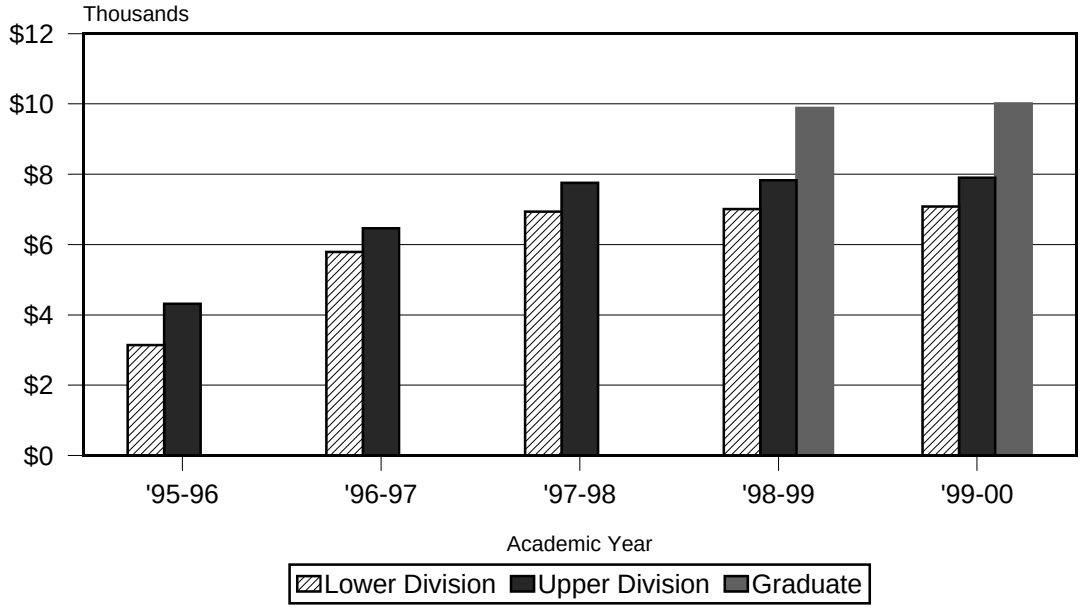

Figure 5
West O‘ahu / Community Colleges Resident

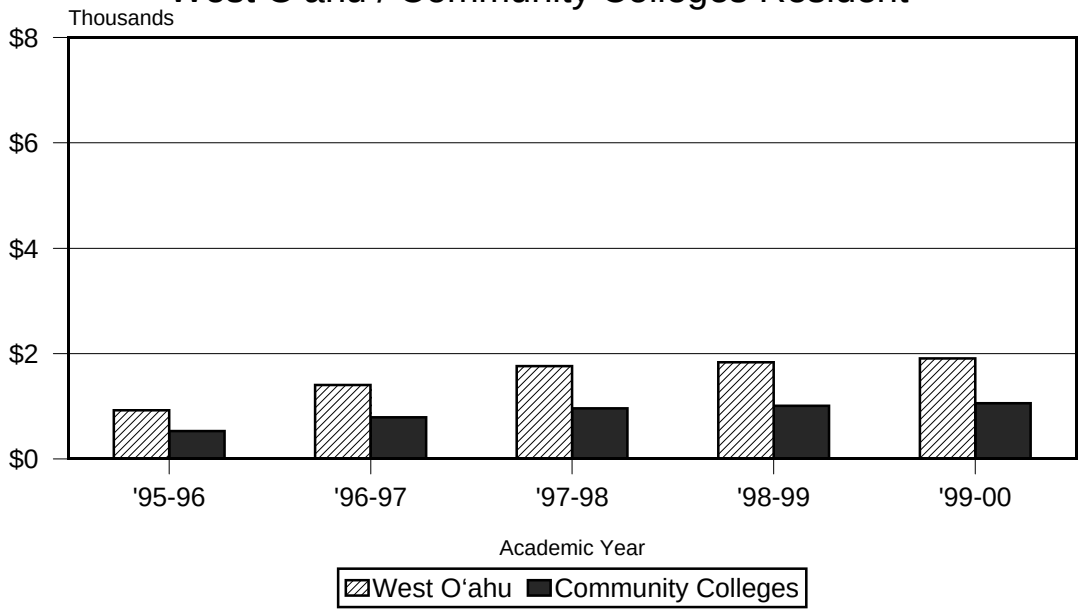

Figure 6
West O‘ahu / Community Colleges Non-Resident

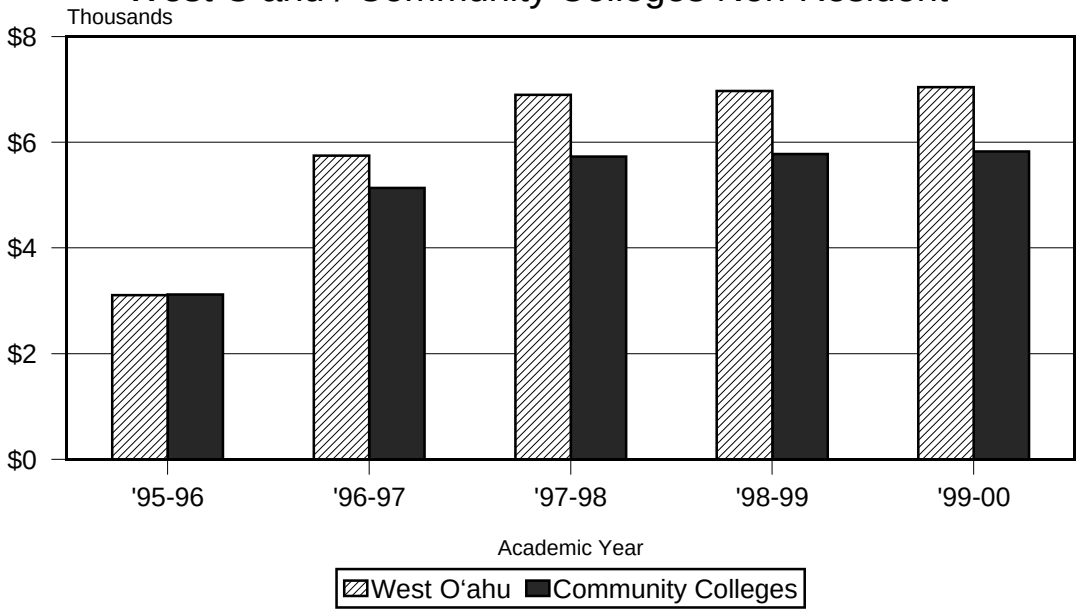

University of Hawai‘i - Direct and Indirect Prices of Attendance

Figure 7
Full-time Undergraduate Resident, Living at Home

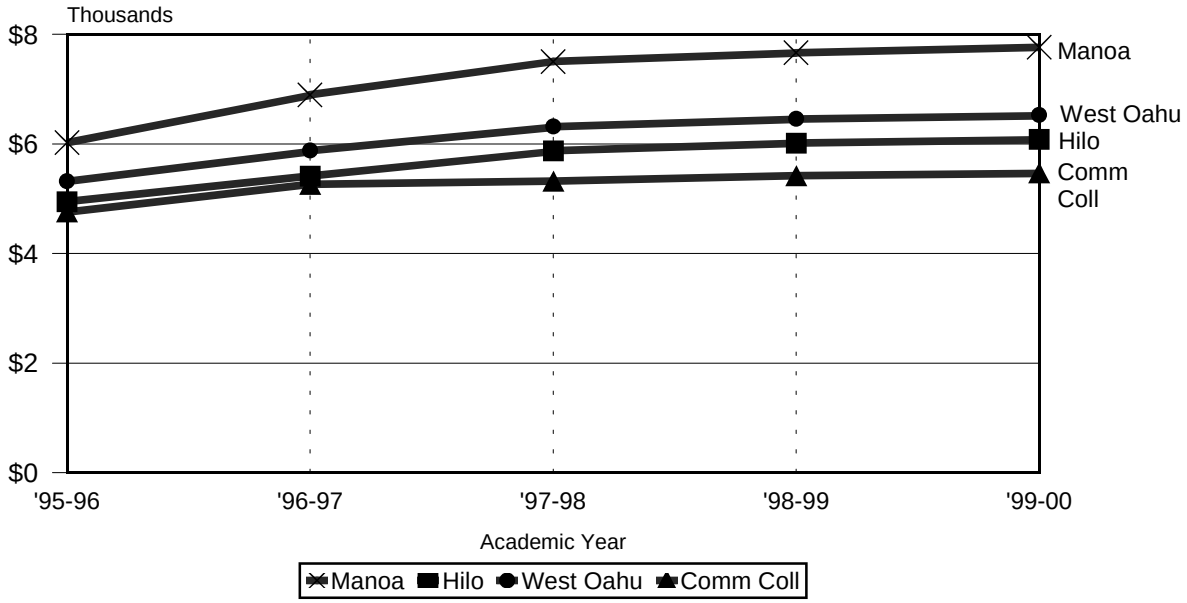

Figure 8
University of Hawai‘i at Mānoa

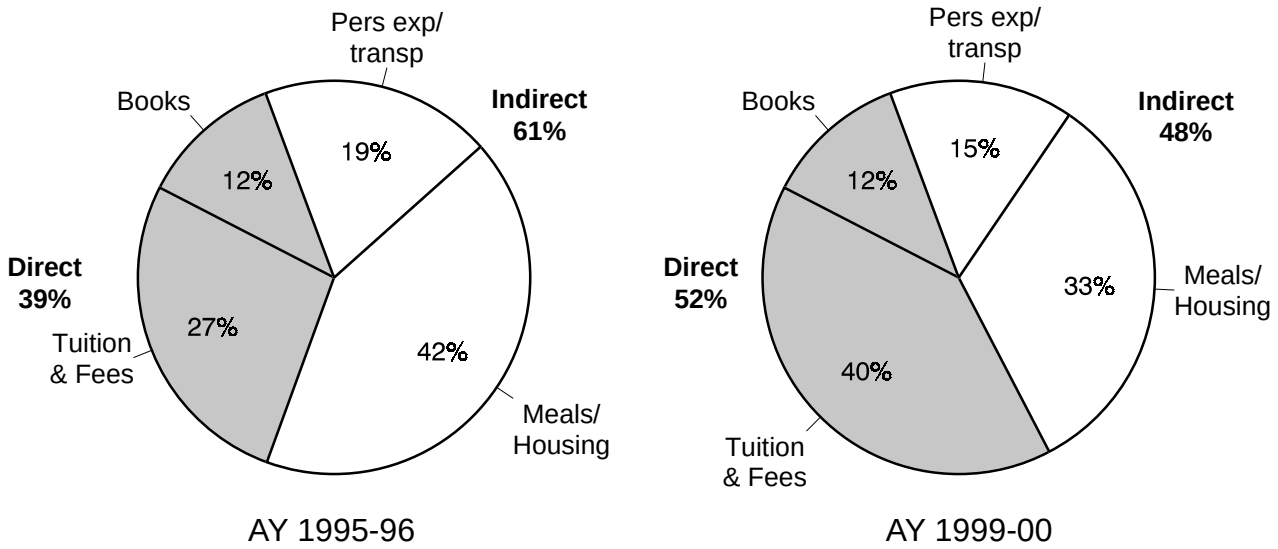

Note: Prices are for full-time, undergraduate residents living at home. They are calculated estimates which can vary greatly for individual students.

December 1999

TABLE 1
ANNUAL TUITION AND REQUIRED FEES FOR FULL-TIME STUDENTS
UNIVERSITY OF HAWAI'I
ACADEMIC YEAR 1995-96 to 1999-00
RESIDENT

Campus	AY 1995-96			AY 1996-97			AY 1997-98			AY 1998-99			AY 1999-00		
	Annual ($)			*Annual ($)*			*Annual ($)*			*Annual ($)*			*Annual ($)*		
	Tuition	*Fees*	*Total*	*Tuition*	*Fees*	*Total*	*Tuition*	*Fees*	*Total*	*Tuition*	*Fees*	*Total*	*Tuition*	*Fees*	*Total*
UH-Manoa															
Undergraduate 1/	1,534	97	1,631	2,304	118	2,422	2,832	118	2,950	2,928	118	3,046	3,024	118	3,142
Graduate	2,090	97	2,187	3,144	118	3,262	3,792	118	3,910	3,912	118	4,030	4,032	118	4,150
Graduate- Nursing													6,024	118	6,142
Law	2,426	87	2,513	4,800	108	4,908							8,520	108	8,628
Entering Class of 1995							5,280	108	5,388	5,808	108	5,916			
Entering Class of 1996							5,280	108	5,388	7,704	108	7,812			
Entering Class of 1997							7,008	108	7,116	8,016	108	8,124			
Medicine	5,996	87	6,083	9,000	108	9,108	10,584	108	10,692	10,824	108	10,932	12,840	108	12,948
UH-Hilo															
Lower Division	504	50	554	888	50	938	1,272	50	1,322	1,344	50	1,394	1,416	50	1,466
Upper Division	1,376	50	1,426	1,776	50	1,826	2,136	50	2,186	2,208	50	2,258	2,280	50	2,330
Graduate Level										3,912	50	3,962	4,032	50	4,082
UH-West O'ahu	914	10	924	1,392	10	1,402	1,752	10	1,762	1,824	10	1,834	1,896	10	1,906
UH Community Colleges															
Hawai'i	504	50	554	768	50	818	936	50	986	984	50	1,034	1,032	50	1,082
Honolulu	504	10	514	768	10	778	936	10	946	984	10	994	1,032	10	1,042
Kapi'olani	504	20	524	768	20	788	936	20	956	984	20	1,004	1,032	20	1,052
Kaua'i	504	10	514	768	10	778	936	10	946	984	10	994	1,032	10	1,042
Leeward	504	15	519	768	15	783	936	15	951	984	15	999	1,032	15	1,047
Maui	504	18	522	768	18	786	936	18	954	984	18	1,002	1,032	18	1,050
Windward	504	20	524	768	20	788	936	20	956	984	20	1,004	1,032	20	1,052
CC Average	504	20	524	768	20	788	936	20	956	984	20	1,004	1,032	20	1,052

1/ Beginning AY 1999-00, undergraduate nursing and dental hygiene students enrolled in clinical courses in the regular program and through distance learning also pay a $500 per semester ($1,000 per year) professional fee for no more than six semesters.

Notes: Non-resident fees do not include temporary registration fees ($65 at Manoa; $25 at all other campuses) assessed during AY 1995-96 and AY 1996-97 only. Rates may be subject to change. Totals may not tie due to rounding.

Sources: Executive Memorandum No. 99-1, April 1999; Office of the Vice-President for Student Affairs.

TABLE 2
ANNUAL TUITION AND REQUIRED FEES FOR FULL-TIME STUDENTS
UNIVERSITY OF HAWAI'I
ACADEMIC YEAR 1995-96 to 1999-00
NON-RESIDENT

Campus	AY 1995-96			AY 1996-97			AY 1997-98			AY 1998-99			AY 1999-00		
	Annual ($)			*Annual ($)*			*Annual ($)*			*Annual ($)*			*Annual ($)*		
	Tuition	*Fees*	*Total*	*Tuition*	*Fees*	*Total*	*Tuition*	*Fees*	*Total*	*Tuition*	*Fees*	*Total*	*Tuition*	*Fees*	*Total*
UH-Manoa															
Undergraduate 1/	4,728	97	4,825	7,752	118	7,870	9,312	118	9,430	9,408	118	9,526	9,504	118	9,622
Graduate	6,456	97	6,553	8,088	118	8,206	9,720	118	9,838	9,840	118	9,958	9,960	118	10,078
Graduate- Nursing													11,952	118	12,070
Law 2/	8,194	87	8,281	12,744	108	12,852	13,440	108	13,548	14,112	108	14,220	14,832	108	14,940
Medicine	21,030	87	21,117	23,136	108	23,244	24,288	108	24,396	24,528	108	24,636	25,776	108	25,884
UH-Hilo															
Lower Division	3,096	50	3,146	5,736	50	5,786	6,888	50	6,938	6,960	50	7,010	7,032	50	7,082
Upper Division	4,262	50	4,312	6,408	50	6,458	7,704	50	7,754	7,776	50	7,826	7,848	50	7,898
Graduate Level										9,840	50	9,890	9,960	50	10,010
UH-West O'ahu	3,096	10	3,106	5,736	10	5,746	6,888	10	6,898	6,960	10	6,970	7,032	10	7,042
UH Community Colleges															
Hawai'i	3,096	20	3,116	5,112	50	5,162	5,712	50	5,762	5,760	50	5,810	5,808	50	5,858
Honolulu	3,096	50	3,146	5,112	10	5,122	5,712	10	5,722	5,760	10	5,770	5,808	10	5,818
Kapi'olani	3,096	10	3,106	5,112	20	5,132	5,712	20	5,732	5,760	20	5,780	5,808	20	5,828
Kaua'i	3,096	20	3,116	5,112	10	5,122	5,712	10	5,722	5,760	10	5,770	5,808	10	5,818
Leeward	3,096	10	3,106	5,112	15	5,127	5,712	15	5,727	5,760	15	5,775	5,808	15	5,823
Maui	3,096	15	3,111	5,112	18	5,130	5,712	18	5,730	5,760	18	5,778	5,808	18	5,826
Windward	3,096	18	3,114	5,112	20	5,132	5,712	20	5,732	5,760	20	5,780	5,808	20	5,828
CC Average	3,096	20	3,116	5,112	20	5,132	5,712	20	5,732	5,760	20	5,780	5,808	20	5,828

1/ Beginning AY 1999-00, undergraduate nursing and dental hygiene students enrolled in clinical courses in the regular program and through distance learning also pay a $500 per semester ($1,000 per year) professional fee for no more than six semesters.
2/ Unlike resident law rates for 1997-98 and 1998-99, non-resident law rates do not depend on the year of entrance.
Note: Totals may not tie due to rounding.

Sources: Executive Memorandum No. 99-1, April 1999; Office of the Vice-President for Student Affairs.

TABLE 3
UNIVERSITY OF HAWAI'I
PERCENT CHANGE IN TUITION AND REQUIRED FEES FOR FULL-TIME STUDENTS, BY RESIDENCY
ACADEMIC YEAR 1995-96 TO ACADEMIC YEAR 1999-00

Campus	RESIDENT										NON-RESIDENT									
	AY 1995-96		*AY 1996-97*		*AY 1997-98*		*AY 1998-99*		*AY 1999-00*		*AY 1995-96*		*AY 1996-97*		*AY 1997-98*		*AY 1998-99*		*AY 1999-00*	
	$	*%C*	*$*	*%C*	*$*	*%C*	*$*	*%C*	*$*	*%C*	*$*	*%C*	*$*	*%C*	*$*	*%C*	*$*	*%C*	*$*	*%C*
UH-Manoa																				
Undergraduate	1,631	4.8	2,421	48.5	2,950	21.9	3,046	3.3	3,142	3.2	4,825	5.9	7,870	63.1	9,430	19.8	9,526	1.0	9,622	1.0
Graduate	2,187	4.8	3,261	49.1	3,910	19.9	4,030	3.1	4,150	3.0	6,553	5.9	8,206	25.2	9,838	19.9	9,958	1.2	10,078	1.2
Graduate-Nursing									6,142										12,070	
Law 1/	2,513	4.8	4,907	95.3					8,628		8,281	5.9	12,852	55.2	13,548	5.4	14,220	5.0	14,940	5.1
1st Year (entering class)					7,116	45.0	8,124	14.2												
2nd Year					5,388	9.8	7,812	45.0												
3rd Year					5,388	9.8	5,916	9.8												
Medicine	6,083	4.9	9,107	49.7	10,692	17.4	10,932	2.2	12,948	18.4	21,117	6.0	23,244	10.1	24,396	5.0	24,636	1.0	25,884	5.1
UH-Hilo																				
Lower Division	554	4.5	938	69.3	1,322	40.9	1,394	5.4	1,466	5.2	3,146	5.9	5,786	83.9	6,938	19.9	7,010	1.0	7,082	1.0
Upper Division	1,426	4.9	1,826	28.1	2,186	19.7	2,258	3.3	2,330	3.2	4,312	5.9	6,458	49.8	7,754	20.1	7,826	0.9	7,898	0.9
Graduate							3,962	n/a	4,082	3.0							9,890	n/a	10,010	1.2
UH-West O'ahu	924	5.0	1,402	51.7	1,762	25.7	1,834	4.1	1,906	3.9	3,106	6.0	5,746	85.0	6,898	20.0	6,970	1.0	7,042	1.0
UH Community Colleges																				
Hawai'i	554	4.5	818	47.7	986	20.5	1,034	4.9	1,082	4.6	3,116	4.9	5,162	64.1	5,762	11.6	5,810	0.8	5,858	0.8
Honolulu	514	4.9	778	51.4	946	21.6	994	5.1	1,042	4.8	3,146	7.4	5,122	64.9	5,722	11.7	5,770	0.8	5,818	0.8
Kapi'olani	524	4.8	788	50.4	956	21.3	1,004	5.0	1,052	4.8	3,106	5.6	5,132	64.7	5,732	11.7	5,780	0.8	5,828	0.8
Kaua'i	514	4.9	778	51.4	946	21.6	994	5.1	1,042	4.8	3,116	6.3	5,122	64.9	5,722	11.7	5,770	0.8	5,818	0.8
Leeward	519	4.8	783	50.9	951	21.5	999	5.0	1,047	4.8	3,106	5.8	5,127	64.8	5,727	11.7	5,775	0.8	5,823	0.8
Maui	522	4.8	786	50.6	954	21.4	1,002	5.0	1,050	4.8	3,111	5.9	5,130	64.7	5,730	11.7	5,778	0.8	5,826	0.8
Windward	524	4.8	788	50.4	956	21.3	1,004	5.0	1,052	4.8	3,114	5.9	5,132	64.7	5,732	11.7	5,780	0.8	5,828	0.8
CC Average	524	4.8	788	50.4	956	21.3	1,004	5.0	1,052	4.8	3,116	6.0	5,132	64.7	5,732	11.7	5,780	0.8	5,828	0.8

Note: Academic Year 1999-00 rates are subject to change. Totals may not tie due to rounding.

1/ For Academic years 1997-98 and 1998-99, resident law rates depend on the year of entrance.

Sources: Executive Memorandum No. 99-1, Office of the Vice-President for Student Affairs.

TABLE 4
UNIVERSITY OF HAWAI'I
PART-TIME TUITION SCHEDULE, PER-CREDIT-HOUR
ACADEMIC YEAR 1995-96 TO ACADEMIC YEAR 1999-00

Campus	AY 1995-96 Summer 1996				AY 1996-97 Summer 1997				AY 1997-98 Summer 1998				AY 1998-99 Summer 1999				AY 1999-00 Summer 2000			
	Resident		Non-Res		Resident		Non-Res		Resident		Non-Res		Resident		Non-Res		Resident		Non-Res	
	$	%C	$	%C	$	%C	$	%C	$	%C	$	%C	$	%C	$	%C	$	%C	$	%C
UH-Manoa																				
Undergraduate 1/	64	4.9	197	5.9	96	50.0	323	64.0	118	22.9	388	20.1	122	3.4	392	1.0	126	3.3	396	1.0
Graduate	88	6.0	269	5.9	131	48.9	337	25.3	158	20.6	405	20.2	163	3.2	410	1.2	168	3.1	415	1.2
Graduate- Nursing 2/																	251		498	
Law 2/	102	5.2	342	5.9	200	96.1	531	55.3			560	5.5			588	5.0	355		618	5.1
1st Year (entering class)									292	46.0			334	14.4						
2nd Year									220	10.0			321	45.9						
3rd Year									220	10.0			242	10.0						
Medicine	250	5.0	877	6.0	375	50.0	964	9.9	441	17.6	1,012	5.0	451	2.3	1,022	1.0	535	18.6	1,074	5.1
UHM Outreach College																				
Continuing Education																				
Undergraduate	64	3.2	197	5.9	96	50.0	323	64.0	118	22.9	388	20.1	122	3.4	392	1.0	126	3.3	396	1.0
Graduate	88	17.3	269	5.5	131	48.9	337	25.3	158	20.6	405	20.2	163	3.2	410	1.2	168	3.1	415	1.2
Summer Session																				
Undergraduate	75	0.0	130	0.0	96	28.0	130	0.0	118	22.9	130	0.0	122	3.4	130	0.0	126	3.3	130	0.0
Graduate	95	0.0	150	0.0	131	37.9	150	0.0	158	20.6	158	5.3	163	3.2	163	3.2	168	3.1	168	3.1
Graduate-Nursing 2/																	251		251	
Law					200	n/a	200	n/a	210	5.0	210	5.0	242	15.2	242	15.2	355	46.7	355	46.7
UH-Hilo																				
Lower Division	21	5.0	129	5.7	37	76.2	239	85.3	53	43.2	287	20.1	56	5.7	290	1.0	59	5.4	293	1.0
Upper Division	58	5.5	178	6.0	74	27.6	267	50.0	89	20.3	321	20.2	92	3.4	324	0.9	95	3.3	327	0.9
Graduate 4/													163		410		168	3.1	415	1.2
Continuing Education																				
Undergraduate	58	5.5	178	4.7	74	27.6	267	50.0	89	20.3	321	20.2	92	3	324	1	95	3.3	327	0.9
Graduate									158	n/a	405	n/a	163	3	410	1	168	3.1	415	1.2
Summer Session	75	0.0	130	0.0	96	28.0	130	0.0	118	22.9	130	0.0	122	3	130	0	126	3.3	130	0.0
UH-West O'ahu	39	5.4	129	5.7	58	48.7	239	85.3	73	25.9	287	20.1	76	4.1	290	1.0	79	3.9	293	1.0
Summer Session	75	0.0	130	0.0	96	28.0	130	0.0	118	22.9	130	0.0	122	3.4	130	0.0	126	3.3	130	0.0
UH Community Colleges	21	5.0	129	5.7	32	52.4	213	65.1	39	21.9	238	11.7	41	5.1	240	0.8	43	4.9	242	0.8
Summer Session	75	0.0	130	0.0	79	5.3	130	0.0	83	5.1	130	0.0	87	4.8	130	0.0	93	6.9	130	0.0
Apprentice/Journey Worker																				
per-clock-hour	0.05	0.0			0.30	500.0			0.30	0.0			0.30	0.0			0.30	0.0		

1/ Beginning AY 1999-00, undergraduate nursing and dental hygiene students enrolled in clinical courses in the regular program and through distance learning also pay a $500 per semester ($1,000 per year) professional fee for no more than six semesters.
2/ Added in AY 1999-00.
3/ For Academic years 1997-98 and 1998-99, resident law rates depend on the year of entrance.
4/ Added in AY 1998-99.

TABLE 5
ANNUAL STUDENT HOUSING RATES
UNIVERSITY OF HAWAI'I
ACADEMIC YEAR 1995-96 TO ACADEMIC YEAR 1999-00

CAMPUS AND UNIT TYPE	*AY 1995-96*		*AY 1996-97*		*AY 1997-98*		*AY 1998-99*		*AY 1999-00*	
	$	*%C*	*$*	*%C*	*$*	*%C*	*$*	*%C*	*$*	*%C*
UH-MANOA										
Lowrise Dormitory										
Single Occupancy 1/	2,255	0.1	2,695	19.5	2,695	0.0	2,684	-0.4	2,792	4.0
Double Occupancy	1,808	0.0	1,796	-0.6	1,796	0.0	1,788	-0.4	1,859	4.0
Highrise Dormitory 1/										
Single Occupancy	2,665	0.0	3,346	25.6	3,346	0.0	3,332	-0.4	3,466	4.0
Double Occupancy	2,134	0.0	2,231	4.5	2,230	0.0	2,221	-0.4	2,310	4.0
Single Occupancy w/ bath									3,849	
Highrise Dormitory (graduate, upper div only)										
Single Occupancy w/ bath									4,230	
Double Occupancy w/ bath									2,820	
Two-bedroom Apartment										
Single Occupancy/room	3,177	0.0	3,386	6.6	3,385	0.0	4,409	30.2	4,585	4.0
Quadruple Occupancy	2,624	0.0	2,605	-0.7	2,604	0.0	2,594	-0.4	2,697	4.0
One-bedroom Apartment										
Single Occupancy	3,177	0.0	3,386	6.6	3,385	0.0	5,733	69.4	5,963	4.0
Double Occupancy	2,624	0.0	2,605	-0.7	2,604	0.0	3,372	29.5	3,507	4.0
UH-HILO										
Dormitory										
Single Occupancy	1,694	0.0	2,074	22.4	2,074	0.0	2,074	0.0	2,074	0.0
Double Occupancy	1,354	0.0	1,382	2.1	1,382	0.0	1,382	0.0	1,382	0.0
Apartment (per person)										
1-bedroom	2,520	0.0	2,648	5.1	2,648	0.0	2,648	0.0	2,648	0.0
2-bedroom	1,946	0.0	2,044	5.0	2,044	0.0	2,044	0.0	2,044	0.0
Suite	1,712	0.0	1,748	2.1	1,748	0.0	1,748	0.0	1,748	0.0
MAUI COMMUNITY COLLEGE										
Apartment (2-bedroom)										
Two Person	1,994	0.0	1,994	0.0	1,994	0.0	1,994	0.0	1,994	0.0
Three Person	1,714	0.0	1,714	0.0	1,714	0.0	1,714	0.0	NA	NA

Note: Housing costs are subject to change without notice.

1/ Prices may be $100 more per semester, or $200 more per year depending on the dormitory selected.

Sources: UH-Manoa Student Housing, UH-Hilo Student Housing, Maui CC Student Services.

TABLE 6
NUMBER OF BEDS AVAILABLE, BY UNIT AND GENDER
UNIVERSITY OF HAWAI'I
Academic Years 1998-99 to 1999-00

CAMPUS AND UNIT TYPE	*AY 1998-99*			*AY 1999-00*		
	Total	*Male*	*Female*	*Total*	*Male*	*Female*
Total	3,738	1,780	1,958	3,693	1,683	2,010
Dormitory	2,072	983	1,089	2,033	881	1,152
Apartment	1,428	672	756	1,424	702	722
Suite	238	125	113	236	100	136
UH-Manoa	3,059	1,449	1,610	3,029	1,370	1,659
Dormitory	1,886	892	994	1,847	790	1,057
Apartment	1,173	557	616	1,182	580	602
UH-Hilo 1/.....	624	310	314	620	293	327
Dormitory	186	91	95	186	91	95
Apartment	200	94	106	198	102	96
Suite	238	125	113	236	100	136
Maui CC Apartment 2/.....	55	21	34	44	20	24

1/ Number of beds available by gender may vary.
2/ Priority given to students from Maui county. Apartments are assigned in priority order, so the number of beds available by gender may vary.

Sources: UH-Manoa Student Housing, UH-Hilo Student Housing, Maui CC Student Services.

TABLE 7
SUMMARY OF DIRECT AND INDIRECT PRICES FOR FULL-TIME STUDENTS 1/
UNIVERSITY OF HAWAIʻI
ACADEMIC YEAR 1999-00

Campus	RESIDENT ($)			NON-RESIDENT ($)		
	At Home	*Off Campus*	*Dorm (Avg)*	*At Home*	*Off Campus*	*Dorm (Avg)*
UH-Manoa						
Undergraduate	7,760	12,893	10,732	14,240	19,373	17,212
Graduate	8,768	13,901	11,740	14,696	19,829	17,668
Graduate-Nursing	10,760	15,893	13,732	16,688	21,821	19,660
Law	13,246	18,379	16,218	19,558	24,691	22,530
Medicine	18,572	23,705	21,544	31,508	36,641	34,480
UH-Hilo						
Lower Division	6,084	11,217	9,056	11,700	16,833	14,672
Upper Division	6,948	12,081	9,920	12,516	17,649	15,488
Graduate	8,700	13,833	11,672	14,628	19,761	17,600
UH-West Oʻahu 2/	6,524	11,657	N/A	11,660	16,793	N/A
UH Community Colleges 3/	5,469	10,602	8,441	10,245	15,378	13,217

1/ These are calculated estimates which can vary greatly for individual students.
2/ On-campus housing is unavailable at UH-West Oʻahu.
3/ On-campus housing is available only at Maui Community College.

TABLE 8
AVERAGE DIRECT AND INDIRECT EDUCATIONAL PRICES FOR RESIDENT FULL-TIME STUDENTS 1/
UNIVERSITY OF HAWAI'I
ACADEMIC YEAR 1995-96 TO ACADEMIC YEAR 1999-00

Campus	*1995-96*	*1996-97*	*1997-98*	*1998-99*	*1999-00*	*5-year % Change*
UH-Manoa Undergraduate						
At Home	6,022	6,894	7,501	7,664	7,760	28.9%
Off Campus	10,825	11,934	12,679	12,797	12,893	19.1%
Dorm (Avg)	8,588	9,266	10,254	10,636	10,732	25.0%
UH-Manoa Graduate						
At Home	6,578	7,734	8,461	8,648	8,768	33.3%
Off Campus	11,381	12,774	13,639	13,781	13,901	22.1%
Dorm (Avg)	9,144	10,106	11,214	11,620	11,740	28.4%
UH-Manoa Graduate-Nursing						
At Home					10,760	
Off Campus					15,893	
Dorm (Avg)					13,732	
UH-Manoa Law 2/						
At Home	6,918	9,380	11,667	12,742	13,246	91.5%
Off Campus	11,721	14,420	16,845	17,875	18,379	56.8%
Dorm (Avg)	9,484	11,752	14,420	15,714	16,218	71.0%
UH-Manoa Medicine						
At Home	11,057	13,957	15,917	16,556	18,572	68.0%
Off Campus	15,860	18,997	21,095	21,689	23,705	49.5%
Dorm (Avg)	13,623	16,329	18,670	19,528	21,544	58.1%
UH-Hilo Lower Division						
At Home	4,945	5,411	5,873	6,012	6,084	23.0%
Off Campus	9,748	10,451	11,051	11,145	11,217	15.1%
Dorm (Avg)	7,511	7,783	8,626	8,984	9,056	20.6%
UH-Hilo Upper Division						
At Home	5,817	6,299	6,737	6,876	6,948	19.4%
Off Campus	10,620	11,339	11,915	12,009	12,081	13.8%
Dorm (Avg)	8,383	8,671	9,490	9,848	9,920	18.3%
UH-Hilo Graduate						
At Home				8,580	8,700	
Off Campus				13,713	13,833	
Dorm (Avg)				11,552	11,672	
UH-West O'ahu 3/						
At Home	5,315	5,875	6,313	6,452	6,524	22.7%
Off Campus	10,118	10,915	11,491	11,585	11,657	15.2%
UH Community Colleges 4/						
At Home	4,754	5,261	5,321	5,421	5,469	15.0%
Off Campus	9,557	10,301	10,499	10,554	10,602	10.9%
Dorm (Avg)	7,320	7,633	8,074	8,393	8,441	15.3%

1/ These are calculated estimates which can vary greatly for individual students.
2/ AY 1997-98 resident law rates depend on the year of entrance. First year (entering class) rates are shown.
3/ On-campus housing is unavailable at UH-West O'ahu.
4/ On-campus housing is available only at Maui Community College.

TABLE 9
DIRECT AND INDIRECT PRICES FOR FULL-TIME STUDENTS 1/
UNIVERSITY OF HAWAI'I
ACADEMIC YEAR 1999-00

CAMPUS AND LEVEL	RESIDENT ($)			NON-RESIDENT ($)		
	At Home	*Off Campus*	*Dorm (Avg)*	*At Home*	*Off Campus*	*Dorm (Avg)*
UH-MANOA						
Undergraduate	7,760	12,893	10,732	14,240	19,373	17,212
Direct	4,067	4,067	4,067	10,547	10,547	10,547
Tuition	3,024	3,024	3,024	9,504	9,504	9,504
Average Fees	118	118	118	118	118	118
Books & Supplies	925	925	925	925	925	925
Indirect	3,693	8,826	6,665	3,693	8,826	6,665
Meals / Housing	2,515	7,458	5,297	2,515	7,458	5,297
Personal Expenses	953	1,143	1,143	953	1,143	1,143
Transportation	225	225	225	225	225	225
Graduate	8,768	13,901	11,740	14,696	19,829	17,668
Direct	5,075	5,075	5,075	11,003	11,003	11,003
Tuition	4,032	4,032	4,032	9,960	9,960	9,960
Average Fees	118	118	118	118	118	118
Books & Supplies	925	925	925	925	925	925
Indirect	3,693	8,826	6,665	3,693	8,826	6,665
Meals / Housing	2,515	7,458	5,297	2,515	7,458	5,297
Personal Expenses	953	1,143	1,143	953	1,143	1,143
Transportation	225	225	225	225	225	225
Graduate-Nursing	10,760	15,893	13,732	16,688	21,821	19,660
Direct	7,067	7,067	7,067	12,995	12,995	12,995
Tuition	6,024	6,024	6,024	11,952	11,952	11,952
Average Fees	118	118	118	118	118	118
Books & Supplies	925	925	925	925	925	925
Indirect	3,693	8,826	6,665	3,693	8,826	6,665
Meals / Housing	2,515	7,458	5,297	2,515	7,458	5,297
Personal Expenses	953	1,143	1,143	953	1,143	1,143
Transportation	225	225	225	225	225	225
School of Law (JD)	13,246	18,379	16,218	19,558	24,691	22,530
Direct	9,553	9,553	9,553	15,865	15,865	15,865
Tuition	8,520	8,520	8,520	14,832	14,832	14,832
Average Fees	108	108	108	108	108	108
Books & Supplies	925	925	925	925	925	925
Indirect	3,693	8,826	6,665	3,693	8,826	6,665
Meals / Housing	2,515	7,458	5,297	2,515	7,458	5,297
Personal Expenses	953	1,143	1,143	953	1,143	1,143
Transportation	225	225	225	225	225	225
School of Medicine (MD)	18,572	23,705	21,544	31,508	36,641	34,480
Direct	14,879	14,879	14,879	27,815	27,815	27,815
Tuition	12,840	12,840	12,840	25,776	25,776	25,776
Average Fees	108	108	108	108	108	108
Books & Supplies	1,931	1,931	1,931	1,931	1,931	1,931

TABLE 9 (cont.)

CAMPUS AND LEVEL	RESIDENT ($)			NON-RESIDENT ($)		
	At Home	*Off Campus*	*Dorm (Avg)*	*At Home*	*Off Campus*	*Dorm (Avg)*
Indirect	3,693	8,826	6,665	3,693	8,826	6,665
Meals / Housing	2,515	7,458	5,297	2,515	7,458	5,297
Personal Expenses	953	1,143	1,143	953	1,143	1,143
Transportation	225	225	225	225	225	225
UH-HILO						
Lower Division	6,084	11,217	9,056	11,700	16,833	14,672
Direct	2,391	2,391	2,391	8,007	8,007	8,007
Tuition	1,416	1,416	1,416	7,032	7,032	7,032
Average Fees	50	50	50	50	50	50
Books & Supplies	925	925	925	925	925	925
Indirect	3,693	8,826	6,665	3,693	8,826	6,665
Meals / Housing	2,515	7,458	5,297	2,515	7,458	5,297
Personal Expenses	953	1,143	1,143	953	1,143	1,143
Transportation	225	225	225	225	225	225
Upper Division	6,948	12,081	9,920	12,516	17,649	15,488
Direct	3,255	3,255	3,255	8,823	8,823	8,823
Tuition	2,280	2,280	2,280	7,848	7,848	7,848
Average Fees	50	50	50	50	50	50
Books & Supplies	925	925	925	925	925	925
Indirect	3,693	8,826	6,665	3,693	8,826	6,665
Meals / Housing	2,515	7,458	5,297	2,515	7,458	5,297
Personal Expenses	953	1,143	1,143	953	1,143	1,143
Transportation	225	225	225	225	225	225
Graduate	8,700	13,833	11,672	14,628	19,761	17,600
Direct	5,007	5,007	5,007	10,935	10,935	10,935
Tuition	4,032	4,032	4,032	9,960	9,960	9,960
Average Fees	50	50	50	50	50	50
Books & Supplies	925	925	925	925	925	925
Indirect	3,693	8,826	6,665	3,693	8,826	6,665
Meals / Housing	2,515	7,458	5,297	2,515	7,458	5,297
Personal Expenses	953	1,143	1,143	953	1,143	1,143
Transportation	225	225	225	225	225	225
UH-WEST O'AHU	6,524	11,657		11,660	16,793	
Direct	2,831	2,831		7,967	7,967	
Tuition	1,896	1,896		7,032	7,032	
Average Fees	10	10		10	10	
Books & Supplies	925	925		925	925	
Indirect	3,693	8,826		3,693	8,826	
Meals / Housing	2,515	7,458		2,515	7,458	
Personal Expenses	953	1,143		953	1,143	
Transportation	225	225		225	225	

TABLE 9 (cont.)

CAMPUS AND LEVEL	RESIDENT ($)			NON-RESIDENT ($)		
	At Home	*Off Campus*	*Dorm (Avg)*	*At Home*	*Off Campus*	*Dorm (Avg)*
UH COMMUNITY COLLEGES	5,469	10,602	8,441	10,245	15,378	13,217
Direct	1,776	1,776	1,776	6,552	6,552	6,552
Tuition	1,032	1,032	1,032	5,808	5,808	5,808
Average Fees	20	20	20	20	20	20
Books & Supplies	724	724	724	724	724	724
Indirect	3,693	8,826	6,665	3,693	8,826	6,665
Meals / Housing	2,515	7,458	5,297	2,515	7,458	5,297
Personal Expenses	953	1,143	1,143	953	1,143	1,143
Transportation	225	225	225	225	225	225

1/ These are calculated estimates which can vary greatly for individual students.

Sources: Executive Memorandum No. 99-1, "Your Guide to Financial Aid at the University of Hawai`i, 1999-2000".