PRICE OF ATTENDANCE

UNIVERSITY OF HAWAI‘I

ACADEMIC YEAR 1998-99

Institutional Research Office

University of Hawai‘i

January 1999

File Reference: Management and Planning Support Folder, Finance

Reports now available online at: http://www.hawaii.edu/iro/

University of Hawai‘i - Full-Time Tuition and Fees

Figure 1
Mānoa Resident

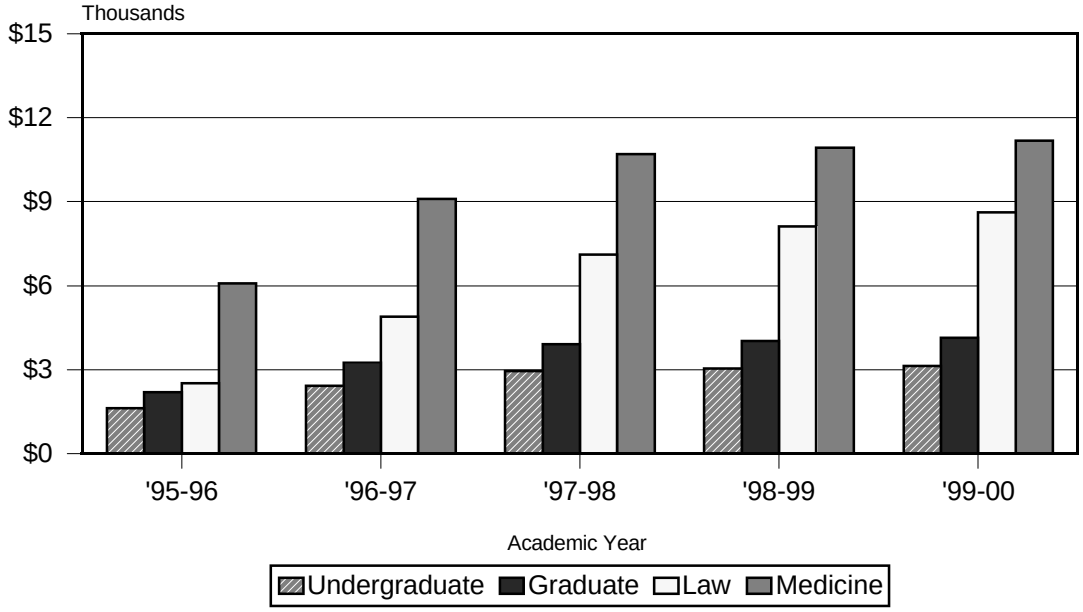

Figure 2
Mānoa Non-Resident

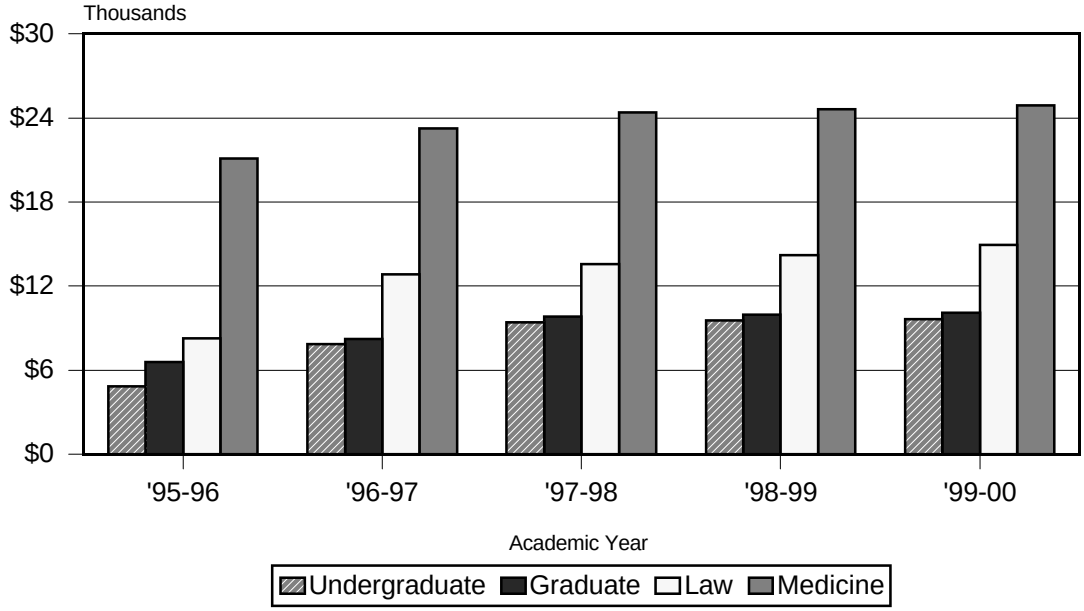

Notes: For AYs '97-98 and '98-99, resident law rates depend on the year of entrance. Figure 1 law rates are for first year (entering class) students. AY '99-00 rates are subject to change.

December 1998

University of Hawai‘i - Full-Time Tuition and Fees

Figure 3
Hilo Resident

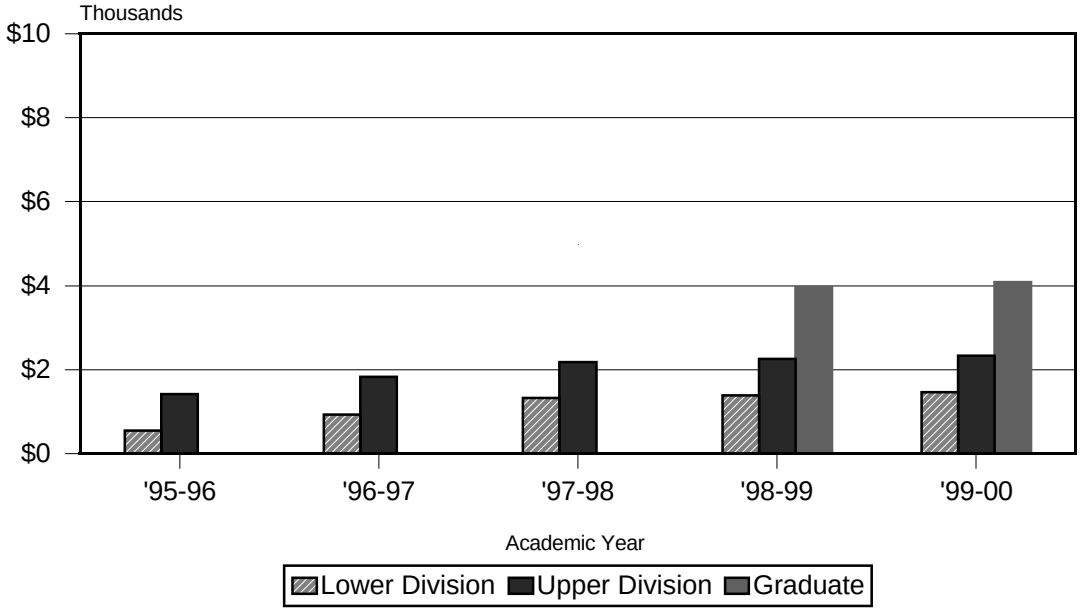

Figure 4
Hilo Non-Resident

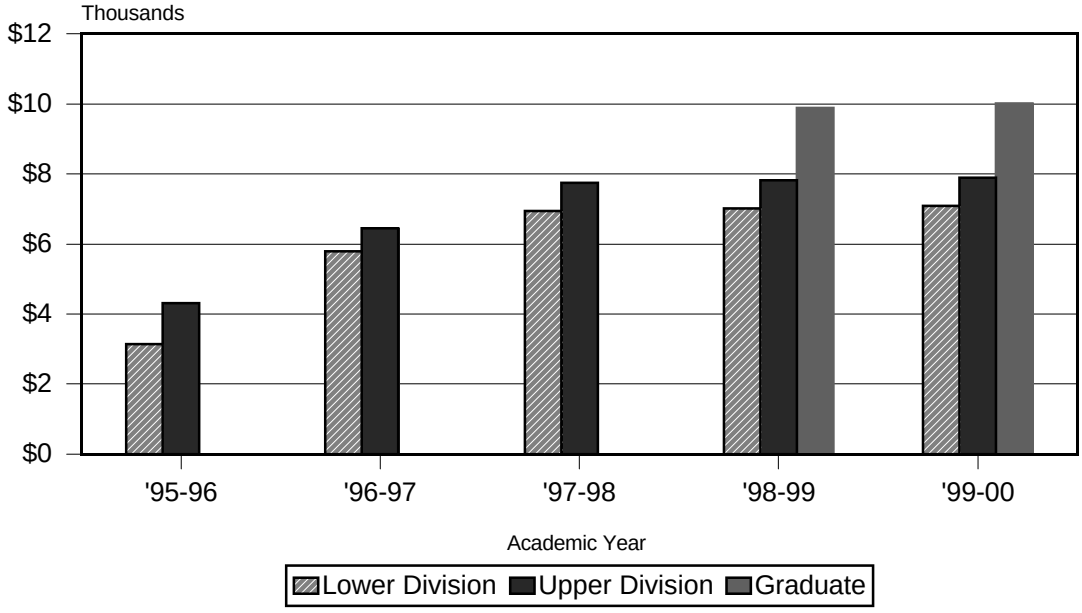

Note: AY '99-00 rates are subject to change.

December 1998

University of Hawai‘i - Full-Time Tuition and Fees

Figure 5
West O‘ahu / Community Colleges Resident

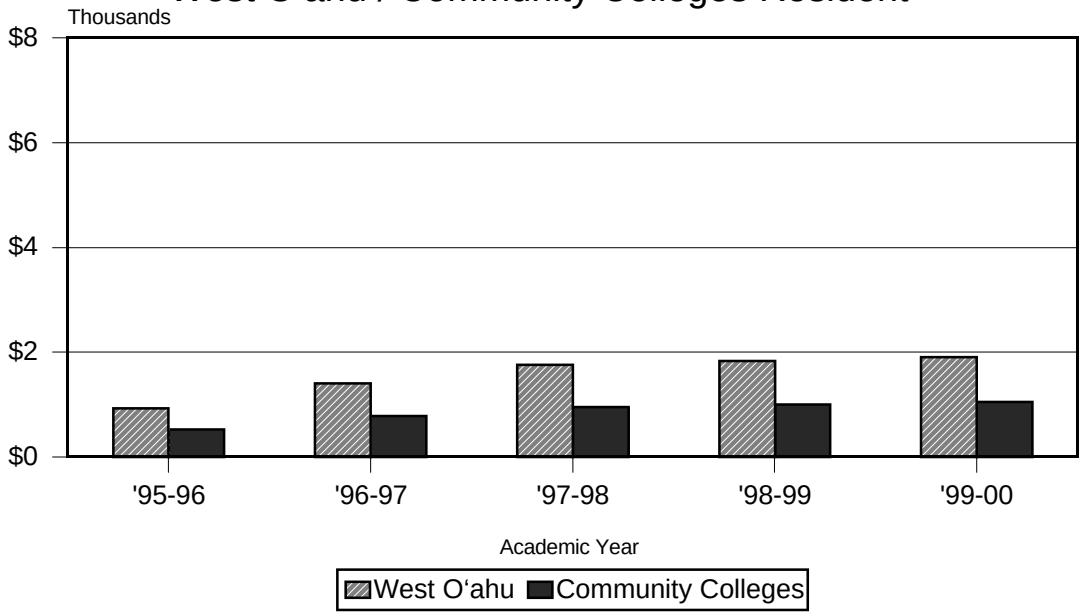

Figure 6
West O‘ahu / Community Colleges Non-Resident

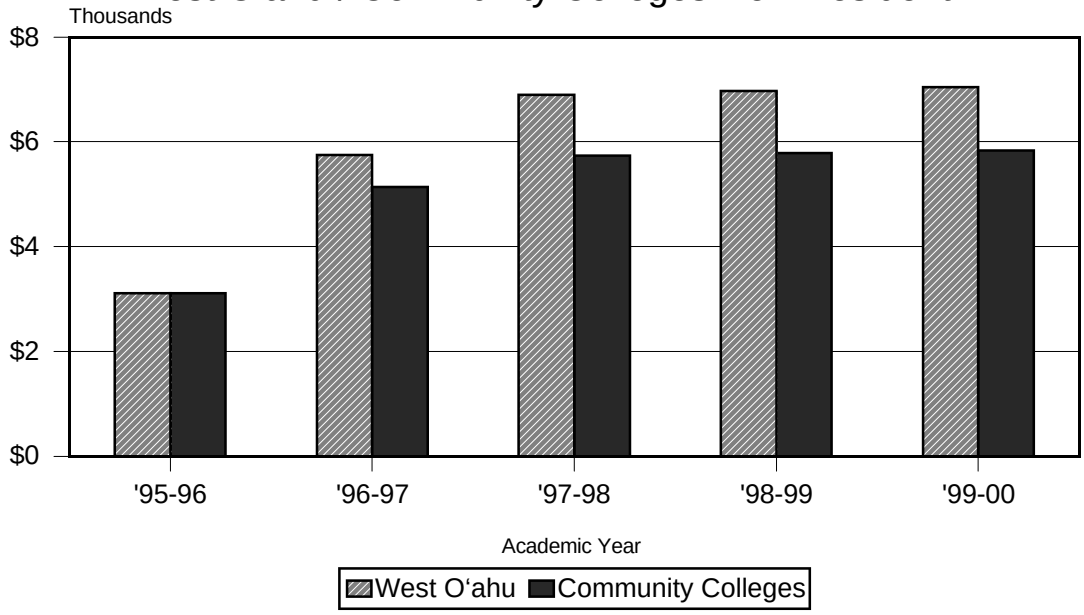

Note: AY '99-00 rates are subject to change.

December 1998

Figure 7
Mānoa - Undergraduate

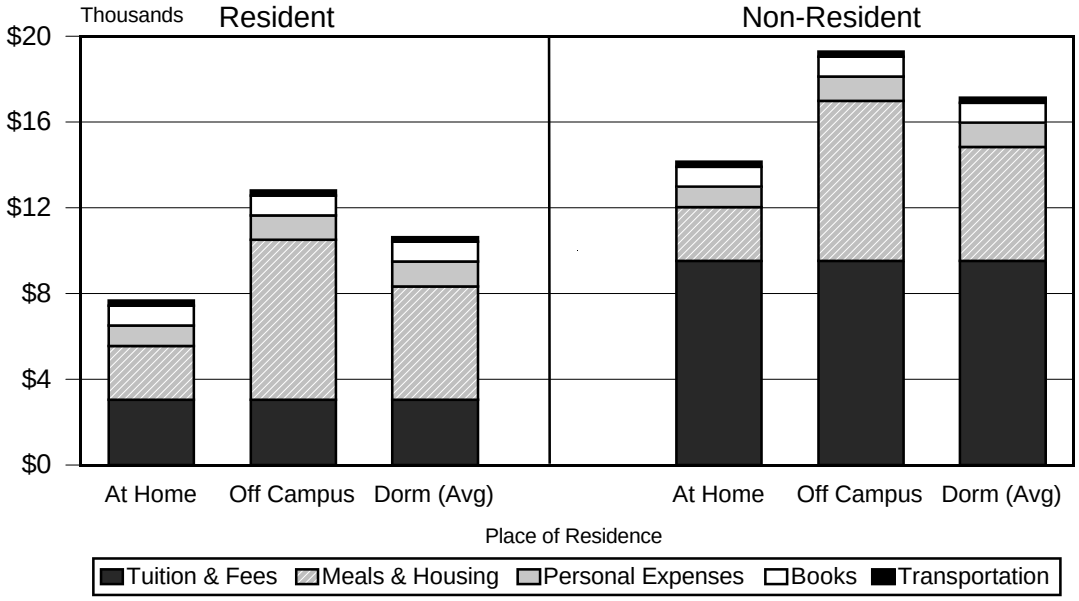

Figure 8
Mānoa - Graduate

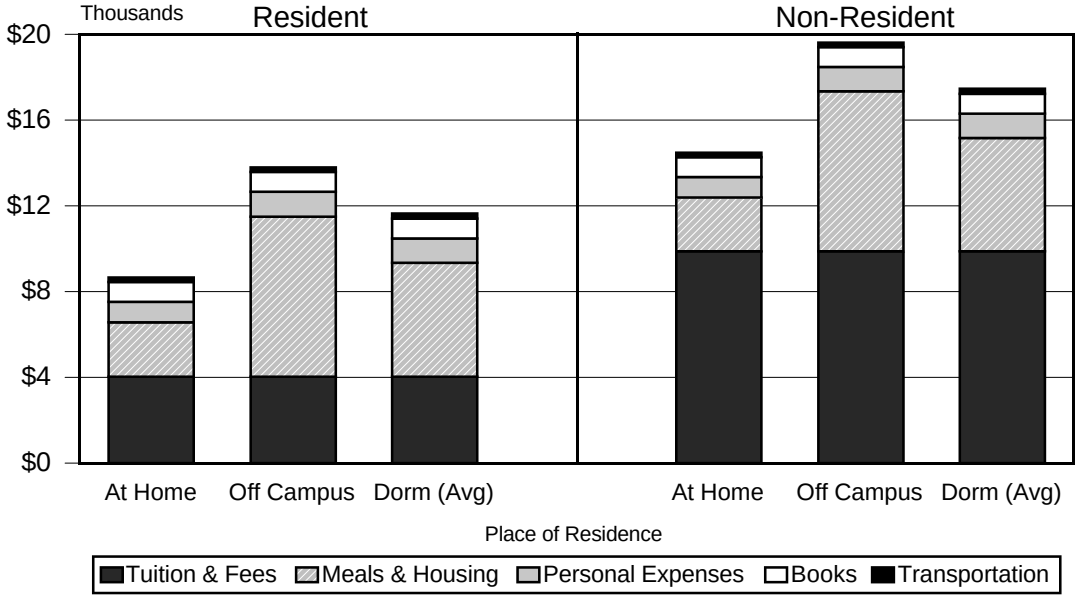

Note: These are calculated estimates which can vary greatly for individual students.

Figure 9
Mānoa - School of Law

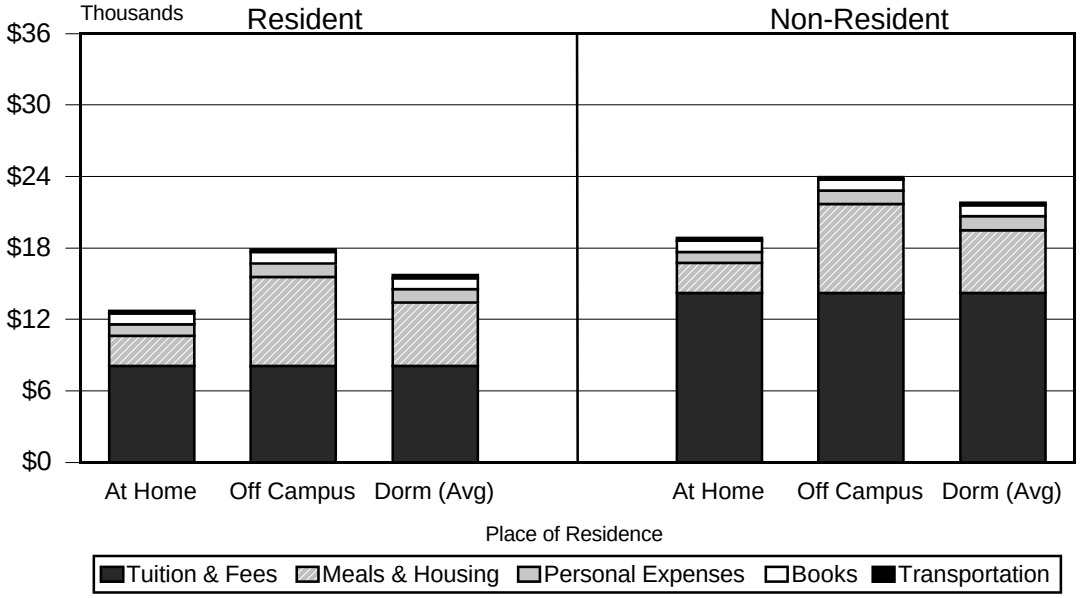

Figure 10
Mānoa - School of Medicine

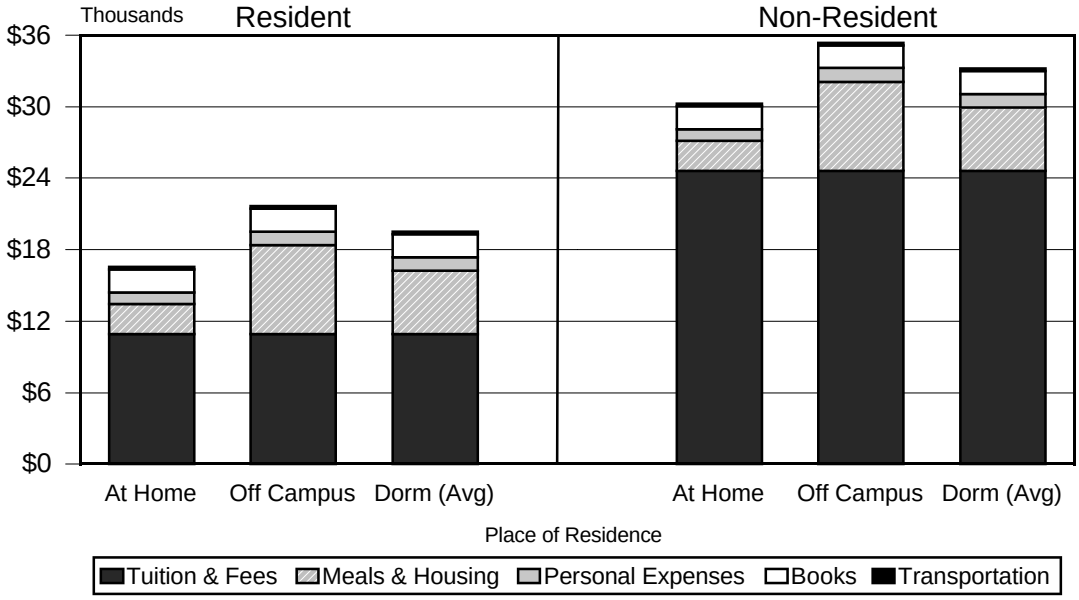

Notes: These are calculated estimates which can vary greatly for individual students. AY '97-98 resident law rates depend on the year of entrance. Figure 9 law rates are for first year (entering class) students.

Figure 11
Hilo - Lower Division

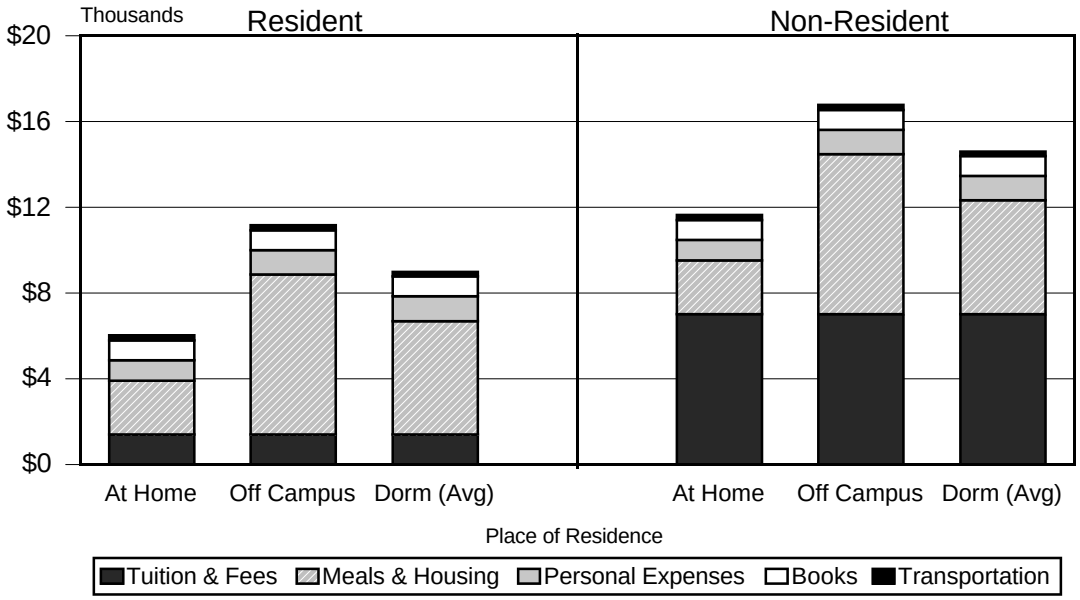

Figure 12
Hilo - Upper Division

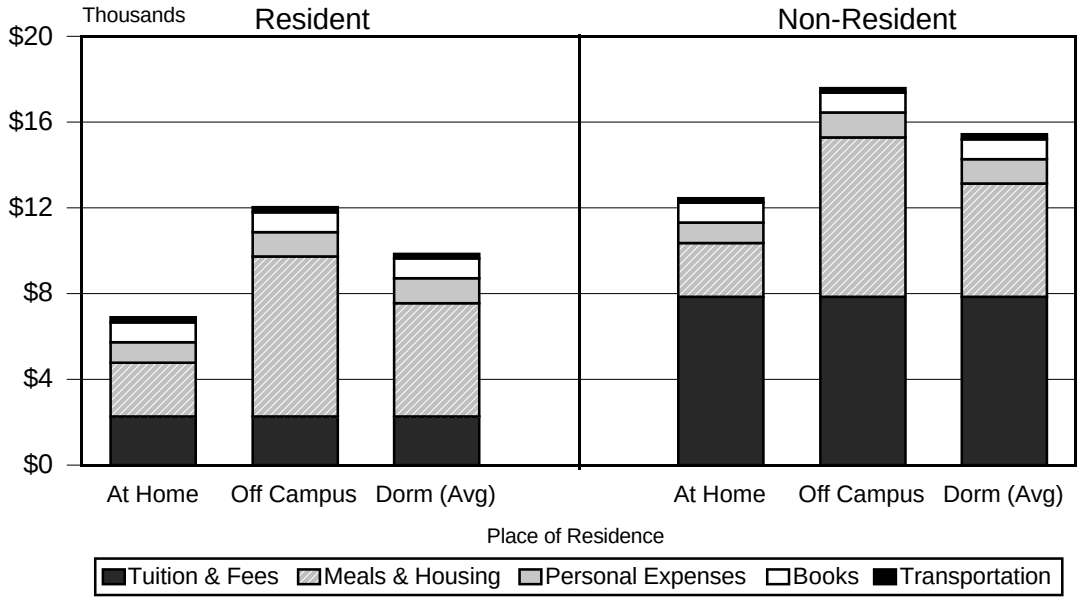

Note: These are calculated estimates which can vary greatly for individual students.

Figure 13
Hilo - Graduate

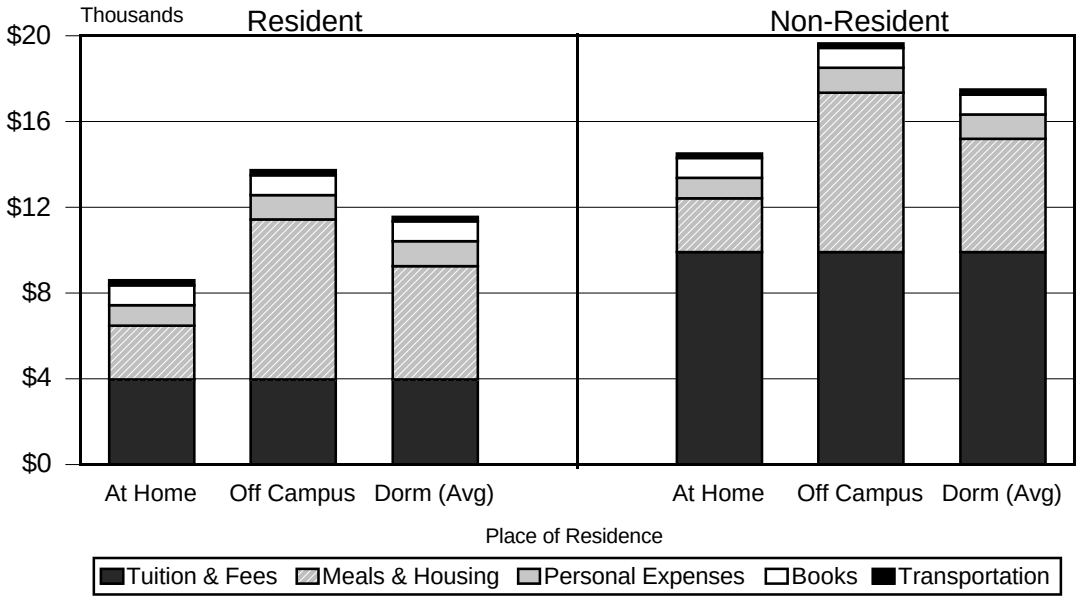

Figure 14
West O‘ahu

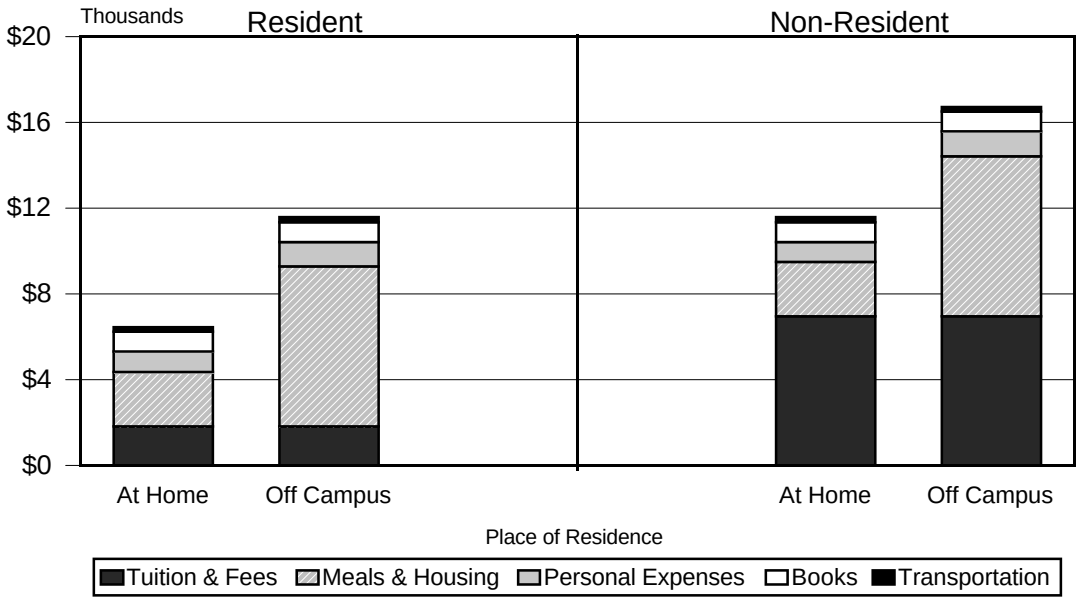

Notes: These are calculated estimates which can vary greatly for individual students.
On-campus housing is unavailable at West O‘ahu.

Figure 15
Community Colleges

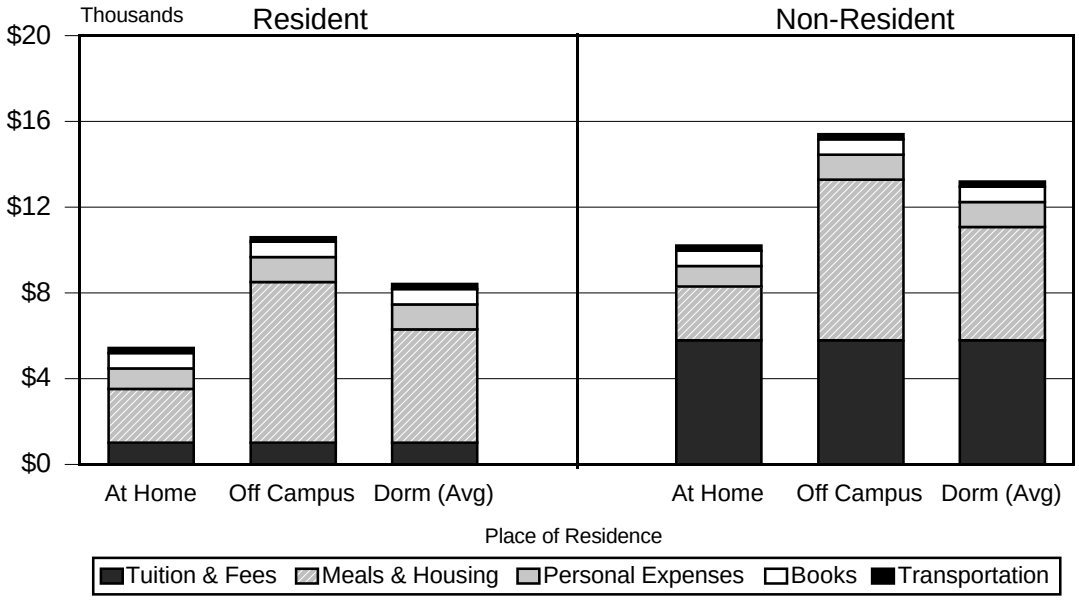

Notes: These are calculated estimates which can vary greatly for individual students.
On-campus housing is unavailable at West O‘ahu.

TABLE 1
UNIVERSITY OF HAWAIʻI
TUITION AND REQUIRED FEES FOR FULL-TIME STUDENTS, BY RESIDENCY
ACADEMIC YEAR 1998-99

Campus	AY 1998-99 RESIDENT						AY 1998-99 NON-RESIDENT					
	Semester ($)			*Annual ($)*			*Semester ($)*			*Annual ($)*		
	Tuition	*Fees*	*Total*	*Tuition*	*Fees*	*Total*	*Tuition*	*Fees*	*Total*	*Tuition*	*Fees*	*Total*
UH-Manoa												
Undergraduate	1,464	59	1,523	2,928	118	3,046	4,704	59	4,763	9,408	118	9,526
Graduate	1,956	59	2,015	3,912	118	4,030	4,920	59	4,979	9,840	118	9,958
Law												
Entering Class of 1996	2,904	54	2,958	5,808	108	5,916	7,056	54	7,110	14,112	108	14,220
Entering Class of 1997	3,852	54	3,906	7,704	108	7,812	7,056	54	7,110	14,112	108	14,220
Entering Class of 1998	4,008	54	4,062	8,016	108	8,124	7,056	54	7,110	14,112	108	14,220
Medicine	5,412	54	5,466	10,824	108	10,932	12,264	54	12,318	24,528	108	24,636
UH-Hilo												
Lower Division	672	25	697	1,344	50	1,394	3,480	25	3,505	6,960	50	7,010
Upper Division	1,104	25	1,129	2,208	50	2,258	3,888	25	3,913	7,776	50	7,826
Graduate	1,956	25	1,981	3,912	50	3,962	4,920	25	4,945	9,840	50	9,890
UH-West Oʻahu	912	5	917	1,824	10	1,834	3,480	5	3,485	6,960	10	6,970
UH Community Colleges												
Hawaiʻi	492	25	517	984	50	1,034	2,880	25	2,905	5,760	50	5,810
Honolulu	492	5	497	984	10	994	2,880	5	2,885	5,760	10	5,770
Kapiʻolani	492	10	502	984	20	1,004	2,880	10	2,890	5,760	20	5,780
Kauaʻi	492	5	497	984	10	994	2,880	5	2,885	5,760	10	5,770
Leeward	492	8	500	984	15	999	2,880	8	2,888	5,760	15	5,775
Maui	492	9	501	984	18	1,002	2,880	9	2,889	5,760	18	5,778
Windward	492	10	502	984	20	1,004	2,880	10	2,890	5,760	20	5,780
CC Average	492	10	502	984	20	1,004	2,880	10	2,890	5,760	20	5,780

Note: Rates are subject to change. Totals may not tie due to rounding.
Source: Executive Memorandum No. 98-4: Jun 17, 1998.

December 1998

TABLE 2
UNIVERSITY OF HAWAIʻI
TUITION AND REQUIRED FEES FOR FULL-TIME STUDENTS, BY RESIDENCY
ACADEMIC YEAR 1999-2000

Campus	AY 1999-00 RESIDENT						AY 1999-00 NON-RESIDENT					
	Semester ($)			*Annual ($)*			*Semester ($)*			*Annual ($)*		
	Tuition	*Fees*	*Total*	*Tuition*	*Fees*	*Total*	*Tuition*	*Fees*	*Total*	*Tuition*	*Fees*	*Total*
UH-Manoa												
Undergraduate	1,512	59	1,571	3,024	118	3,142	4,752	59	4,811	9,504	118	9,622
Graduate	2,016	59	2,075	4,032	118	4,150	4,980	59	5,039	9,960	118	10,078
Law	4,260	54	4,314	8,520	108	8,628	7,416	54	7,470	14,832	108	14,940
Medicine	5,532	54	5,586	11,064	108	11,172	12,384	54	12,438	24,768	108	24,876
UH-Hilo												
Lower Division	708	25	733	1,416	50	1,466	3,516	25	3,541	7,032	50	7,082
Upper Division	1,140	25	1,165	2,280	50	2,330	3,924	25	3,949	7,848	50	7,898
Graduate	2,016	25	2,041	4,032	50	4,082	4,980	25	5,005	9,960	50	10,010
UH-West Oʻahu	948	5	953	1,896	10	1,906	3,516	5	3,521	7,032	10	7,042
UH Community Colleges												
Hawaiʻi	516	25	541	1,032	50	1,082	2,904	25	2,929	5,808	50	5,858
Honolulu	516	5	521	1,032	10	1,042	2,904	5	2,909	5,808	10	5,818
Kapiʻolani	516	10	526	1,032	20	1,052	2,904	10	2,914	5,808	20	5,828
Kauaʻi	516	5	521	1,032	10	1,042	2,904	5	2,909	5,808	10	5,818
Leeward	516	8	524	1,032	15	1,047	2,904	8	2,912	5,808	15	5,823
Maui	516	9	525	1,032	18	1,050	2,904	9	2,913	5,808	18	5,826
Windward	516	10	526	1,032	20	1,052	2,904	10	2,914	5,808	20	5,828
CC Average	516	10	526	1,032	20	1,052	2,904	10	2,914	5,808	20	5,828

Note: Rates are subject to change. Totals may not tie due to rounding.
Source: Executive Memorandum No. 98-4: Jun 17, 1998.

TABLE 3
UNIVERSITY OF HAWAI'I
TUITION AND REQUIRED FEES FOR FULL-TIME STUDENTS, BY RESIDENCY
ACADEMIC YEAR 1995-96 TO ACADEMIC YEAR 1999-00

Campus	AY 1995-96				AY 1996-97				AY 1997-98				AY 1998-99				AY 1999-00			
	Resident		Non-Res		Resident		Non-Res		Resident		Non-Res		Resident		Non-Res		Resident		Non-Res	
	$	%C	$	%C	$	%C	$	%C	$	%C	$	%C	$	%C	$	%C	$	%C	$	%C
UH-Manoa																				
Undergraduate	1,631	4.8	4,825	5.9	2,421	48.5	7,869	63.1	2,950	21.9	9,430	19.8	3,046	3.3	9,526	1.0	3,142	3.2	9,622	1.0
Graduate	2,187	4.8	6,553	5.9	3,261	49.1	8,205	25.2	3,910	19.9	9,838	19.9	4,030	3.1	9,958	1.2	4,150	3.0	10,078	1.2
Law 1/	2,513	4.8	8,281	5.9	4,907	95.3	12,851	55.2			13,548	5.4			14,220	5.0			14,940	5.1
1st Year (entering class)									7,116	45.0			8,124	14.2			8,628	6.2		
2nd Year									5,388	9.8			7,812	45.0			8,628	10.4		
3rd Year									5,388	9.8			5,916	9.8			8,628	45.8		
Medicine	6,083	4.9	21,117	6.0	9,107	49.7	23,243	10.1	10,692	17.4	24,396	5.0	10,932	2.2	24,636	1.0	11,172	2.2	24,876	1.0
UH-Hilo																				
Lower Division	554	4.5	3,146	5.9	938	69.3	5,786	83.9	1,322	40.9	6,938	19.9	1,394	5.4	7,010	1.0	1,466	5.2	7,082	1.0
Upper Division	1,426	4.9	4,312	5.9	1,826	28.1	6,458	49.8	2,186	19.7	7,754	20.1	2,258	3.3	7,826	0.9	2,330	3.2	7,898	0.9
Graduate													3,962	n/a	9,890	n/a	4,082	3.0	10,010	1.2
UH-West O'ahu	924	5.0	3,106	6.0	1,402	51.7	5,746	85.0	1,762	25.7	6,898	20.0	1,834	4.1	6,970	1.0	1,906	3.9	7,042	1.0
UH Community Colleges																				
Hawai'i	554	4.5	3,146	5.9	818	47.7	5,162	64.1	986	20.5	5,762	11.6	1,034	4.9	5,810	0.8	1,082	4.6	5,858	0.8
Honolulu	514	4.9	3,106	6.0	778	51.4	5,122	64.9	946	21.6	5,722	11.7	994	5.1	5,770	0.8	1,042	4.8	5,818	0.8
Kapi'olani	524	4.8	3,116	6.0	788	50.4	5,132	64.7	956	21.3	5,732	11.7	1,004	5.0	5,780	0.8	1,052	4.8	5,828	0.8
Kaua'i	514	4.9	3,106	6.0	778	51.4	5,122	64.9	946	21.6	5,722	11.7	994	5.1	5,770	0.8	1,042	4.8	5,818	0.8
Leeward	519	4.8	3,111	6.0	783	50.9	5,127	64.8	951	21.5	5,727	11.7	999	5.0	5,775	0.8	1,047	4.8	5,823	0.8
Maui	522	4.8	3,114	6.0	786	50.6	5,130	64.7	954	21.4	5,730	11.7	1,002	5.0	5,778	0.8	1,050	4.8	5,826	0.8
Windward	524	4.8	3,116	6.0	788	50.4	5,132	64.7	956	21.3	5,732	11.7	1,004	5.0	5,780	0.8	1,052	4.8	5,828	0.8
CC Average	524	4.8	3,116	6.0	788	50.4	5,132	64.7	956	21.3	5,732	11.7	1,004	5.0	5,780	0.8	1,052	4.8	5,828	0.8

Note: Academic Year 1999-00 rates are subject to change. Totals may not tie due to rounding.

1/ For Academic years 1997-98 and 1998-99, resident law rates depend on the year of entrance.

Source: Executive Memorandum No. 98-4: Jun 17, 1998.

December 1998

TABLE 4
UNIVERSITY OF HAWAI'I
TUITION RATES FOR PART-TIME STUDENTS, PER CREDIT HOUR
ACADEMIC YEAR 1995-96 TO ACADEMIC YEAR 1999-00

Campus	*AY 1995-96*				*AY 1996-97*				*AY 1997-98*				*AY 1998-99*				*AY 1999-00*			
	Resident		*Non-Res*		*Resident*		*Non-Res*		*Resident*		*Non-Res*		*Resident*		*Non-Res*		*Resident*		*Non-Res*	
	$	*%C*	*$*	*%C*	*$*	*%C*	*$*	*%C*	*$*	*%C*	*$*	*%C*	*$*	*%C*	*$*	*%C*	*$*	*%C*	*$*	*%C*
UH-Manoa																				
Undergraduate	64	4.9	197	5.9	96	50.0	323	64.0	118	22.9	388	20.1	122	3.4	392	1.0	126	3.3	396	1.0
Graduate	88	6.0	269	5.9	131	48.9	337	25.3	158	20.6	405	20.2	163	3.2	410	1.2	168	3.1	415	1.2
Law 1/	102	5.2	342	5.9	200	96.1	531	55.3			560	5.5			588	5.0			618	5.1
1st Year (entering class) ..									292	46.0			334	14.4			355	6.3		
2nd Year									220	10.0			321	45.9			355	10.6		
3rd Year									220	10.0			242	10.0			355	46.7		
Medicine	250	5.0	877	6.0	375	50.0	964	9.9	441	17.6	1,012	5.0	451	2.3	1,022	1.0	461	2.2	1,032	1.0
UH-Hilo																				
Lower Division	21	5.0	129	5.7	37	76.2	239	85.3	53	43.2	287	20.1	56	5.7	290	1.0	59	5.4	293	1.0
Upper Division	58	5.5	178	6.0	74	27.6	267	50.0	89	20.3	321	20.2	92	3.4	324	0.9	95	3.3	327	0.9
Graduate 2/													163	n/a	410	n/a	168	3.1	415	1.2
UH-West O'ahu	39	5.4	129	5.7	58	48.7	239	85.3	73	25.9	287	20.1	76	4.1	290	1.0	79	3.9	293	1.0
UH Community Colleges	21	5.0	129	5.7	32	52.4	213	65.1	39	21.9	238	11.7	41	5.1	240	0.8	43	4.9	242	0.8

Note: AY 1999-00 rates are subject to change. Totals may not tie due to rounding.

1/ For Academic years 1997-98 and 1998-99, resident law rates depend on the year of entrance.
2/ Added in AY 1998-99.

Source: Executive Memorandum No. 98-4: Jun 17, 1998.

December 1998

TABLE 5
UNIVERSITY OF HAWAI'I
SUMMER SESSION TUITION RATES, PER CREDIT HOUR
SUMMER 1996 TO SUMMER 2000

Campus	Summer 1996				Summer 1997				Summer 1998				Summer 1999				Summer 2000			
	Resident		Non-Res		Resident		Non-Res		Resident		Non-Res		Resident		Non-Res		Resident		Non-Res	
	$	%C	$	%C	$	%C	$	%C	$	%C	$	%C	$	%C	$	%C	$	%C	$	%C
UH-Manoa																				
Undergraduate	75	0.0	130	0.0	96	28.0	130	0.0	118	22.9	130	0.0	122	3.4	130	0.0	126	3.3	130	0.0
Graduate	95	0.0	150	0.0	131	37.9	150	0.0	158	20.6	158	5.3	163	3.2	163	3.2	168	3.1	168	3.1
Law					200	n/a	200	n/a	210	5.0	210	5.0	242	15.2	242	15.2	355	46.7	355	46.7
UH-Hilo	75	0.0	130	0.0	96	28.0	130	0.0	118	22.9	130	0.0	122	3.4	130	0.0	126	3.3	130	0.0
UH-West O'ahu	75	0.0	130	0.0	96	28.0	130	0.0	118	22.9	130	0.0	122	3.4	130	0.0	126	3.3	130	0.0
UH Community Colleges ...	75	0.0	130	0.0	79	5.3	130	0.0	83	5.1	130	0.0	87	4.8	130	0.0	93	6.9	130	0.0

Note: Summers 1999 and 2000 rates are subject to change. Totals may not tie due to rounding.

Source: Executive Memorandum No. 98-4: Jun 17, 1998.

December 1998

TABLE 6
UNIVERSITY OF HAWAI'I
RATES FOR CONTINUING EDUCATION & COMMUNITY SERVICE, PER CREDIT HOUR
ACADEMIC YEAR 1995-96 TO ACADEMIC YEAR 1999-00

Campus	AY 1995-96				AY 1996-97				AY 1997-98				AY 1998-99				AY 1999-00			
	Resident		Non-Res		Resident		Non-Res		Resident		Non-Res		Resident		Non-Res		Resident		Non-Res	
	$	%C	$	%C	$	%C	$	%C	$	%C	$	%C	$	%C	$	%C	$	%C	$	%C
UH-Manoa																				
Undergraduate	64	3.2	197	5.9	96	50.0	323	64.0	118	22.9	388	20.1	122	3.4	392	1.0	126	3.3	396	1.0
Graduate	88	17.3	269	5.5	131	48.9	337	25.3	158	20.6	405	20.2	163	3.2	410	1.2	168	3.1	415	1.2
UH-Hilo																				
Undergraduate	58	5.5	178	4.7	74	27.6	267	50.0	89	20.3	321	20.2	92	3.4	324	0.9	95	3.3	327	0.9
Graduate									158	n/a	405	n/a	163	3.2	410	1.2	168	3.1	415	1.2

Note: AY 1999-00 rates are subject to change. Totals may not tie due to rounding.

Source: Executive Memorandum No. 98-4: Jun 17, 1998.

December 1998

TABLE 7
ANNUAL STUDENT HOUSING RATES
UNIVERSITY OF HAWAI'I
ACADEMIC YEAR 1994-95 TO ACADEMIC YEAR 1998-99

	AY 1994-95		*AY 1995-96*		*AY 1996-97*		*AY 1997-98*		*AY 1998-99*	
CAMPUS AND UNIT TYPE	*$*	*%C*	*$*	*%C*	*$*	*%C*	*$*	*%C*	*$*	*%C*
UH-MANOA										
Lowrise Dormitory										
Single	2,253	14.9	2,255	0.1	2,695	19.5	2,695	0.0	2,684	-0.4
Double	1,808	15.2	1,808	0.0	1,796	-0.6	1,796	0.0	1,788	-0.4
Highrise Dormitory										
Single	2,665	15.0	2,665	0.0	3,346	25.6	3,346	0.0	3,332	-0.4
Double	2,134	15.1	2,134	0.0	2,231	4.5	2,230	0.0	2,221	-0.4
Two-bedroom Apartment										
Single	3,177	14.9	3,177	0.0	3,386	6.6	3,385	0.0	4,409	30.2
Double	2,624	15.0	2,624	0.0	2,605	-0.7	2,604	0.0	2,594	-0.4
One-bedroom Apartment										
Single	3,177	14.9	3,177	0.0	3,386	6.6	3,385	0.0	5,733	69.4
Double	2,624	15.0	2,624	0.0	2,605	-0.7	2,604	0.0	3,372	29.5
UH-HILO 1/										
Dormitory										
Single	1,694	6.9	1,694	0.0	2,074	22.4	2,074	0.0	2,074	0.0
Double	1,354	7.1	1,354	0.0	1,382	2.1	1,382	0.0	1,382	0.0
Apartment										
Single	2,520	7.1	2,520	0.0	2,648	5.1	2,648	0.0	2,648	0.0
Double	1,946	7.0	1,946	0.0	2,044	5.0	2,044	0.0	2,044	0.0
Suite	1,712	7.0	1,712	0.0	1,748	2.1	1,748	0.0	1,748	0.0
MAUI COMMUNITY COLLEGE 1/										
Apartment										
Two Person	1,994	10.0	1,994	0.0	1,994	0.0	1,994	0.0	1,994	0.0
Three Person	1,714	10.0	1,714	0.0	1,714	0.0	1,714	0.0	1,714	0.0

Note: Housing costs are subject to change without notice.

1/ No rate increases from last academic year.

Sources: UH-Manoa Student Housing, UH-Hilo Student Housing, Maui CC Student Services.

TABLE 8
NUMBER OF BEDS AVAILABLE, BY UNIT AND GENDER
UNIVERSITY OF HAWAI‘I
FALL 1998

CAMPUS AND UNIT TYPE	*No. of Beds by Gender*		
	Total	*Male*	*Female*
Total	3,738	1,780	1,958
Dormitory	2,072	983	1,089
Apartment	1,428	672	756
Suite	238	125	113
UH-Manoa	3,059	1,449	1,610
Dormitory	1,886	892	994
Apartment	1,173	557	616
UH-Hilo	624	310	314
Dormitory	186	91	95
Apartment	200	94	106
Suite	238	125	113
Maui CC Apartment	55	21	34

Sources: UH-Manoa Student Housing, UH-Hilo Student Housing, Maui CC Dormitory.

TABLE 9
SUMMARY OF DIRECT AND INDIRECT PRICES FOR FULL-TIME STUDENTS 1/
UNIVERSITY OF HAWAI'I
ACADEMIC YEAR 1998-99

Campus	***RESIDENT ($)***			***NON-RESIDENT ($)***		
	At Home	*Off Campus*	*Dorm (Avg)*	*At Home*	*Off Campus*	*Dorm (Avg)*
UH-Manoa						
Undergraduate	7,664	12,797	10,636	14,144	19,277	17,116
Graduate	8,648	13,781	11,620	14,576	19,709	17,548
Law 2/	12,742	17,875	15,714	18,838	23,971	21,810
Medicine	16,556	21,689	19,528	30,260	35,393	33,232
UH-Hilo						
Lower Division	6,012	11,145	8,984	11,628	16,761	14,600
Upper Division	6,876	12,009	9,848	12,444	17,577	15,416
Graduate	8,580	13,713	11,552	14,508	19,641	17,480
UH-West O'ahu 3/	6,452	11,585	N/A	11,588	16,721	N/A
UH Community Colleges 4/	5,421	10,554	8,393	10,197	15,330	13,169

1/ These are calculated estimates which can vary greatly for individual students.
2/ Costs for entering class of 1998-99.
3/ On-campus housing is unavailable at UH-West O'ahu.
4/ On-campus housing is available only at Maui Community College.

TABLE 10
AVERAGE DIRECT AND INDIRECT EDUCATIONAL PRICES FOR RESIDENT FULL-TIME STUDENTS 1/
UNIVERSITY OF HAWAIʻI
ACADEMIC YEAR 1994-95 TO ACADEMIC YEAR 1998-99

Campus	*1994-95*	*1995-96*	*1996-97*	*1997-98*	*1998-99*	*5-year % Change*
UH-Manoa Undergraduate						
At Home	5,779	6,022	6,894	7,501	7,664	32.6%
Off Campus	10,722	10,825	11,934	12,679	12,797	19.4%
Dorm (Avg)	8,651	8,588	9,266	10,254	10,636	22.9%
UH-Manoa Graduate						
At Home	6,309	6,578	7,734	8,461	8,648	37.1%
Off Campus	11,252	11,381	12,774	13,639	13,781	22.5%
Dorm (Avg)	9,181	9,144	10,106	11,214	11,620	26.6%
UH-Manoa Law 2/						
At Home	6,633	6,918	9,380	11,667	12,742	92.1%
Off Campus	11,576	11,721	14,420	16,845	17,875	54.4%
Dorm (Avg)	9,505	9,484	11,752	14,420	15,714	65.3%
UH-Manoa Medicine						
At Home	10,580	11,057	13,957	15,917	16,556	56.5%
Off Campus	15,523	15,860	18,997	21,095	21,689	39.7%
Dorm (Avg)	13,452	13,623	16,329	18,670	19,528	45.2%
UH-Hilo Lower Division						
At Home	4,752	4,945	5,411	5,873	6,012	26.5%
Off Campus	9,695	9,748	10,451	11,051	11,145	15.0%
Dorm (Avg)	7,624	7,511	7,783	8,626	8,984	17.8%
UH-Hilo Upper Division						
At Home	5,582	5,817	6,299	6,737	6,876	23.2%
Off Campus	10,525	10,620	11,339	11,915	12,009	14.1%
Dorm (Avg)	8,454	8,383	8,671	9,490	9,848	16.5%
UH-Hilo Graduate						
At Home					8,580	
Off Campus					13,713	
Dorm (Avg)					11,552	
UH-West Oʻahu 3/						
At Home	5,102	5,315	5,875	6,313	6,452	26.5%
Off Campus	10,045	10,118	10,915	11,491	11,585	15.3%
UH Community Colleges 4/						
At Home	4,568	4,754	5,261	5,321	5,421	18.7%
Off Campus	9,511	9,557	10,301	10,499	10,554	11.0%
Dorm (Avg)	7,440	7,320	7,633	8,074	8,393	12.8%

1/ These are calculated estimates which can vary greatly for individual students.
2/ AY 1997-98 resident law rates depend on the year of entrance. First year (entering class) rates are shown.
3/ On-campus housing is unavailable at UH-West Oʻahu.
4/ On-campus housing is available only at Maui Community College.

TABLE 11
DIRECT AND INDIRECT PRICES FOR FULL-TIME STUDENTS 1/
UNIVERSITY OF HAWAI'I
ACADEMIC YEAR 1998-99

CAMPUS AND LEVEL	RESIDENT ($)			NON-RESIDENT ($)		
	At Home	*Off Campus*	*Dorm (Avg)*	*At Home*	*Off Campus*	*Dorm (Avg)*
UH-MANOA						
Undergraduate	7,664	12,797	10,636	14,144	19,277	17,116
Direct	3,971	3,971	3,971	10,451	10,451	10,451
Tuition	2,928	2,928	2,928	9,408	9,408	9,408
Average Fees	118	118	118	118	118	118
Books & Supplies	925	925	925	925	925	925
Indirect	3,693	8,826	6,665	3,693	8,826	6,665
Meals / Housing	2,515	7,458	5,297	2,515	7,458	5,297
Personal Expenses	953	1,143	1,143	953	1,143	1,143
Transportation	225	225	225	225	225	225
Graduate	8,648	13,781	11,620	14,576	19,709	17,548
Direct	4,955	4,955	4,955	10,883	10,883	10,883
Tuition	3,912	3,912	3,912	9,840	9,840	9,840
Average Fees	118	118	118	118	118	118
Books & Supplies	925	925	925	925	925	925
Indirect	3,693	8,826	6,665	3,693	8,826	6,665
Meals / Housing	2,515	7,458	5,297	2,515	7,458	5,297
Personal Expenses	953	1,143	1,143	953	1,143	1,143
Transportation	225	225	225	225	225	225
School of Law (JD) 2/	12,742	17,875	15,714	18,838	23,971	21,810
Direct	9,049	9,049	9,049	15,145	15,145	15,145
Tuition	8,016	8,016	8,016	14,112	14,112	14,112
Average Fees	108	108	108	108	108	108
Books & Supplies	925	925	925	925	925	925
Indirect	3,693	8,826	6,665	3,693	8,826	6,665
Meals / Housing	2,515	7,458	5,297	2,515	7,458	5,297
Personal Expenses	953	1,143	1,143	953	1,143	1,143
Transportation	225	225	225	225	225	225
School of Medicine (MD)	16,556	21,689	19,528	30,260	35,393	33,232
Direct	12,863	12,863	12,863	26,567	26,567	26,567
Tuition	10,824	10,824	10,824	24,528	24,528	24,528
Average Fees	108	108	108	108	108	108
Books & Supplies	1,931	1,931	1,931	1,931	1,931	1,931
Indirect	3,693	8,826	6,665	3,693	8,826	6,665
Meals / Housing	2,515	7,458	5,297	2,515	7,458	5,297
Personal Expenses	953	1,143	1,143	953	1,143	1,143
Transportation	225	225	225	225	225	225

TABLE 11 (cont.)

CAMPUS AND LEVEL	RESIDENT ($)			NON-RESIDENT ($)		
	At Home	*Off Campus*	*Dorm (Avg)*	*At Home*	*Off Campus*	*Dorm (Avg)*
UH-HILO						
Lower Division	6,012	11,145	8,984	11,628	16,761	14,600
Direct	2,319	2,319	2,319	7,935	7,935	7,935
Tuition	1,344	1,344	1,344	6,960	6,960	6,960
Average Fees	50	50	50	50	50	50
Books & Supplies	925	925	925	925	925	925
Indirect	3,693	8,826	6,665	3,693	8,826	6,665
Meals / Housing	2,515	7,458	5,297	2,515	7,458	5,297
Personal Expenses	953	1,143	1,143	953	1,143	1,143
Transportation	225	225	225	225	225	225
Upper Division	6,876	12,009	9,848	12,444	17,577	15,416
Direct	3,183	3,183	3,183	8,751	8,751	8,751
Tuition	2,208	2,208	2,208	7,776	7,776	7,776
Average Fees	50	50	50	50	50	50
Books & Supplies	925	925	925	925	925	925
Indirect	3,693	8,826	6,665	3,693	8,826	6,665
Meals / Housing	2,515	7,458	5,297	2,515	7,458	5,297
Personal Expenses	953	1,143	1,143	953	1,143	1,143
Transportation	225	225	225	225	225	225
Graduate	8,580	13,713	11,552	14,508	19,641	17,480
Direct	4,887	4,887	4,887	10,815	10,815	10,815
Tuition	3,912	3,912	3,912	9,840	9,840	9,840
Average Fees	50	50	50	50	50	50
Books & Supplies	925	925	925	925	925	925
Indirect	3,693	8,826	6,665	3,693	8,826	6,665
Meals / Housing	2,515	7,458	5,297	2,515	7,458	5,297
Personal Expenses	953	1,143	1,143	953	1,143	1,143
Transportation	225	225	225	225	225	225
UH-WEST O‘AHU	6,452	11,585		11,588	16,721	
Direct	2,759	2,759		7,895	7,895	
Tuition	1,824	1,824		6,960	6,960	
Average Fees	10	10		10	10	
Books & Supplies	925	925		925	925	
Indirect	3,693	8,826		3,693	8,826	
Meals / Housing	2,515	7,458		2,515	7,458	
Personal Expenses	953	1,143		953	1,143	
Transportation	225	225		225	225	
UH COMMUNITY COLLEGES	5,421	10,554	8,393	10,197	15,330	13,169
Direct	1,728	1,728	1,728	6,504	6,504	6,504
Tuition	984	984	984	5,760	5,760	5,760
Average Fees	20	20	20	20	20	20
Books & Supplies	724	724	724	724	724	724
Indirect	3,693	8,826	6,665	3,693	8,826	6,665
Meals / Housing	2,515	7,458	5,297	2,515	7,458	5,297
Personal Expenses	953	1,143	1,143	953	1,143	1,143
Transportation	225	225	225	225	225	225

1/ These are calculated estimates which can vary greatly for individual students.

2/ AY 1997-98 resident law rates depend on the year of entrance. First year (entering class) rates are shown.

Sources: Executive Memorandum No. 98-4: Jun 17, 1998, "Your Guide to Financial Aid at the University of Hawai`i".