COURSE REGISTRATION REPORT

UNIVERSITY OF HAWAIʻI AT MĀNOA

FALL 2008

Institutional Research Office

University of Hawaiʻi

November 2008

File Reference: Management and Planning Support Folder, Courses

Reports available online at: http://www.hawaii.edu/iro/maps.htm

COURSE REGISTRATION REPORT
UNIVERSITY OF HAWAIʻI AT MANOA

University of Hawaiʻi at Manoa - Fall Semesters

Figure 1 Number of Classes
Figure 2 Student Registrations
Figure 3 Student Semester Hours (SSH)
Figure 4 Course FTE
Figure 5 Course FTE, by College
Figure 6 Average Class Size
Figure 7 Average Class Size, by College

Table 1 Course Registration Summary, By Course Offering
Table 2 Course Registration Summary, By Course Level
Table 3 Student Semester Hours (SSH) and Course FTE
Table 4 Number of Classes and Average Class Size

University of Hawai‘i at Manoa - Fall Semesters

Figure 1
Number of Classes

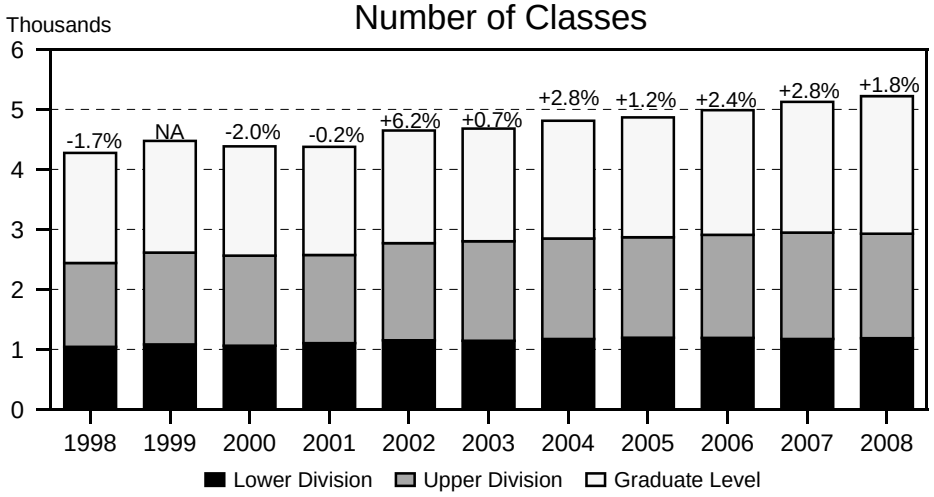

Includes classes numbered -99 (Individual Instr), 700 (Thesis Rsrch), and 800 (Dissertation Rsrch)

Figure 2
Student Registrations

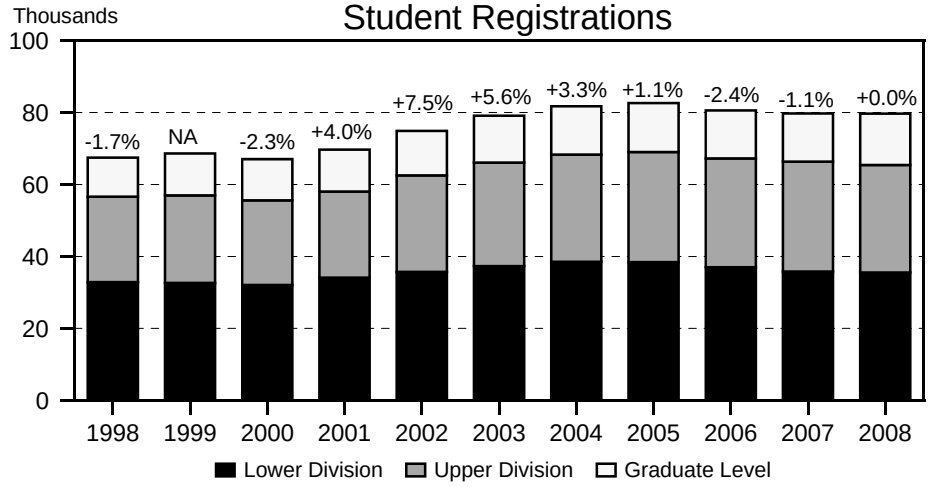

Figure 3
Student Semester Hours (SSH)

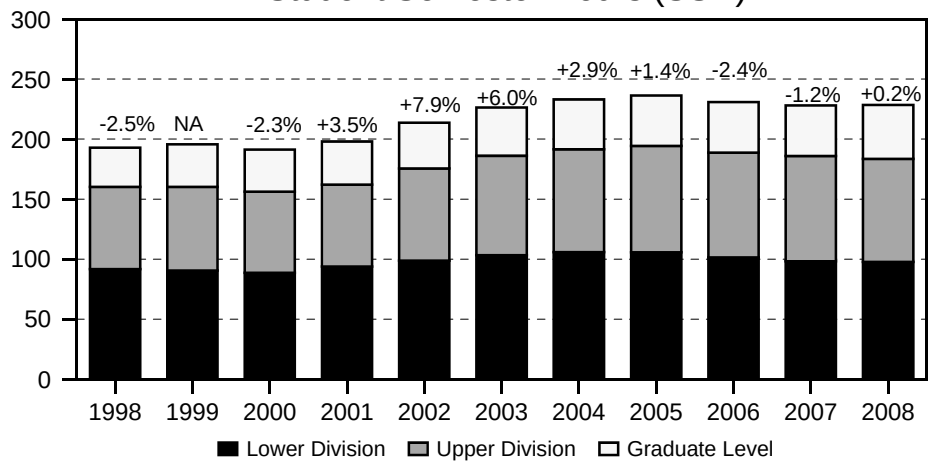

Note: Beginning Fall 1999, includes Outreach College fall term classes.

SERIES: Course Registration Report
Universtiy of Hawai‘i, Institutional Research Office

Figure 4
Course FTE

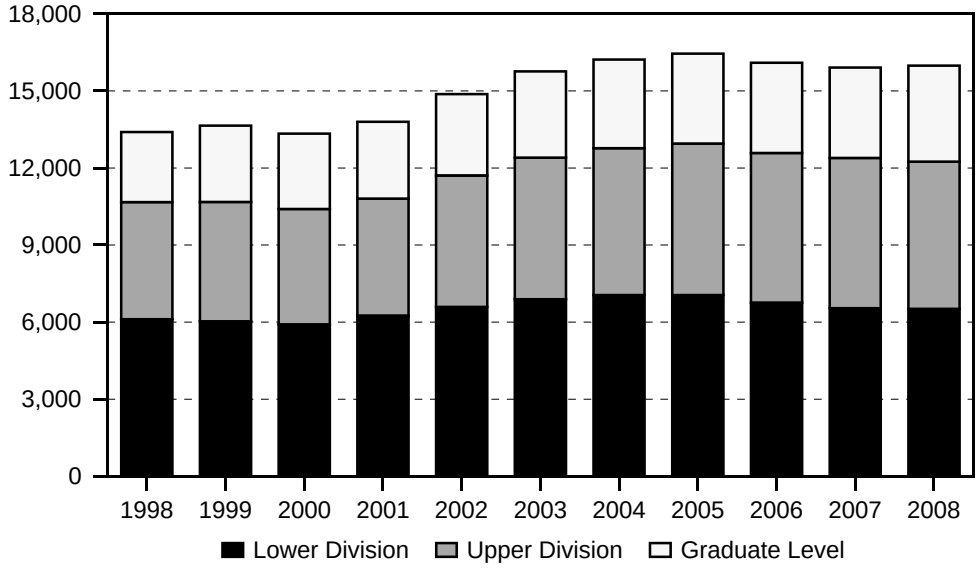

Figure 5
Course FTE, by College

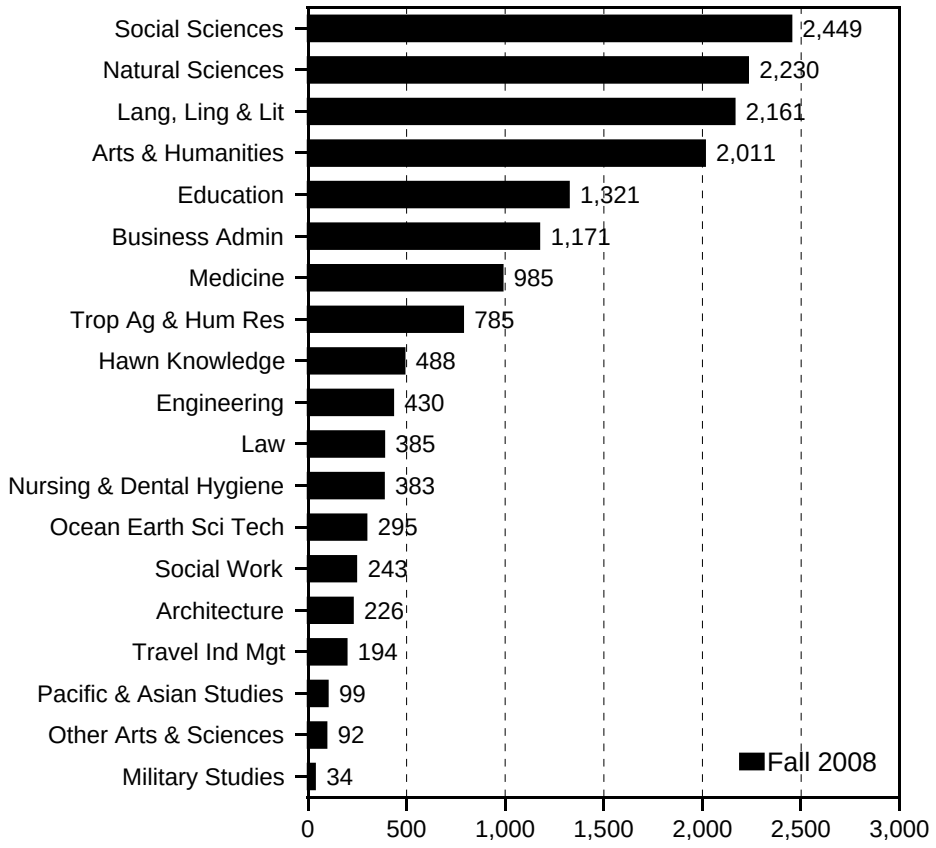

Figure 6
Average Class Size

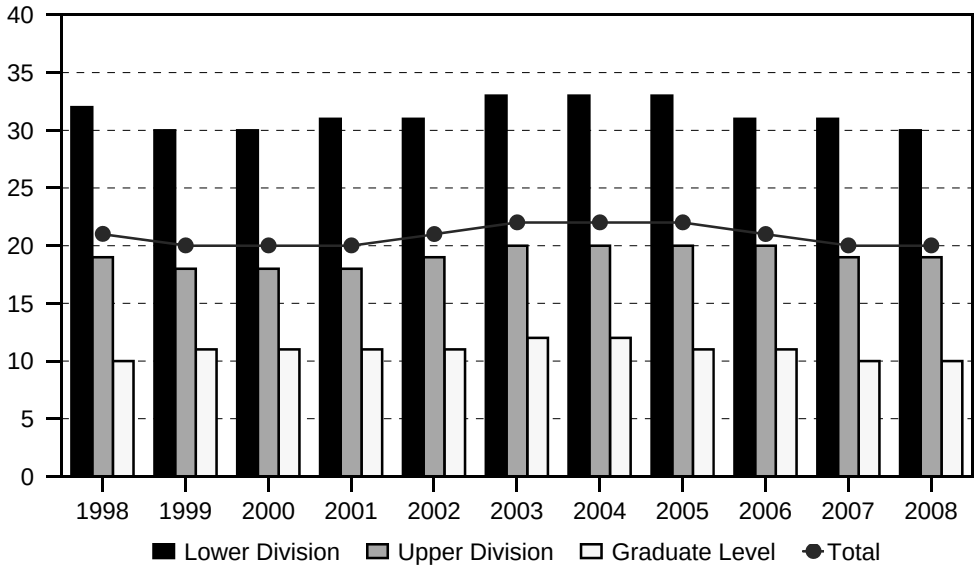

Figure 7
Average Class Size, by College

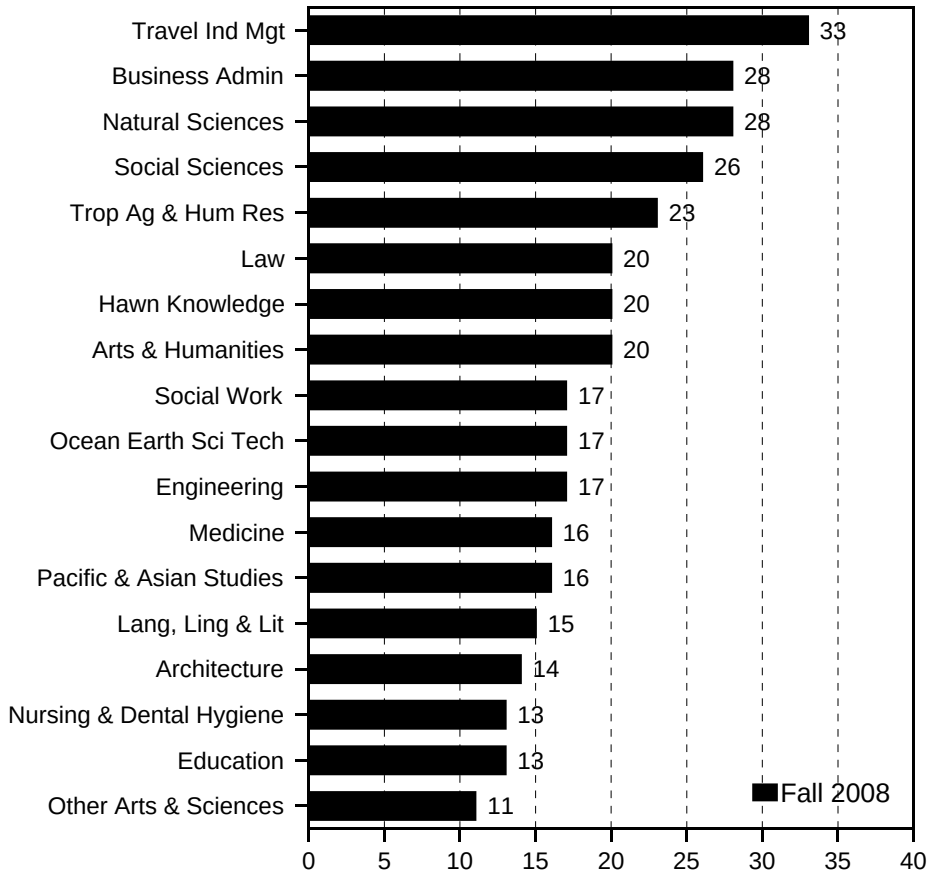

Table 1
Course Registration Summary, By Course Offering
University of Hawai'i at Manoa
Fall 2008

COURSE OFFERING	COURSES	CLASSES		SEMESTER HOURS	STUDENT REGIS	STUDENT SEM HRS	COURSE FTE
		No.	Avg Size				
TOTAL	2,718	3,944	20	10,302.5	79,717	228,420	15,982
Lower Division	457	1,172	30	2,983	35,572	97,638	6,513
Upper Division	1,162	1,554	19	4,280	29,875	85,971	5,733
Graduate Level	1,099	1,218	10	3,039.5	14,270	44,811	3,736
College of Arts & Sciences	1,492	2,135	21	5,677	46,377	131,354	8,943
Lower Division	332	907	30	2,364	26,972	76,172	5,081
Upper Division	712	798	19	2,208	15,390	44,067	2,936
Graduate Level	448	430	7	1,105	4,015	11,115	926
Arts & Humanities	461	531	20	1,299	10,925	29,676	2,011
Lower Division	118	189	30	463	5,631	15,825	1,056
Upper Division	235	240	19	605	4,579	11,911	794
Graduate Level	108	102	5	231	715	1,940	161
Academy for Creative Media	21	22	17	66	378	1,169	78
Lower Division	3	4	27	12	108	324	22
Upper Division	18	18	15	54	270	845	56
American Studies	34	35	21	103	769	2,286	160
Lower Division	6	11	26	33	281	843	56
Upper Division	12	11	29	33	328	984	66
Graduate Level	16	13	10	37	160	459	38
Art	79	96	20	295	1,936	5,738	386
Lower Division	25	44	26	128	1,165	3,429	229
Upper Division	40	41	17	119	728	2,118	141
Graduate Level	14	11	2	48	43	191	16
Dance	32	30	12	58	376	974	66
Lower Division	6	9	20	27	182	546	36
Upper Division	18	14	12	23	162	353	24
Graduate Level	8	7	4	8	32	75	6
History	55	57	32	163	1,859	5,508	373
Lower Division	8	10	91	30	913	2,739	183
Upper Division	31	32	25	96	811	2,431	162
Graduate Level	16	15	7	37	135	338	28
Music	124	143	14	242	1,987	3,342	227
Lower Division	43	62	12	92	735	1,259	84
Upper Division	61	64	18	112	1,150	1,841	123
Graduate Level	20	17	4	38	102	242	20
Philosophy	30	29	22	87	681	2,001	136
Lower Division	9	11	37	33	409	1,227	82
Upper Division	12	12	16	36	202	604	40
Graduate Level	9	6	7	18	70	170	14
Religion	18	20	60	57	1,203	3,607	243
Lower Division	6	9	115	27	1,034	3,102	207
Upper Division	6	6	23	18	138	414	28
Graduate Level	6	5	6	12	31	91	8
Speech	28	38	25	114	977	2,941	198
Lower Division	4	13	33	39	433	1,299	87
Upper Division	17	20	25	63	507	1,536	102
Graduate Level	7	5	5	12	37	106	9
Theatre	40	61	12	114	759	2,110	144
Lower Division	8	16	23	42	371	1,057	70
Upper Division	20	22	13	51	283	785	52
Graduate Level	12	23	4	21	105	268	22
COURSE OFFERING	COURSES	CLASSES		SEMESTER HOURS	STUDENT REGIS	STUDENT SEM HRS	COURSE FTE
		No.	Avg Size				

Lang, Ling & Lit	379	663	15	2,084	10,239	31,851	2,161
Lower Division	103	353	17	1,157	6,092	19,440	1,297
Upper Division	186	230	14	698	3,382	10,295	686
Graduate Level	90	80	7	229	765	2,116	178
East Asian Lang/Lit	104	176	13	607	2,345	7,988	540
Lower Division	23	76	15	292	1,106	4,141	276
Upper Division	53	75	13	242	1,046	3,342	223
Graduate Level	28	25	6	73	193	505	41
Chinese Language & Literature	22	33	10	128	347	1,300	87
Lower Division	5	12	13	55	150	631	42
Upper Division	12	17	9	61	179	616	41
Graduate Level	5	4	4	12	18	53	4
East Asian Languages & Lit	14	14	17	40	270	749	50
Lower Division	2	4	24	12	96	288	19
Upper Division	7	9	16	27	140	420	28
Graduate Level	5	1	3	1	34	41	3
Japanese Language & Literature	41	90	15	318	1,311	4,618	311
Lower Division	11	50	14	186	713	2,642	176
Upper Division	20	31	17	105	528	1,769	118
Graduate Level	10	9	7	27	70	207	17
Korean	27	39	10	121	417	1,321	92
Lower Division	5	10	15	39	147	580	39
Upper Division	14	18	10	49	199	537	36
Graduate Level	8	11	6	33	71	204	17
English	68	157	19	464	2,991	8,808	596
Lower Division	9	87	20	259	1,765	5,153	344
Upper Division	42	56	19	168	1,053	3,153	210
Graduate Level	17	14	9	37	173	502	42
Indo Pac Lang & Lit	69	85	10	284	886	3,111	208
Lower Division	34	50	12	186	607	2,304	154
Upper Division	34	35	8	98	275	798	53
Graduate Level	1				4	9	1
Arabic	2	2	16	8	31	124	8
Lower Division	2	2	16	8	31	124	8
Cambodian	6	10	3	29	32	89	6
Lower Division	3	5	4	16	20	56	4
Upper Division	3	5	2	13	12	33	2
Chamorro	1	1	5	4	5	20	1
Lower Division	1	1	5	4	5	20	1
Filipino	8	13	14	47	184	688	46
Lower Division	4	8	17	32	136	544	36
Upper Division	4	5	10	15	48	144	10
Ilokano	5	8	9	29	74	281	19
Lower Division	2	5	12	20	59	236	16
Upper Division	3	3	5	9	15	45	3
Indo-Pacific Languages	15	10	13	30	152	458	31
Lower Division	4	2	18	6	39	118	8
Upper Division	10	8	12	24	109	331	22
Graduate Level	1				4	9	1
Indonesian	6	6	7	13	43	101	7
COURSE OFFERING	COURSES	CLASSES		SEMESTER HOURS	STUDENT REGIS	STUDENT SEM HRS	COURSE FTE
		No.	Avg Size				
Lower Division	2	2	9	6	18	54	4
Upper Division	4	4	6	7	25	47	3
Maori	2	2	2	8	3	12	1
Lower Division	2	2	2	8	3	12	1
Samoan	6	13	18	48	231	870	58
Lower Division	3	10	19	39	190	747	50
Upper Division	3	3	14	9	41	123	8
Sanskrit	3	3	8	9	24	72	5
Lower Division	2	2	11	6	21	63	4
Upper Division	1	1	3	3	3	9	1
Tahitian	4	4	4	12	14	42	3

Lower Division	2	2	5	6	9	27	2
Upper Division	2	2	3	6	5	15	1
Thai	5	7	4	25	29	108	7
Lower Division	3	5	4	19	22	87	6
Upper Division	2	2	4	6	7	21	1
Tongan	2	2	12	8	23	92	6
Lower Division	2	2	12	8	23	92	6
Vietnamese	4	4	10	14	41	154	10
Lower Division	2	2	16	8	31	124	8
Upper Division	2	2	5	6	10	30	2
Lang & Lit Eur & Amer	75	139	17	413	2,440	7,307	491
Lower Division	27	91	19	273	1,731	5,193	346
Upper Division	40	43	15	127	666	1,985	133
Graduate Level	8	5	7	13	43	129	12
French	17	32	16	96	501	1,503	102
Lower Division	4	20	17	60	343	1,029	69
Upper Division	10	10	14	30	140	420	28
Graduate Level	3	2	7	6	18	54	5
German	8	12	15	36	180	540	36
Lower Division	4	8	17	24	138	414	28
Upper Division	4	4	11	12	42	126	8
Greek	3	3	10	9	31	93	7
Lower Division	2	2	14	6	28	84	6
Upper Division	1	1	3	3	3	9	1
Italian	5	9	14	27	123	369	25
Lower Division	4	8	14	24	110	330	22
Upper Division	1	1	13	3	13	39	3
Lang & Lit Europe & Americas	16	14	26	38	372	1,103	74
Lower Division	3	3	64	9	192	576	38
Upper Division	9	9	17	25	166	485	32
Graduate Level	4	2	6	4	14	42	4
Latin	3	7	21	21	147	441	29
Lower Division	2	6	22	18	132	396	26
Upper Division	1	1	15	3	15	45	3
Portuguese	2	3	15	9	46	138	9
Lower Division	2	3	15	9	46	138	9
Russian	4	3	15	9	53	159	11
Lower Division	2	3	15	9	45	135	9
Upper Division	2				8	24	2
COURSE OFFERING	COURSES	CLASSES		SEMESTER HOURS	STUDENT REGIS	STUDENT SEM HRS	COURSE FTE
		No.	Avg Size				
Spanish	17	56	18	168	987	2,961	198
Lower Division	4	38	18	114	697	2,091	139
Upper Division	12	17	16	51	279	837	56
Graduate Level	1	1	11	3	11	33	3
Language, Linguistics, & Lit	1	4	22	12	88	264	18
Lower Division	1	4	22	12	88	264	18
Linguistics	24	32	20	96	663	1,935	135
Lower Division	2	12	34	36	409	1,227	82
Upper Division	6	6	22	18	130	390	26
Graduate Level	16	14	6	42	124	318	27
Second Lang Studies	34	65	11	193	781	2,312	165
Lower Division	7	33	12	99	386	1,158	77
Upper Division	7	10	17	30	167	501	33
Graduate Level	20	22	9	64	228	653	55
English Language Institute	7	33	12	99	386	1,158	77
Lower Division	7	33	12	99	386	1,158	77
Second Language Acquisition	2				9	11	1
Graduate Level	2				9	11	1
Second Language Studies	25	32	11	94	386	1,143	87
Upper Division	7	10	17	30	167	501	33
Graduate Level	18	22	9	64	219	642	54
Translation & Interpretation	4	5	7	15	45	126	8

Upper Division	4	5	7	15	45	126	8
Natural Sciences	257	431	28	931	12,546	32,778	2,230
Lower Division	67	241	39	464	9,430	24,271	1,619
Upper Division	94	103	21	265	2,164	5,787	385
Graduate Level	96	87	7	202	952	2,720	226
Biology	16	71	37	95	2,628	5,626	376
Lower Division	7	56	38	66	2,135	4,493	300
Upper Division	9	15	32	29	493	1,133	76
Botany/Botanical Sciences	24	27	18	59	541	1,436	101
Lower Division	2	8	29	16	234	564	38
Upper Division	11	10	20	28	200	567	38
Graduate Level	11	9	5	15	107	305	25
Botany	24	27	18	59	541	1,436	101
Lower Division	2	8	29	16	234	564	38
Upper Division	11	10	20	28	200	567	38
Graduate Level	11	9	5	15	107	305	25
Chemistry	26	65	36	104	2,383	5,666	382
Lower Division	11	53	41	81	2,187	5,115	341
Upper Division	6	6	18	14	111	283	19
Graduate Level	9	6	9	9	85	268	22
Info & Comp Science	54	68	19	203	1,323	4,446	313
Lower Division	9	15	48	50	718	2,675	179
Upper Division	15	18	15	55	270	827	55
Graduate Level	30	35	9	98	335	944	79
Information& Computer Sciences	33	44	24	136	1,068	3,701	251
Lower Division	8	14	50	47	704	2,633	176
Upper Division	15	18	15	55	270	827	55
Graduate Level	10	12	6	34	94	241	20
COURSE OFFERING	COURSES	CLASSES		SEMESTER HOURS	STUDENT REGIS	STUDENT SEM HRS	COURSE FTE
		No.	Avg Size				
Library & Information Science	21	24	10	67	255	745	62
Lower Division	1	1	14	3	14	42	3
Graduate Level	20	23	10	64	241	703	59
Mathematics	44	68	34	216	2,321	7,307	490
Lower Division	16	43	45	140	1,944	6,182	412
Upper Division	18	16	19	49	304	906	60
Graduate Level	10	9	7	27	73	219	18
Microbiology	20	23	32	50	763	2,015	136
Lower Division	2	6	46	13	277	697	46
Upper Division	10	11	40	27	437	1,176	78
Graduate Level	8	6	3	10	49	142	12
Physics & Astronomy	40	72	25	139	1,828	4,350	295
Lower Division	18	54	30	90	1,630	3,798	253
Upper Division	8	8	8	23	64	185	12
Graduate Level	14	10	8	26	134	367	30
Astronomy	11	16	31	38	544	1,427	99
Lower Division	5	12	37	28	442	1,172	78
Graduate Level	6	4	15	10	102	255	21
Physics	29	56	23	101	1,284	2,923	196
Lower Division	13	42	28	62	1,188	2,626	175
Upper Division	8	8	8	23	64	185	12
Graduate Level	8	6	3	16	32	112	9
Zoology	33	37	18	65	759	1,932	137
Lower Division	2	6	51	8	305	747	50
Upper Division	17	19	15	40	285	710	47
Graduate Level	14	12	7	17	169	475	40
Social Sciences	373	449	26	1,271	11,979	35,699	2,449
Lower Division	37	80	67	228	5,336	15,830	1,055
Upper Division	187	212	24	608	5,137	15,661	1,044
Graduate Level	149	157	7	435	1,506	4,208	350
Anthropology	38	50	31	141	1,594	4,670	317
Lower Division	6	20	52	56	1,045	3,079	205
Upper Division	19	21	20	60	414	1,256	84

Graduate Level	13	9	9	25	135	335	28
School Of Communication	36	35	20	112	741	2,380	164
Lower Division	2	2	94	6	188	564	38
Upper Division	23	25	18	82	463	1,549	104
Graduate Level	11	8	9	24	90	267	22
Communication	29	27	21	78	594	1,775	123
Lower Division	1	1	110	3	110	330	22
Upper Division	17	18	22	51	394	1,178	79
Graduate Level	11	8	9	24	90	267	22
Journalism	7	8	18	34	147	605	41
Lower Division	1	1	78	3	78	234	16
Upper Division	6	7	10	31	69	371	25
Economics	31	45	41	132	1,881	5,639	381
Lower Division	2	10	113	30	1,134	3,402	227
Upper Division	16	24	27	69	649	1,947	130
Graduate Level	13	11	6	33	98	290	24
Ethnic Studies	17	24	23	51	563	1,688	112
COURSE OFFERING	COURSES	CLASSES		SEMESTER HOURS	STUDENT REGIS	STUDENT SEM HRS	COURSE FTE
		No.	Avg Size				
Lower Division	2	4	32	12	126	378	25
Upper Division	15	20	21	39	437	1,310	87
Geography	32	32	29	83	962	2,707	183
Lower Division	4	8	55	16	438	1,192	79
Upper Division	17	17	26	48	440	1,319	88
Graduate Level	11	7	6	19	84	196	16
Internatl Cultural Studies	2	2	15	4	30	64	5
Graduate Level	2	2	15	4	30	64	5
Peace and Conflict Education	11	12	12	36	146	433	30
Upper Division	7	8	16	24	126	378	25
Graduate Level	4	4	4	12	20	55	5
Political Science	48	55	19	167	1,138	3,342	234
Lower Division	5	10	19	30	190	570	38
Upper Division	25	29	24	91	695	2,090	139
Graduate Level	18	16	11	46	253	682	57
Population Studies	2	1	4	3	5	20	2
Graduate Level	2	1	4	3	5	20	2
Psychology	53	73	29	197	2,232	6,642	456
Lower Division	6	7	167	21	1,170	3,510	234
Upper Division	18	22	32	57	775	2,340	156
Graduate Level	29	44	5	119	287	792	66
Public Administration	9	15	8	51	121	402	34
Graduate Level	9	15	8	51	121	402	34
Public Policy Center	2	2	1	4	2	4	
Graduate Level	2	2	1	4	2	4	
Social Science	3	3	37	7	110	326	22
Lower Division	1	1	84	3	84	252	17
Upper Division	2	2	13	4	26	74	5
Sociology	46	53	26	161	1,466	4,442	300
Lower Division	6	15	40	45	606	1,818	121
Upper Division	30	30	25	92	763	2,355	157
Graduate Level	10	8	6	24	97	269	22
Urban & Regional Planning	24	29	9	70	285	846	69
Upper Division	2	1	22	3	23	67	4
Graduate Level	22	28	9	67	262	779	65
Women's Studies	19	18	39	52	703	2,094	140
Lower Division	3	3	118	9	355	1,065	71
Upper Division	13	13	25	39	326	976	65
Graduate Level	3	2	8	4	22	53	4
Other Arts & Sciences	22	61	11	92	688	1,350	92
Lower Division	7	44	11	52	483	806	54
Upper Division	10	13	10	32	128	413	27
Graduate Level	5	4	16	8	77	131	11
Colleges of Arts & Sciences	3	36	10	42	381	705	47

Lower Division	2	34	10	34	344	557	37
Upper Division	1	2	19	8	37	148	10
Communication & Info Sciences	5	4	16	8	77	131	11
Graduate Level	5	4	16	8	77	131	11
Honors	8	16	11	35	169	411	27
Lower Division	3	8	13	14	102	210	14
COURSE OFFERING	COURSES	CLASSES		SEMESTER HOURS	STUDENT REGIS	STUDENT SEM HRS	COURSE FTE
		No.	Avg Size				
Upper Division	5	8	8	21	67	201	13
Interdisciplinary Studies	6	5	12	7	61	103	7
Lower Division	2	2	19	4	37	39	3
Upper Division	4	3	7	3	24	64	4
Hawai`inuiakea Sch Hawn Knowledge	54	111	20	360	2,262	7,238	488
Lower Division	13	69	25	231	1,730	5,610	374
Upper Division	28	33	13	102	429	1,332	89
Graduate Level	13	9	8	27	103	296	25
Hawaiian	26	52	13	180	717	2,547	172
Lower Division	6	27	16	106	435	1,710	114
Upper Division	15	21	11	62	237	704	47
Graduate Level	5	4	9	12	45	133	11
Hawaiian Studies	28	59	26	180	1,545	4,691	316
Lower Division	7	42	31	125	1,295	3,900	260
Upper Division	13	12	15	40	192	628	42
Graduate Level	8	5	8	15	58	163	14
Schl of Pacific & Asian Studies	30	25	16	68	433	1,424	99
Lower Division	3	2	53	6	124	544	36
Upper Division	9	11	18	31	194	561	37
Graduate Level	18	12	8	31	115	319	26
Asian Studies	22	21	15	59	324	931	65
Lower Division	1	1	58	3	58	174	12
Upper Division	9	11	18	31	194	561	37
Graduate Level	12	9	7	25	72	196	16
Pacific and Asian Studies	1				19	229	15
Lower Division	1				19	229	15
Pacific Islands Studies	7	4	20	9	90	264	19
Lower Division	1	1	47	3	47	141	9
Graduate Level	6	3	11	6	43	123	10
School of Ocean Earth Sci Tech	75	74	17	172	1,456	4,091	295
Lower Division	12	28	30	51	834	2,011	135
Upper Division	21	19	14	52	286	845	57
Graduate Level	42	27	6	69	336	1,235	103
Geology & Geophysics	24	23	17	57	440	1,296	92
Lower Division	6	11	24	24	268	683	46
Upper Division	9	7	12	21	93	284	19
Graduate Level	9	5	7	12	79	329	27
Meteorology	11	11	12	25	163	463	34
Lower Division	3	6	17	12	99	249	17
Upper Division	2	2	12	6	24	72	5
Graduate Level	6	3	4	7	40	142	12
Ocean & Earth Science & Tech	2	1	4		20	44	4
Upper Division	1	1	4		4	12	1
Graduate Level	1				16	32	3
Ocean & Resources Engineering	11	8	6	20	71	249	20
Upper Division	1	1	6	3	6	18	1
Graduate Level	10	7	5	17	65	231	19
Oceanography	27	31	22	70	762	2,039	145
Lower Division	3	11	42	15	467	1,079	72
Upper Division	8	8	19	22	159	459	31
COURSE OFFERING	COURSES	CLASSES		SEMESTER HOURS	STUDENT REGIS	STUDENT SEM HRS	COURSE FTE
		No.	Avg Size				
Graduate Level	16	12	6	33	136	501	42
School of Architecture	28	56	14	194	835	2,990	226

Lower Division	4	5	46	16	231	758	51
Upper Division	8	11	19	25	223	683	46
Graduate Level	16	40	9	153	381	1,549	129
Architecture	28	56	14	194	835	2,990	226
Lower Division	4	5	46	16	231	758	51
Upper Division	8	11	19	25	223	683	46
Graduate Level	16	40	9	153	381	1,549	129
College of Business Admin	109	203	28	530.5	5,804	16,533	1,171
Lower Division	6	20	43	58	857	2,599	173
Upper Division	54	112	30	303	3,315	9,870	659
Graduate Level	49	71	22	169.5	1,632	4,064	339
Accounting	21	38	31	121	1,168	3,650	254
Lower Division	2	10	51	30	514	1,542	103
Upper Division	9	18	27	54	487	1,461	97
Graduate Level	10	10	17	37	167	647	54
Business	38	100	28	216.5	2,898	7,677	547
Lower Division	2	5	20	15	104	348	23
Upper Division	16	56	31	135	1,759	5,202	347
Graduate Level	20	39	25	66.5	1,035	2,127	177
Finance Econ & Institution	13	19	36	57	676	2,028	140
Lower Division	1	4	59	12	235	705	47
Upper Division	7	10	36	30	363	1,089	73
Graduate Level	5	5	16	15	78	234	20
Business Law	2	5	50	15	250	750	51
Lower Division	1	4	59	12	235	705	47
Graduate Level	1	1	15	3	15	45	4
Finance	9	12	29	36	347	1,041	73
Upper Division	5	8	36	24	284	852	57
Graduate Level	4	4	16	12	63	189	16
Real Estate	2	2	40	6	79	237	16
Upper Division	2	2	40	6	79	237	16
Information Technology Mgt	7	7	16	21	109	327	22
Upper Division	6	6	17	18	104	312	21
Graduate Level	1	1	5	3	5	15	1
Management & Industrial Rel	19	23	25	67	584	1,744	132
Lower Division	1	1	4	1	4	4	
Upper Division	9	10	28	30	276	828	56
Graduate Level	9	12	25	36	304	912	76
Human Resources Mgt	7	9	21	25	190	562	42
Lower Division	1	1	4	1	4	4	
Upper Division	4	5	21	15	103	309	21
Graduate Level	2	3	28	9	83	249	21
Management	12	14	28	42	394	1,182	90
Upper Division	5	5	35	15	173	519	35
Graduate Level	7	9	25	27	221	663	55
Marketing	11	16	23	48	369	1,107	76
Upper Division	7	12	27	36	326	978	65
Graduate Level	4	4	11	12	43	129	11
COURSE OFFERING	COURSES	CLASSES		SEMESTER HOURS	STUDENT REGIS	STUDENT SEM HRS	COURSE FTE
		No.	Avg Size				
School of Travel Ind Mgt	28	31	33	86	1,030	2,874	194
Lower Division	3	3	81	7	243	578	39
Upper Division	21	25	30	70	752	2,193	146
Graduate Level	4	3	10	9	35	103	9
Travel Industry Management	28	31	33	86	1,030	2,874	194
Lower Division	3	3	81	7	243	578	39
Upper Division	21	25	30	70	752	2,193	146
Graduate Level	4	3	10	9	35	103	9
College of Education	259	519	13	1,260	7,090	18,071	1,321
Lower Division	32	64	29	75	1,885	2,197	146
Upper Division	94	237	12	709	2,937	8,997	601
Graduate Level	133	218	9	476	2,268	6,877	574
Disability Studies	4	3	5	9	18	54	5

Graduate Level	4	3	5	9	18	54	5
Counseling & Guidance	7	11	3	36	33	117	10
Graduate Level	7	11	3	36	33	117	10
Curriculum Studies	30	49	12	125	633	1,672	138
Upper Division	1	1	20	3	20	60	4
Graduate Level	29	48	12	122	613	1,612	134
Education, Interdisciplinary	3	6	2		40	86	7
Graduate Level	3	6	2		40	86	7
Educational Administration	18	21	12	49	277	804	65
Upper Division	2	3	14	9	43	129	9
Graduate Level	16	18	11	40	234	675	56
Educational Technology	13	22	14	64	313	912	70
Upper Division	3	8	17	24	133	399	27
Graduate Level	10	14	12	40	180	513	43
Educational Foundations	11	14	20	42	295	861	65
Upper Division	2	6	25	18	149	447	30
Graduate Level	9	8	16	24	146	414	35
Educational Psychology	19	25	16	72	414	1,214	92
Upper Division	5	11	18	33	198	594	40
Graduate Level	14	14	14	39	216	620	52
Institute for Teacher Educatn	53	186	9	483	1,785	6,049	427
Upper Division	46	149	10	462	1,462	4,621	308
Graduate Level	7	37	8	21	323	1,428	119
Kinesiology & Leisure Science	72	112	24	216	2,682	4,568	310
Lower Division	32	64	29	75	1,885	2,197	146
Upper Division	23	34	20	106	677	2,023	135
Graduate Level	17	14	7	35	120	348	29
Special Education	29	70	8	164	600	1,734	132
Upper Division	12	25	10	54	255	724	48
Graduate Level	17	45	7	110	345	1,010	84
College of Engineering	100	116	17	267	2,106	6,223	430
Lower Division	9	15	20	30	297	918	62
Upper Division	52	71	21	157	1,530	4,433	295
Graduate Level	39	30	5	80	279	872	73
Civil & Environmental Engr	34	35	22	104	809	2,478	171
Lower Division	2	3	36	9	108	324	22
Upper Division	18	19	31	58	591	1,821	121
COURSE OFFERING	COURSES	CLASSES		SEMESTER HOURS	STUDENT REGIS	STUDENT SEM HRS	COURSE FTE
		No.	Avg Size				
Graduate Level	14	13	5	37	110	333	28
Electrical Engineering	40	55	13	96	769	2,223	155
Lower Division	5	9	15	16	138	495	33
Upper Division	19	34	15	47	512	1,346	90
Graduate Level	16	12	5	33	119	382	32
Engineering, Interdisciplinary	2	3	15	3	45	45	3
Lower Division	1	2	14	2	27	27	2
Upper Division	1	1	18	1	18	18	1
Mechanical Engineering	24	23	20	64	483	1,477	101
Lower Division	1	1	24	3	24	72	5
Upper Division	14	17	24	51	409	1,248	83
Graduate Level	9	5	5	10	50	157	13
College of Trop Ag & Hum Res	155	163	23	434	3,931	11,470	785
Lower Division	20	31	43	88	1,341	3,964	264
Upper Division	86	101	21	288	2,147	6,355	425
Graduate Level	49	31	9	58	443	1,151	96
Family & Consumer Sci	47	72	25	208	1,811	5,363	357
Lower Division	9	14	45	44	633	1,931	128
Upper Division	38	58	20	164	1,178	3,432	229
Apparel Prod Desgn & Merchandg	27	32	20	97	651	1,963	131
Lower Division	8	11	26	35	291	905	60
Upper Division	19	21	17	62	360	1,058	71
Family Resources	20	40	29	111	1,160	3,400	226
Lower Division	1	3	114	9	342	1,026	68

Upper Division	19	37	22	102	818	2,374	158
Hum Nutr/Food/Animal Sci	36	34	25	92	888	2,511	173
Lower Division	5	10	38	26	381	1,089	73
Upper Division	18	17	22	51	386	1,139	76
Graduate Level	13	7	13	15	121	283	24
Animal Science	16	13	14	34	206	558	40
Lower Division	2	3	15	9	45	135	9
Upper Division	7	6	13	16	82	231	15
Graduate Level	7	4	16	9	79	192	16
Food Science & Human Nutrition	20	21	31	58	682	1,953	133
Lower Division	3	7	48	17	336	954	64
Upper Division	11	11	26	35	304	908	61
Graduate Level	6	3	9	6	42	91	8
Molec Biosci/Biosys Engr	21	15	21	35	383	1,275	92
Upper Division	9	8	33	22	272	876	59
Graduate Level	12	7	7	13	111	399	33
Bioengineering	10	9	12	21	107	296	21
Upper Division	5	5	17	13	86	236	16
Graduate Level	5	4	5	8	21	60	5
Molecular Biosci & Bioengr	11	6	34	14	276	979	71
Upper Division	4	3	60	9	186	640	43
Graduate Level	7	3	9	5	90	339	28
Nat Res & Environ Mgmt	18	16	30	44	514	1,468	103
Lower Division	3	4	70	12	278	834	56
Upper Division	6	5	24	15	119	355	24
Graduate Level	9	7	12	17	117	279	23
COURSE OFFERING	COURSES	CLASSES		SEMESTER HOURS	STUDENT REGIS	STUDENT SEM HRS	COURSE FTE
		No.	Avg Size				
Natural Res & Environmtl Mgt	18	16	30	44	514	1,468	103
Lower Division	3	4	70	12	278	834	56
Upper Division	6	5	24	15	119	355	24
Graduate Level	9	7	12	17	117	279	23
Plant & Environ Protectn Sci	13	11	11	16	154	375	27
Upper Division	5	4	21	11	88	257	17
Graduate Level	8	7	6	5	66	118	10
Plant & Environmtl Protect Sci	13	11	11	16	154	375	27
Upper Division	5	4	21	11	88	257	17
Graduate Level	8	7	6	5	66	118	10
Trop Plant & Soil Sci	20	15	10	39	181	478	33
Lower Division	3	3	16	6	49	110	7
Upper Division	10	9	11	25	104	296	20
Graduate Level	7	3	4	8	28	72	6
Tropical Plant & Soil Sciences	20	15	10	39	181	478	33
Lower Division	3	3	16	6	49	110	7
Upper Division	10	9	11	25	104	296	20
Graduate Level	7	3	4	8	28	72	6
School of Medicine	191	207	16	488	3,373	12,523	985
Lower Division	7	14	58	24	811	1,851	123
Upper Division	18	22	28	54	617	1,694	113
Graduate Level	166	171	11	410	1,945	8,978	749
Anatomy, Biochem, Physl, Repr Bio	16	26	42	49	1,110	2,668	182
Lower Division	4	11	61	17	676	1,470	98
Upper Division	3	8	45	17	358	973	65
Graduate Level	9	7	8	15	76	225	19
Anatomy	2	1	14	6	26	117	10
Graduate Level	2	1	14	6	26	117	10
Biochemistry	2	1	11	1	12	12	1
Upper Division	1				1	1	
Graduate Level	1	1	11	1	11	11	1
Physiology	11	22	48	40	1,068	2,535	171
Lower Division	4	11	61	17	676	1,470	98
Upper Division	2	8	45	17	357	972	65
Graduate Level	5	3	9	6	35	93	8

Reproductive Biology	1	2	2	2	4	4	
Graduate Level	1	2	2	2	4	4	
Biomedical Science	13	11	14	14	170	292	24
Graduate Level	13	11	14	14	170	292	24
Cell and Molecular Biology	11	17	7	42	140	402	32
Upper Division	2	1	26	3	28	80	5
Graduate Level	9	16	5	39	112	322	27
Family Medicine & Comm Health	7	7	7	20	50	402	34
Graduate Level	7	7	7	20	50	402	34
Geriatric Medicine	3	3	13	8	38	212	18
Graduate Level	3	3	13	8	38	212	18
Medical Education	15	14	38	49	540	2,733	228
Graduate Level	15	14	38	49	540	2,733	228
Medical Technology	10	10	11	48	113	423	31
Lower Division	2	2	12	4	24	48	3
COURSE OFFERING	COURSES	CLASSES		SEMESTER HOURS	STUDENT REGIS	STUDENT SEM HRS	COURSE FTE
		No.	Avg Size				
Upper Division	7	7	12	16	82	179	12
Graduate Level	1	1	7	28	7	196	16
Medicine	16	15	10	27	152	1,121	93
Graduate Level	16	15	10	27	152	1,121	93
Native Hawaiian Health	4	4	8	20	31	191	16
Graduate Level	4	4	8	20	31	191	16
Obstetrics & Gynecology	5	5	10	21	51	348	29
Graduate Level	5	5	10	21	51	348	29
Pathology	4	4	4	1	17	67	6
Graduate Level	4	4	4	1	17	67	6
Pediatrics	8	8	6	15	45	345	29
Graduate Level	8	8	6	15	45	345	29
Psychiatry	8	8	6	15	44	317	26
Graduate Level	8	8	6	15	44	317	26
Public Health	23	24	10	66	263	713	59
Graduate Level	23	24	10	66	263	713	59
Speech Pathology & Audiology	16	23	10	54	231	670	48
Upper Division	6	6	25	18	149	462	31
Graduate Level	10	17	5	36	82	208	17
Surgery	17	17	10	21	165	1,086	91
Graduate Level	17	17	10	21	165	1,086	91
Trop Med, Med Micr & Pharmacology	15	11	16	18	213	533	39
Lower Division	1	1	111	3	111	333	22
Graduate Level	14	10	6	15	102	200	17
Pharmacology	3	2	61	6	123	367	25
Lower Division	1	1	111	3	111	333	22
Graduate Level	2	1	11	3	12	34	3
Tropical Med & Medcl Micro	12	9	6	12	90	166	14
Graduate Level	12	9	6	12	90	166	14
School of Nursing & Dental Hygiene	82	171	13	379	2,227	5,436	383
Lower Division	6	13	9	18	120	200	13
Upper Division	45	103	17	217	1,706	3,947	263
Graduate Level	31	55	7	144	401	1,289	107
Dental Hygiene	22	54	8	65	448	654	43
Lower Division	6	13	9	18	120	200	13
Upper Division	16	41	8	47	328	454	30
Nursing	60	117	15	314	1,779	4,782	340
Upper Division	29	62	22	170	1,378	3,493	233
Graduate Level	31	55	7	144	401	1,289	107
School of Social Work	36	57	17	143	1,011	3,044	243
Lower Division	1	1	33	3	33	99	7
Upper Division	7	11	18	34	194	608	41
Graduate Level	28	45	17	106	784	2,337	195
Social Work	36	57	17	143	1,011	3,044	243
Lower Division	1	1	33	3	33	99	7
Upper Division	7	11	18	34	194	608	41

Graduate Level	28	45	17	106	784	2,337	195
School of Law	63	76	20	202	1,533	4,626	385
Graduate Level	63	76	20	202	1,533	4,626	385
Environmental Law	3	3	14	7	41	107	9
COURSE OFFERING	COURSES	CLASSES		SEMESTER HOURS	STUDENT REGIS	STUDENT SEM HRS	COURSE FTE
		No.	Avg Size				
Graduate Level	3	3	14	7	41	107	9
Journal and Team Credits	5	5	11	5	53	53	4
Graduate Level	5	5	11	5	53	53	4
Law	45	58	22	167	1,297	4,110	343
Graduate Level	45	58	22	167	1,297	4,110	343
LLM (Master of Law)	1	1	13	3	13	39	3
Graduate Level	1	1	13	3	13	39	3
Pacific and Asian Law	6	6	16	15	93	257	21
Graduate Level	6	6	16	15	93	257	21
Ulu Lehua	3	3	12	5	36	60	5
Graduate Level	3	3	12	5	36	60	5
Military Studies	16			42	249	523	34
Lower Division	9			12	94	137	9
Upper Division	7			30	155	386	25
Aerospace Studies	9			10	122	191	12
Lower Division	5			3	34	51	3
Upper Division	4			7	88	140	9
Military Science & Leadership	7			32	127	332	22
Lower Division	4			9	60	86	6
Upper Division	3			23	67	246	16

1/ Number of classes excludes classes numbered -99 (Individual Instruction), 700 (Thesis Research), and 800 (Dissertation Research). Also excludes Aerospace Studies and Military Science classes.
2/ Languages and Literatures of Europe and the Americas formerly called European Languages and Literature; name change effective Fall 2000.
3/ Second Language Studies formerly called English as a Second Language; name change effective July 2000.
4/ Departments of Communication and Journalism were merged under the School of Communications as of June 2000.
5/ Ocean and Resources Engineering formerly called Ocean Engineering; name change effective Spring 2000.
6/ Information Technology Management formerly called Decision Sciences; name change effective Fall 2000.
7/ In Fall 2002, the Department of Teacher Education and Curriculum Studies (TECS) was reorganized into two new units: The Institute for Teacher Education (ITE) and Curriculum Studies (EDCS). New course alphas, EDCS and ITE, were added in Fall 2003.
8/ Civil and Environmental Engineering formerly called Civil Engineering; name change effective Fall 2002.
9/ College of Trop Ag & Hum Resources was reorganized in 1999-2000.
10/ Apparel, Product, Design & Merchandising formerly called Textiles and Clothing; name change effective Fall 2001.
11/ School of Public Health was consolidated into School of Medicine effective Fall 2000.
12/ The departments of Anatomy and Reproductive Biology, Biochemistry and Biophysics, and Physiology were merged into the Department of Anatomy, Biochemistry, Physiology and Reproductive Biology effective November 2003.
13/ Cell and Molecular Biology formerly called Genetics and Molecular Biology; name change effective Spring 2001.
14/ The departments of Tropical Medicine, Medical Microbiology and Pharmacology were merged into the Department of Tropical Medicine, Medical Microbiology and Pharmacology effective November 2003.
15/ School of Nursing and Dental Hygiene formerly called School of Nursing; name change effective July 2000.
16/ Creation of the Hawai`inuiakea School of Hawaiian Knowledge and renaming of the School of Hawaiian, Asian and Pacific Studies to the School of Pacific and Asian Studies, and the Department of Hawaiian and Indo-Pacific Languages and Literature to the Department of Indo-Pacific Languages and Literature at the University of Hawai`i at Manoa, approved by Board of Regents effective July 1, 2007.
17/ Effective July 2008, the School of Medicine was reorganized. The Department of Allied Medical Sciences was reorganized into two separate departments, the Department of Medical Technology and Department of Speech Pathology and Audiology. The Department of Speech Pathology and Audiology was renamed to Department of Communication Sciences and Disorders.

SERIES: Course Registration Report
SOURCE: Banner Operational Data Store (ODS), IRO_SOCAD, IRO_SOCEX

University of Hawai`i, Institutional Research Office

© 2005-2008 University of Hawai`i

Table 2
Course Registration Summary, By Course Level
University of Hawai'i at Manoa
Fall 2005 to Fall 2008

Course Level	COURSES	CLASSES	SEMESTER HOURS	STUDENT REGIS	STUDENT SEM HRS
Fall 2005	2,591	4,867	9,643	82,627	236,333
000-099	9	26	69	424	1,498
100-199	212	705	1,664	26,096	69,058
200-299	244	462	1,264	11,942	35,250
300-399	556	879	2,169	19,737	57,728
400-499	543	798	1,867	10,857	30,858
500-599	163	182	437	3,022	12,040
600-800	864	1,815	2,173	10,549	29,901
Fall 2006	2,643	4,986	9,805	80,605	230,778
000-099	9	24	63	359	1,227
100-199	213	699	1,638	24,706	64,957
200-299	232	467	1,283	11,949	35,238
300-399	581	946	2,304	19,973	58,214
400-499	554	774	1,795	10,265	29,036
500-599	182	196	462	2,943	12,132
600-800	872	1,880	2,260	10,410	29,974
Fall 2007	2,646	5,126	10,102	79,735	228,057
000-099	9	29	78	406	1,606
100-199	216	688	1,610	24,140	63,559
200-299	228	455	1,241	11,266	33,001
300-399	594	956	2,341	19,928	57,855
400-499	567	819	1,926	10,615	29,887
500-599	169	188	535	2,878	12,268
600-800	863	1,991	2,371	10,502	29,881
Fall 2008	2,718	5,219	10,302.5	79,717	228,420
000-099	9	33	90	375	1,506
100-199	220	697	1,646	24,480	64,620
200-299	228	456	1,247	10,717	31,512
300-399	593	953	2,408	19,179	56,000
400-499	569	789	1,872	10,696	29,971
500-599	203	245	659	3,431	14,145
600-800	896	2,046	2,380.5	10,839	30,666

1/ Number of classes includes courses numbered -99 (Individual Instruction), 700 (Thesis Research), and 800 (Dissertation Research).

SERIES: Course Registration Report
SOURCE: Banner Operational Data Store (ODS), IRO_SOCAD, IRO_SOCEX

University of Hawai`i, Institutional Research Office

© 2005-2008 University of Hawai`i

Table 3
Student Semester Hours (SSH) and Course FTE
University of Hawai'i at Manoa
Fall 2005 to Fall 2008

College and Level	Fall 2005			Fall 2006			Fall 2007			Fall 2008		
	SSH		COURSE	SSH		COURSE	SSH		COURSE	SSH		COURSE
	No.	% Chg	FTE	No.	% Chg	FTE	No.	% Chg	FTE	No.	% Chg	FTE
TOTAL	236,333		16,451	230,778	-2	16,098	228,057	-1	15,906	228,420	<1	15,982
Lower Division	105,806		7,055	101,422	-4	6,760	98,166	-3	6,544	97,638	-1	6,513
Upper Division	88,586		5,898	87,250	-2	5,820	87,742	1	5,844	85,971	-2	5,733
Graduate Level	41,941		3,498	42,106	<1	3,518	42,149	<1	3,518	44,811	6	3,736
College of Arts & Sciences	143,068		9,746	137,779	-4	9,396	131,524	-5	8,961	131,354	(<1)	8,943
Lower Division	84,947		5,663	80,597	-5	5,372	76,074	-6	5,073	76,172	<1	5,081
Upper Division	45,636		3,039	44,918	-2	2,997	44,055	-2	2,935	44,067	<1	2,936
Graduate Level	12,485		1,044	12,264	-2	1,027	11,395	-7	953	11,115	-2	926
Arts & Humanities	32,560		2,203	31,095	-4	2,106	30,131	-3	2,037	29,676	-2	2,011
Lower Division	18,868		1,258	17,848	-5	1,189	16,245	-9	1,082	15,825	-3	1,056
Upper Division	11,759		784	11,331	-4	756	12,099	7	806	11,911	-2	794
Graduate Level	1,933		161	1,916	-1	161	1,787	-7	149	1,940	9	161
Lang, Ling & Lit	35,886		2,437	33,966	-5	2,309	31,666	-7	2,153	31,851	1	2,161
Lower Division	21,946		1,463	20,354	-7	1,355	18,406	-10	1,228	19,440	6	1,297
Upper Division	11,281		751	11,077	-2	741	10,827	-2	721	10,295	-5	686
Graduate Level	2,659		223	2,535	-5	213	2,433	-4	204	2,116	-13	178
Natural Sciences	34,022		2,320	33,089	-3	2,260	32,399	-2	2,205	32,778	1	2,230
Lower Division	25,387		1,693	24,481	-4	1,633	24,214	-1	1,615	24,271	<1	1,619
Upper Division	5,452		362	5,414	-1	360	5,578	3	373	5,787	4	385
Graduate Level	3,183		265	3,194	<1	267	2,607	-18	217	2,720	4	226
Social Sciences	39,305		2,698	38,557	-2	2,648	35,747	-7	2,457	35,699	(<1)	2,449
Lower Division	18,081		1,205	17,498	-3	1,167	16,351	-7	1,091	15,830	-3	1,055
Upper Division	16,642		1,109	16,534	-1	1,103	15,015	-9	999	15,661	4	1,044
Graduate Level	4,582		384	4,525	-1	378	4,381	-3	367	4,208	-4	350
Other Arts & Sciences	1,295		88	1,072	-17	73	1,581	47	109	1,350	-15	92
Lower Division	665		44	416	-37	28	858	106	57	806	-6	54
Upper Division	502		33	562	12	37	536	-5	36	413	-23	27
Graduate Level	128		11	94	-27	8	187	99	16	131	-30	11
Hawai`inuiakea Sch Hawn Knowledge							7,452		504	7,238	-3	488
Lower Division							5,538		369	5,610	1	374
Upper Division							1,500		100	1,332	-11	89
Graduate Level							414		35	296	-29	25
School of Hawn, Asian, Pac St	5,606		385	6,253	12	426						
Lower Division	3,524		236	4,160	18	277						
Upper Division	1,481		99	1,519	3	101						
Graduate Level	601		50	574	-4	48						
Schl of Pacific & Asian Studies							1,551		109	1,424	-8	99
Lower Division							447		30	544	22	36
Upper Division							772		51	561	-27	37
Graduate Level							332		28	319	-4	26
School of Ocean Earth Sci Tech	4,410		317	4,230	-4	305	4,322	2	311	4,091	-5	295
Lower Division	2,059		138	1,911	-7	127	1,943	2	129	2,011	3	135
Upper Division	992		66	924	-7	62	939	2	62	845	-10	57
Graduate Level	1,359		113	1,395	3	116	1,440	3	120	1,235	-14	103
School of Architecture	2,668		190	2,626	-2	187	2,683	2	196	2,990	11	226
Lower Division	988		66	963	-3	64	833	-13	56	758	-9	51
Upper Division	990		66	937	-5	62	843	-10	56	683	-19	46
Graduate Level	690		58	726	5	61	1,007	39	84	1,549	54	129
College of Business Admin	17,565		1,237	16,353	-7	1,156	15,842	-3	1,108	16,533	4	1,171
Lower Division	2,743		182	2,781	1	185	2,784	<1	185	2,599	-7	173
Upper Division	10,730		714	9,644	-10	643	9,818	2	653	9,870	1	659
Graduate Level	4,092		341	3,928	-4	328	3,240	-18	270	4,064	25	339

School of Travel Ind Mgt	3,218		217	3,391	5	228	3,632	7	243	2,874	-21	194
Lower Division	897		60	678	-24	45	771	14	51	578	-25	39
Upper Division	2,178		145	2,589	19	173	2,760	7	184	2,193	-21	146
Graduate Level	143		12	124	-13	10	101	-19	8	103	2	9
College of Education	19,696		1,400	18,895	-4	1,355	18,416	-3	1,334	18,071	-2	1,321
Lower Division	2,434		162	2,314	-5	154	2,175	-6	145	2,197	1	146
Upper Division	12,032		802	10,907	-9	727	9,902	-9	660	8,997	-9	601
Graduate Level	5,230		436	5,674	8	474	6,339	12	529	6,877	8	574
College of Engineering	5,722		394	6,433	12	444	6,504	1	450	6,223	-4	430
Lower Division	1,578		105	1,532	-3	102	1,135	-26	76	918	-19	62
Upper Division	3,295		219	4,033	22	269	4,465	11	299	4,433	-1	295
Graduate Level	849		70	868	2	73	904	4	75	872	-4	73
College of Trop Ag & Hum Res	11,578		791	11,671	1	797	11,952	2	816	11,470	-4	785
Lower Division	4,390		293	4,201	-4	281	4,241	1	282	3,964	-7	264
Upper Division	5,954		396	6,415	8	428	6,543	2	435	6,355	-3	425
Graduate Level	1,234		102	1,055	-15	88	1,168	11	99	1,151	-1	96
School of Medicine	11,335		889	11,142	-2	878	11,805	6	930	12,523	6	985
Lower Division	1,742		116	1,748	<1	117	1,675	-4	112	1,851	11	123
Upper Division	1,490		98	1,388	-7	93	1,481	7	98	1,694	14	113
Graduate Level	8,103		675	8,006	-1	668	8,649	8	720	8,978	4	749
School of Nursing & Dental Hygiene	4,048		281	4,243	5	294	4,911	16	342	5,436	11	383
Lower Division	220		15	250	14	17	210	-16	14	200	-5	13
Upper Division	3,210		214	3,335	4	222	3,839	15	256	3,947	3	263
Graduate Level	618		52	658	6	55	862	31	72	1,289	50	107
School of Social Work	2,231		178	2,654	19	214	2,748	4	219	3,044	11	243
Lower Division	120		8	99	-18	7	156	58	10	99	-37	7
Upper Division	413		28	359	-13	24	447	25	30	608	36	41
Graduate Level	1,698		142	2,196	29	183	2,145	-2	179	2,337	9	195
School of Law	4,839		403	4,638	-4	387	4,153	-10	346	4,626	11	385
Graduate Level	4,839		403	4,638	-4	387	4,153	-10	346	4,626	11	385
Military Studies	349		23	470	35	31	562	20	37	523	-7	34
Lower Division	164		11	188	15	12	184	-2	12	137	-26	9
Upper Division	185		12	282	52	19	378	34	25	386	2	25

1/ Percent change between -.49 and 0 is noted as (<1). Percent change between -.9 and -.5 is rounded to -1.
2/ School of Public Health was consolidated into School of Medicine effective Fall 2000.
3/ School of Nursing and Dental Hygiene formerly called School of Nursing; name change effective July 2000.
4/ Creation of the Hawai`inuiakea School of Hawaiian Knowledge and renaming of the School of Hawaiian, Asian and Pacific Studies to the School of Pacific and Asian Studies, and the Department of Hawaiian and Indo-Pacific Languages and Literature to the Department of Indo-Pacific Languages and Literature at the University of Hawai`i at Manoa, approved by Board of Regents effective July 1, 2007.

SERIES: Course Registration Report
SOURCE: Banner Operational Data Store (ODS), IRO_SOCAD

University of Hawai`i, Institutional Research Office

© 2005-2008 University of Hawai`i

Table 4
Number of Classes and Average Class Size
University of Hawai'i at Manoa
Fall 2005 to Fall 2008

College and Level	Fall 2005			Fall 2006			Fall 2007			Fall 2008		
	Classes		Avg	Classes		Avg	Classes		Avg	Classes		Avg
	No.	%Chg	Size	No.	%Chg	Size	No.	%Chg	Size	No.	%Chg	Size
TOTAL	3,691		22	3,740	1	21	3,835	3	20	3,944	3	20
Lower Division	1,176		33	1,174	(<1)	31	1,160	-1	31	1,172	1	30
Upper Division	1,483		20	1,501	1	20	1,557	4	19	1,554	(<1)	19
Graduate Level	1,032		11	1,065	3	11	1,118	5	10	1,218	9	10
College of Arts & Sciences	2,070		24	2,111	2	22	2,076	-2	22	2,135	3	21
Lower Division	941		32	926	-2	31	893	-4	30	907	2	30
Upper Division	729		22	764	5	20	776	2	19	798	3	19
Graduate Level	400		9	421	5	8	407	-3	7	430	6	7
Arts & Humanities	502		23	516	3	22	522	1	21	531	2	20
Lower Division	200		33	199	-0	32	191	-4	30	189	-1	30
Upper Division	210		21	220	5	20	246	12	19	240	-2	19
Graduate Level	92		6	97	5	5	85	-12	6	102	20	5
Lang, Ling & Lit	682		16	662	-3	16	641	-3	16	663	3	15
Lower Division	368		18	357	-3	18	333	-7	17	353	6	17
Upper Division	226		16	234	4	15	229	-2	15	230	<1	14
Graduate Level	88		9	71	-19	10	79	11	9	80	1	7
Natural Sciences	402		32	446	11	28	428	-4	28	431	1	28
Lower Division	236		42	235	(<1)	40	241	3	39	241	0	39
Upper Division	89		22	107	20	19	100	-7	20	103	3	21
Graduate Level	77		11	104	35	8	87	-16	7	87	0	7
Social Sciences	430		30	438	2	28	423	-3	27	449	6	26
Lower Division	101		61	103	2	57	86	-17	64	80	-7	67
Upper Division	189		29	189	0	28	186	-2	26	212	14	24
Graduate Level	140		9	146	4	8	151	3	8	157	4	7
Other Arts & Sciences	54		12	49	-9	12	62	27	12	61	-2	11
Lower Division	36		12	32	-11	11	42	31	12	44	5	11
Upper Division	15		10	14	-7	13	15	7	11	13	-13	10
Graduate Level	3		24	3	0	18	5	67	17	4	-20	16
Hawai`inuiakea Sch Hawn Knowledge							108		21	111	3	20
Lower Division							65		26	69	6	25
Upper Division							34		14	33	-3	13
Graduate Level							9		13	9	0	8
School of Hawn, Asian, Pac St	81		22	84	4	23						
Lower Division	37		29	41	11	33						
Upper Division	25		19	24	-4	20						
Graduate Level	19		9	19	0	8						
Schl of Pacific & Asian Studies							28		15	25	-11	16
Lower Division							1		55	2	100	53
Upper Division							14		19	11	-21	18
Graduate Level							13		7	12	-8	8
School of Ocean Earth Sci Tech	83		17	81	-2	16	83	2	16	74	-11	17
Lower Division	27		31	28	4	28	28	0	29	28	0	30
Upper Division	22		15	23	5	13	20	-13	15	19	-5	14
Graduate Level	34		7	30	-12	7	35	17	6	27	-23	6
School of Architecture	31		23	33	6	22	44	33	16	56	27	14
Lower Division	10		29	9	-10	31	9	0	27	5	-44	46
Upper Division	14		24	17	21	18	15	-12	19	11	-27	19
Graduate Level	7		14	7	0	18	20	186	9	40	100	9
College of Business Admin	188		31	200	6	27	193	-4	28	203	5	28
Lower Division	14		64	19	36	48	20	5	45	20	0	43
Upper Division	117		30	115	-2	28	116	1	29	112	-3	30
Graduate Level	57		25	66	16	19	57	-14	21	71	25	22
School of Travel Ind Mgt	29		40	28	-3	43	34	21	38	31	-9	33
Lower Division	3		122	3	0	93	3	0	107	3	0	81
Upper Division	21		35	20	-5	44	27	35	35	25	-7	30
Graduate Level	5		9	5	0	8	4	-20	7	3	-25	10

College of Education	508		15	506	(<1)	14	531	5	13	519	-2	13
Lower Division	70		29	73	4	28	73	0	26	64	-12	29
Upper Division	268		15	256	-4	14	258	1	13	237	-8	12
Graduate Level	170		9	177	4	10	200	13	9	218	9	9
College of Engineering	127		15	121	-5	18	125	3	17	116	-7	17
Lower Division	19		30	19	0	29	12	-37	29	15	25	20
Upper Division	75		15	73	-3	19	75	3	20	71	-5	21
Graduate Level	33		6	29	-12	7	38	31	5	30	-21	5
College of Trop Ag & Hum Res	151		25	150	-1	25	157	5	25	163	4	23
Lower Division	29		50	30	3	47	29	-3	49	31	7	43
Upper Division	91		22	94	3	22	98	4	22	101	3	21
Graduate Level	31		10	26	-16	9	30	15	10	31	3	9
School of Medicine	176		16	179	2	16	187	4	16	207	11	16
Lower Division	12		62	12	0	63	12	0	60	14	17	58
Upper Division	17		29	15	-12	32	18	20	29	22	22	28
Graduate Level	147		11	152	3	11	157	3	12	171	9	11
School of Nursing & Dental Hygiene	134		13	130	-3	14	155	19	13	171	10	13
Lower Division	13		10	13	0	12	13	0	10	13	0	9
Upper Division	97		14	93	-4	16	96	3	17	103	7	17
Graduate Level	24		8	24	0	9	46	92	6	55	20	7
School of Social Work	44		17	48	9	18	51	6	18	57	12	17
Lower Division	1		40	1	0	33	2	100	26	1	-50	33
Upper Division	7		18	7	0	16	10	43	14	11	10	18
Graduate Level	36		16	40	11	18	39	-2	18	45	15	17
School of Law	69		25	69	0	23	63	-9	22	76	21	20
Graduate Level	69		25	69	0	23	63	-9	22	76	21	20

1/ Excludes courses numbered -99 (Individual Instruction), 700 (Thesis Research) and 800 (Dissertation Research). Also excludes Aerospace Studies and Military Science courses.
2/ Percent change between -.49 and 0 is noted as (<1). Percent change between -.9 and -.5 is rounded to -1.
3/ School of Public Health was consolidated into School of Medicine effective Fall 2000.
4/ School of Nursing and Dental Hygiene formerly called School of Nursing; name change effective July 2000.
5/ Creation of the Hawai`inuiakea School of Hawaiian Knowledge and renaming of the School of Hawaiian, Asian and Pacific Studies to the School of Pacific and Asian Studies, and the Department of Hawaiian and Indo-Pacific Languages and Literature to the Department of Indo-Pacific Languages and Literature at the University of Hawai`i at Manoa, approved by Board of Regents effective July 1, 2007.

SERIES: Course Registration Report
SOURCE: Banner Operational Data Store (ODS), IRO_SOCAD

University of Hawai`i, Institutional Research Office

© 2005-2008 University of Hawai`i