COURSE REGISTRATION REPORT

UNIVERSITY OF HAWAIʻI

FALL 2000

Institutional Research Office

University of Hawaii

January 2001

File Reference: Management and Planning Support Folder, Courses

Reports available online at: http://www.hawaii.edu/iro/maps.htm

University of Hawai‘i System - Fall Semesters

Figure 1
Number of Classes

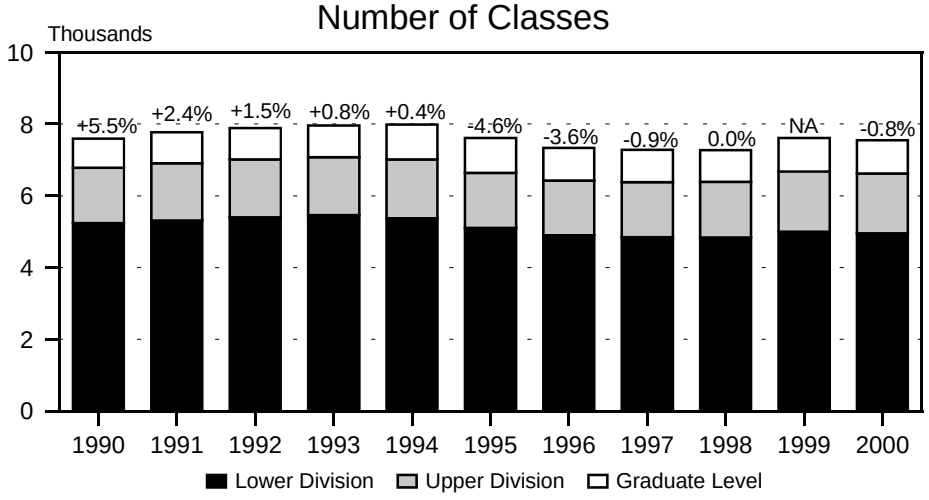

Figure 2
Student Registrations

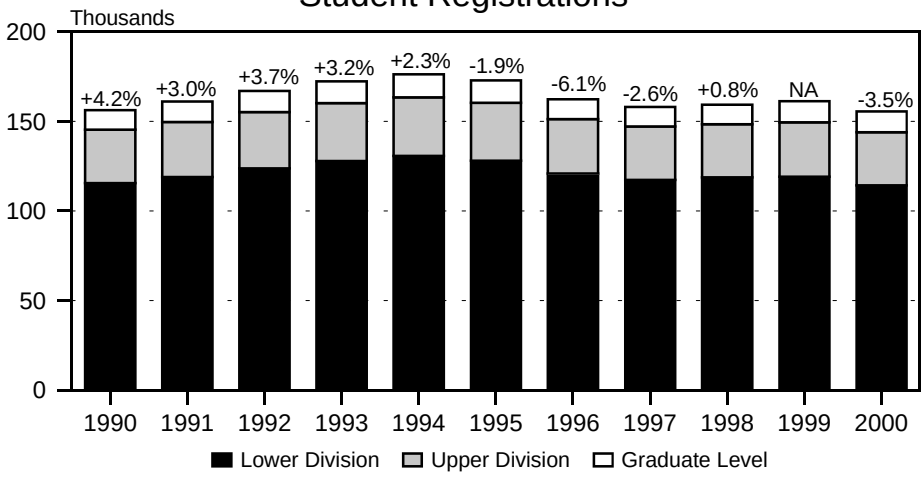

Figure 3
Student Semester Hours (SSH)

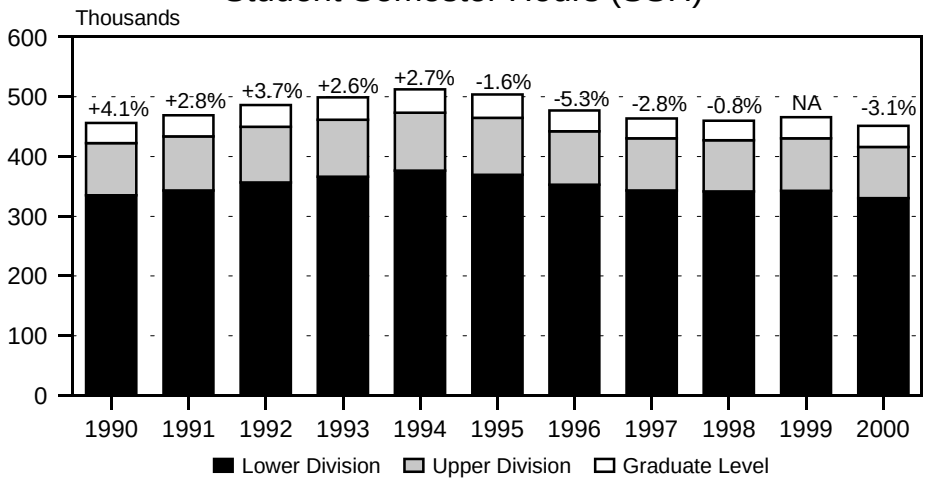

Figure 4
Course FTE

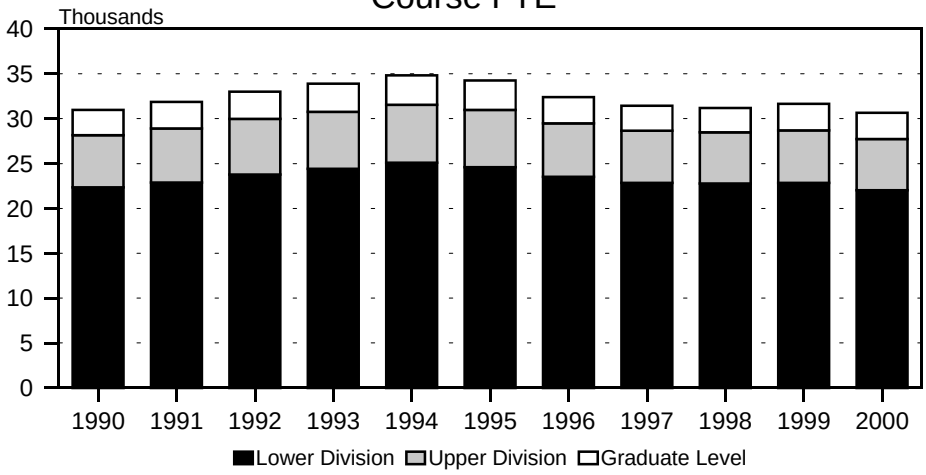

Figure 5
Average Class Size

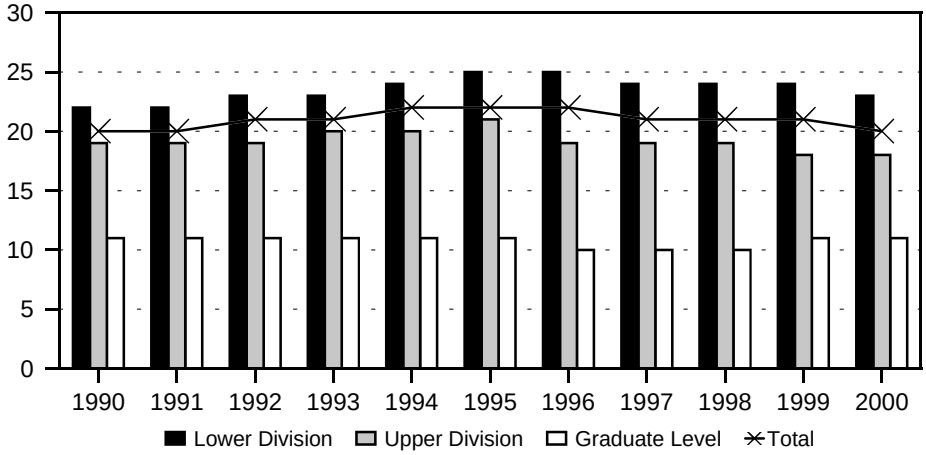

Figure 6
Average Class Size, by Unit

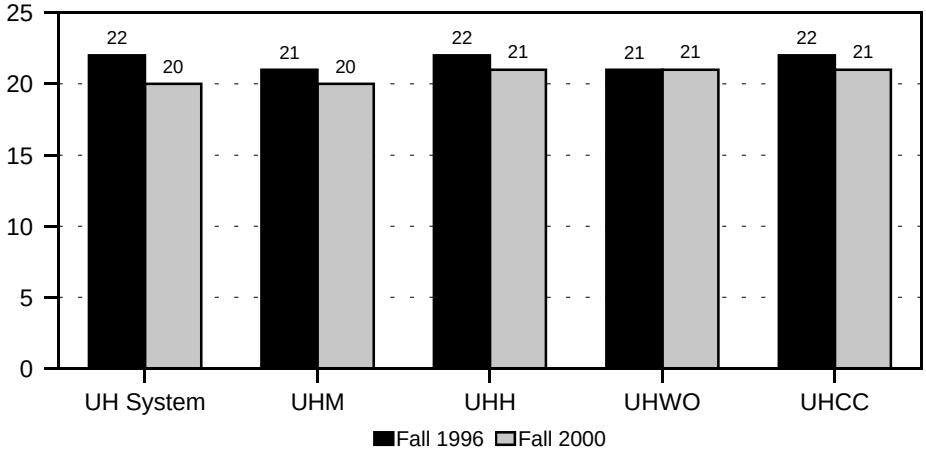

TABLE 1
COURSE REGISTRATION SUMMARY BY CAMPUS
UNIVERSITY OF HAWAIʻI
FALL 2000

CAMPUS AND LEVEL	COURSES	CLASSES * No.	CLASSES * Avg Size	SEMESTER HOURS	STUDENT REGIS	STUDENT SEM HRS	COURSE FTE
TOTAL	4,772	7,550	20	21,539	155,548	451,235	30,667
Lower Division	2,510	4,959	23	14,418	114,242	330,172	22,008
Upper Division	1,351	1,661	18	4,687	29,814	85,884	5,720
Graduate Level	911	930	11	2,434	11,492	35,179	2,939
UH AT MANOA	2,329	3,299	20	8,818	67,045	191,238	13,337
Lower Division	412	1,059	30	2,734	32,049	88,635	5,908
Upper Division	1,009	1,312	18	3,654	23,549	67,516	4,498
Graduate Level	908	928	11	2,430	11,447	35,087	2,931
UH AT HILO	444	575	21	1,590	12,214	34,512	2,302
Lower Division	190	328	25	869	8,144	22,742	1,518
Upper Division	251	245	16	717	4,025	11,678	776
Graduate Level	3	2	22	4	45	92	8
UH - WEST OʻAHU	91	104	21	316	2,240	6,690	446
COMMUNITY COLLEGES	1,908	3,572	21	10,815	74,049	218,795	14,582
Hawaiʻi	245	425	17	1,288	7,244	21,475	1,429
Honolulu	381	624	22	2,009	14,085	40,831	2,722
Kapiʻolani	379	896	23	2,757	20,300	61,783	4,117
Kauaʻi	164	207	15	634	3,115	9,161	611
Leeward	314	796	21	2,350	16,782	50,086	3,340
Maui	288	413	19	1,180	8,001	22,417	1,493
Windward	137	211	21	597	4,522	13,042	870

* Excludes classes numbered *93 (Cooperative Education), *99 (Individual Instruction), 486 (Senior Project, WO), 490 (Practicum, WO), 700 (Thesis Research), and 800 (Dissertation Research).

TABLE 2
STUDENT SEMESTER HOURS (SSH) AND COURSE FTE
UNIVERSITY OF HAWAI'I
FALL 1996 TO FALL 2000

COLLEGE AND LEVEL	FALL 1996			FALL 1997			FALL 1998			FALL 1999 1/			FALL 2000		
	SSH No.	SSH %C	COURSE FTE	SSH No.	SSH %C	COURSE FTE	SSH No.	SSH %C	COURSE FTE	SSH No.	SSH %C	COURSE FTE	SSH No.	SSH %C	COURSE FTE
TOTAL	477,226	-5	32,403	463,648	-3	31,450	459,996	-1	31,202	465,818	NA	31,659	451,235	-3	30,667
Lower Division	352,853	-4	23,522	343,026	-3	22,850	341,609	0	22,763	342,516		22,834	330,172	-4	22,008
Upper Division	89,455	-6	5,963	87,229	-2	5,815	85,616	-2	5,704	87,711		5,851	85,884	-2	5,720
Graduate Level	34,918	-11	2,918	33,393	-4	2,785	32,771	-2	2,735	35,591		2,974	35,179	-1	2,939
UH AT MANOA	204,654	-8	14,234	197,732	-3	13,734	192,858	-2	13,400	195,650	NA	13,643	191,238	-2	13,337
Lower Division	96,739	-8	6,452	94,147	-3	6,270	91,704	-3	6,109	90,431		6,027	88,635	-2	5,908
Upper Division	72,997	-6	4,864	70,199	-4	4,680	68,443	-3	4,561	69,712		4,650	67,516	-3	4,498
Graduate Level	34,918	-11	2,918	33,386	-4	2,784	32,711	-2	2,730	35,507		2,966	35,087	-1	2,931
UH AT HILO	33,373	-2	2,223	32,349	-3	2,155	32,915	2	2,192	33,555	NA	2,238	34,512	3	2,302
Lower Division	22,722	1	1,512	21,199	-7	1,412	22,077	4	1,470	22,095		1,471	22,742	3	1,518
Upper Division	10,651	-8	711	11,143	5	742	10,778	-3	717	11,376		759	11,678	3	776
Graduate Level				7		1	60	757	5	84		8	92	10	8
UH - WEST O'AHU	5,807	-10	388	5,887	1	393	6,395	9	426	6,623	4	442	6,690	1	446
COMMUNITY COLLEGES	233,392	-3	15,558	227,680	-2	15,168	227,828	0	15,184	229,990	NA	15,336	218,795	-5	14,582
Hawai'i	25,760	-14	1,718	23,799	-8	1,584	23,893	0	1,596	23,447	-2	1,565	21,475	-8	1,429
Honolulu	36,948	-6	2,466	36,387	-2	2,426	38,361	5	2,554	42,742	NA	2,849	40,831	-4	2,722
Kapi'olani	65,021	3	4,332	63,929	-2	4,260	63,606	-1	4,239	64,968	2	4,333	61,783	-5	4,117
Kaua'i	12,469	-3	830	12,099	-3	803	10,505	-13	699	9,831	-6	654	9,161	-7	611
Leeward	55,472	-5	3,698	54,332	-2	3,621	54,163	0	3,613	51,898	-4	3,460	50,086	-3	3,340
Maui	24,132	4	1,607	23,788	-1	1,584	23,909	1	1,592	23,604	-1	1,576	22,417	-5	1,493
Windward	13,590	-6	907	13,346	-2	890	13,391	0	891	13,500	1	899	13,042	-3	870

1/ Beginning Fall 1999, data for the Manoa and Hilo campuses includes continuing education classes. Data for Honolulu Community College includes off-campus credit classes. Percentage changes for Fall 1999 are therefore not comparable with prior year.

TABLE 3
NUMBER OF CLASSES AND AVERAGE CLASS SIZE *
UNIVERSITY OF HAWAI'I
FALL 1996 TO FALL 2000

COLLEGE AND LEVEL	FALL 1996			FALL 1997			FALL 1998			FALL 1999 1/			FALL 2000		
	CLASSES No.	CLASSES % Chg	Avg Size	CLASSES No.	CLASSES % Chg	Avg Size	CLASSES No.	CLASSES % Chg	Avg Size	CLASSES No.	CLASSES % Chg	Avg Size	CLASSES No.	CLASSES % Chg	Avg Size
TOTAL	7,339	-3.6	22	7,276	-0.9	21	7,274	0.0	21	7,613	NA	21	7,550	-1	20
Lower Division	4,896	-4.1	25	4,843	-1.1	24	4,838	-0.1	24	5,005		24	4,959	-1	23
Upper Division	1,533	-0.4	19	1,536	0.2	19	1,550	0.9	19	1,666		18	1,661	0	18
Graduate Level	910	-6.6	10	897	-1.4	10	886	-1.2	10	942		11	930	-1	11
UH AT MANOA	3,241	-4.2	21	3,192	-1.5	21	3,139	-1.7	21	3,354	NA	20	3,299	-2	20
Lower Division	1,104	-6.0	31	1,081	-2.1	31	1,040	-3.8	32	1,079		30	1,059	-2	30
Upper Division	1,227	-0.6	20	1,214	-1.1	20	1,215	0.1	19	1,336		18	1,312	-2	18
Graduate Level	910	-6.6	10	897	-1.4	10	884	-1.4	10	939		11	928	-1	11
UH AT HILO	523	2.8	22	542	3.6	21	585	7.9	20	565	NA	21	575	2	21
Lower Division	307	4.1	27	310	1.0	25	338	9.0	24	326		24	328	1	25
Upper Division	216	0.9	16	232	7.4	16	245	5.6	15	236		16	245	4	16
UH - WEST O'AHU	90	-1.1	21	90	0.0	22	90	0.0	23	94	4.4	23	104	11	21
COMMUNITY COLLEGES	3,485	-4.1	22	3,452	-0.9	22	3,460	0.2	22	3,600	NA	22	3,572	-1	21
Hawai'i	425	-11.1	19	399	-6.1	19	405	1.5	19	407	0.5	19	425	4	17
Honolulu	536	-2.0	21	511	-4.7	22	518	1.4	27	632	NA	24	624	-1	22
Kapi'olani	875	-4.1	24	877	0.2	24	875	-0.2	24	907	3.7	24	896	-1	23
Kaua'i	229	-13.9	19	219	-4.4	18	211	-3.7	16	210	-0.5	16	207	-1	15
Leeward	810	-3.5	23	825	1.9	22	820	-0.6	22	815	-0.6	21	796	-2	21
Maui	400	8.1	22	409	2.3	21	427	4.4	20	419	-1.9	20	413	-1	19
Windward	210	-5.4	22	212	1.0	22	204	-3.8	23	210	2.9	22	211	0	21

* Number of classes and average class size exclude courses with catalog numbers *93 (Cooperative Education), *99 (Individual Instruction), 486 (Senior Project, WO), 490 (Practicum, WO), 700 (Thesis Research), and 800 (Dissertation Research).

1/ Beginning Fall 1999, data for the Manoa and Hilo campuses includes continuing education classes. Data for Honolulu Community College includes off-campus credit classes. Percentage changes for Fall 1999 are therefore not comparable with prior year.

Note: A correction was made to Fall 1991 number of classes data for Manoa.