COURSE REGISTRATION REPORT

UNIVERSITY OF HAWAI‘I

FALL 2006

Institutional Research Office

University of Hawai‘i

September 2008

File Reference: Management and Planning Support Folder, Courses

Reports available online at: http://www.hawaii.edu/iro/maps.htm

COURSE REGISTRATION REPORT
UNIVERSITY OF HAWAIʻI

University of Hawaiʻi - Fall Semesters

Figure 1	Number of Classes
Figure 2	Student Registrations
Figure 3	Student Semester Hours (SSH)
Figure 4	Course FTE
Figure 5	Average Class Size
Figure 6	Average Class Size, by Unit

Table 1	Course Registration Summary, By Campus
Table 2	Student Semester Hours (SSH) and Course FTE
Table 3	Number of Classes and Average Class Size

University of Hawai‘i System - Fall Semesters

Figure 1
Number of Classes

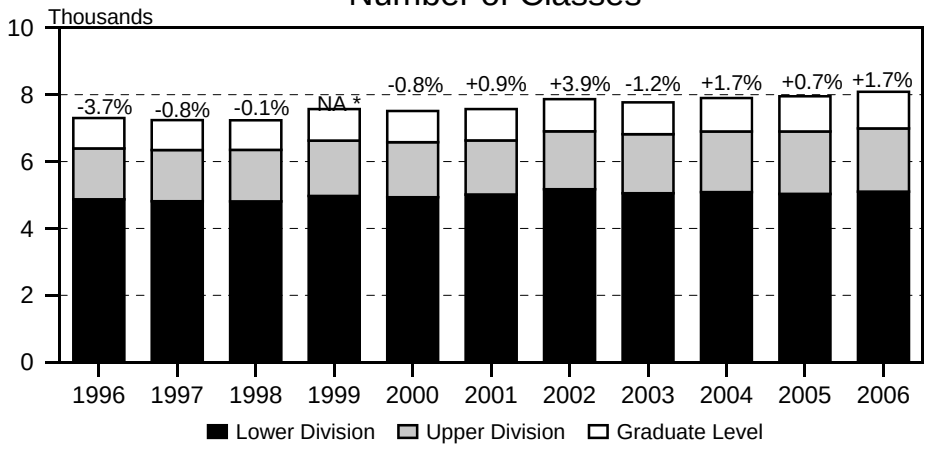

Figure 2
Student Registrations

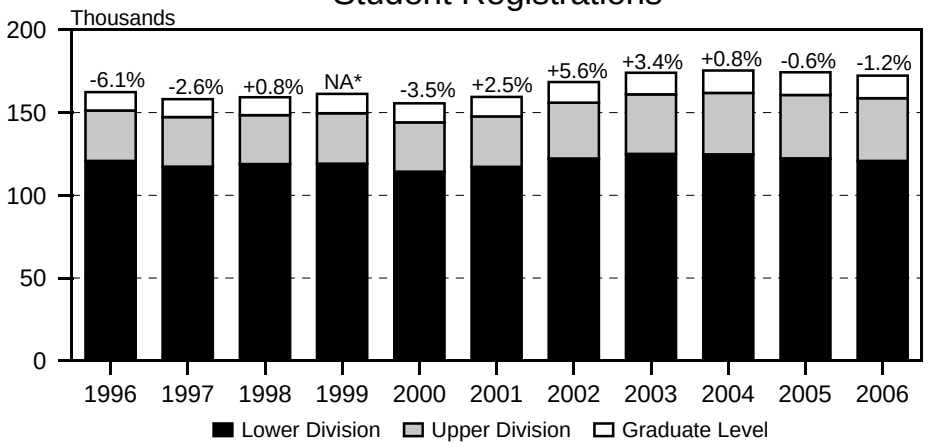

Figure 3
Student Semester Hours (SSH)

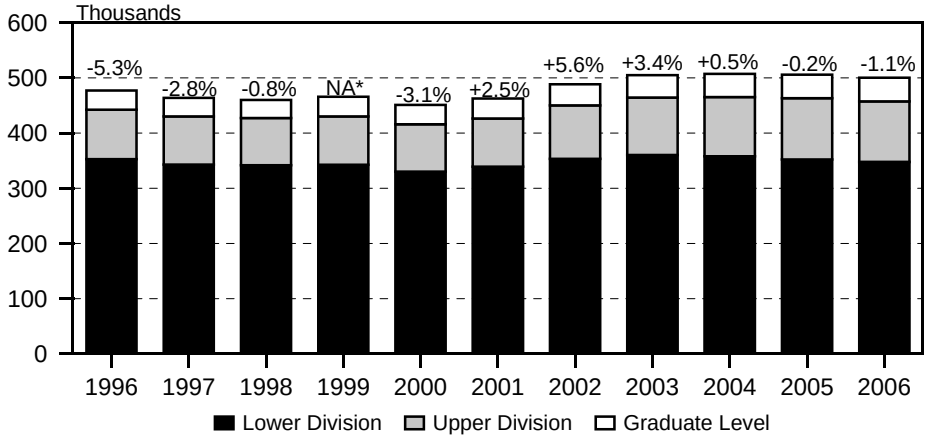

* Beginning Fall 1999, includes continuing education classes at Manoa and Hilo campuses and off-credit classes at the Honolulu Community College. Percentage changes for Fall 1999 are therefore not comparable with prior year.

SERIES: Course Registration Report
Universtiy of Hawai‘i, Institutional Research Office

Figure 4
Course FTE

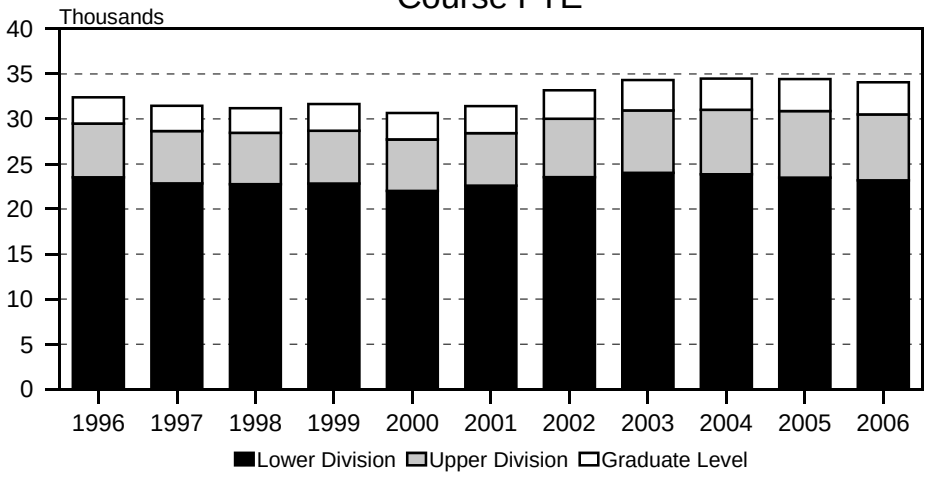

Figure 5
Average Class Size

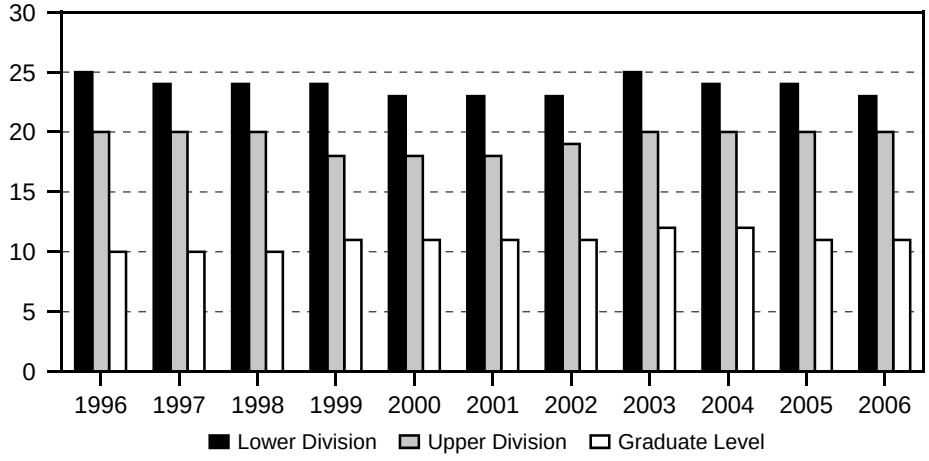

Figure 6
Average Class Size, by Unit

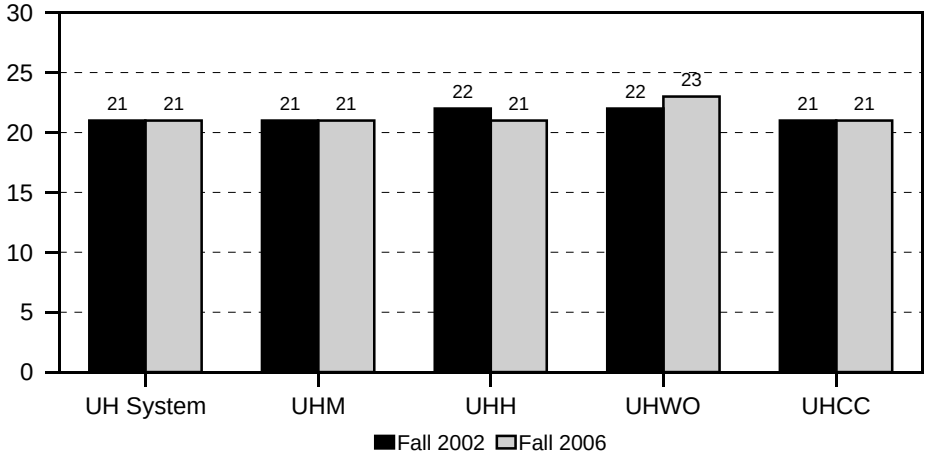

SERIES: Course Registration Report
Universtiy of Hawai‘i, Institutional Research Office

Table 1
Course Registration Summary, By Campus
University of Hawai'i
Fall 2006

CAMPUS AND LEVEL	COURSES	CLASSES		SEMESTER HOURS	STUDENT REGIS	STUDENT SEM HRS	COURSE FTE
		No.	Avg Size				
UH TOTAL	5,152	8,087	21	22,717.5	172,276	500,340	34,077
Lower Division	2,552	5,099	23	14,645.5	120,776	347,790	23,181
Upper Division	1,517	1,895	20	5,277	37,881	109,733	7,319
Graduate Level	1,083	1,093	11	2,795	13,619	42,817	3,577
UH MANOA	2,643	3,740	21	9,805	80,605	230,778	16,098
Lower Division	454	1,174	31	2,984	37,014	101,422	6,760
Upper Division	1,135	1,501	20	4,099	30,238	87,250	5,820
Graduate Level	1,054	1,065	11	2,722	13,353	42,106	3,518
UH HILO	530	732	21	2,083	15,328	43,714	2,922
Lower Division	225	424	23	1,181	9,971	28,185	1,876
Upper Division	276	280	18	829	5,091	14,818	987
Graduate Level	29	28	8	73	266	711	59
UH WEST O‘AHU	90	98	23	299	2,387	7,154	478
Upper Division	90	98	23	299	2,387	7,154	478
UH COMMUNITY COLLEGES	1,889	3,517	21	10,530.5	73,956	218,694	14,579
Lower Division	1,873	3,501	21	10,480.5	73,791	218,183	14,545
Upper Division	16	16	10	50	165	511	34
Hawai‘i	266	415	18	1,239	7,450	21,781	1,453
Lower Division	266	415	18	1,239	7,450	21,781	1,453
Honolulu	341	583	20	1,755	12,357	35,239	2,351
Lower Division	337	579	20	1,741	12,315	35,092	2,341
Upper Division	4	4	11	14	42	147	10
Kapi‘olani	412	949	22	2,884.5	20,686	62,646	4,175
Lower Division	410	946	22	2,873.5	20,652	62,527	4,167
Upper Division	2	3	11	11	34	119	8
Kaua‘i	165	204	16	583	3,318	9,428	627
Lower Division	165	204	16	583	3,318	9,428	627
Leeward	289	720	23	2,186	16,606	49,986	3,336
Lower Division	289	720	23	2,186	16,606	49,986	3,336
Maui	279	416	20	1,228	8,201	24,181	1,609
Lower Division	269	407	20	1,203	8,112	23,936	1,593
Upper Division	10	9	10	25	89	245	16
Windward	137	230	23	655	5,338	15,433	1,028
Lower Division	137	230	23	655	5,338	15,433	1,028

1/ Number of classes and average class size exclude courses numbered -93 (Cooperative Education), -99 (Individual Instruction or Directed Studies), 700 (Thesis Research), and 800 (Dissertation Research), Aerospace Studies and Military Science classes. For UH West O`ahu, senior projects and practicums are also excluded.

SERIES: Course Registration Report
SOURCE: Banner Operational Data Store (ODS), IRO_SOCAD, IRO_SOCEX

University of Hawai‘i, Institutional Research Office

© 2005-2008 University of Hawai‘i

Table 2
Student Semester Hours (SSH) and Course FTE
University of Hawai'i
Fall 2005 to Fall 2006

College and Level	Fall 2005			Fall 2006		
	SSH		COURSE	SSH		COURSE
	No.	%Chg	FTE	No.	%Chg	FTE
UH TOTAL	505,873		34,428	500,340	-1	34,077
Lower Division	352,180		23,479	347,790	-1	23,181
Upper Division	111,083		7,395	109,733	-1	7,319
Graduate Level	42,610		3,554	42,817	<1	3,577
UH MANOA	236,333		16,451	230,778	-2	16,098
Lower Division	105,806		7,055	101,422	-4	6,760
Upper Division	88,586		5,898	87,250	-2	5,820
Graduate Level	41,941		3,498	42,106	<1	3,518
UH HILO	43,081		2,880	43,714	1	2,922
Lower Division	27,519		1,834	28,185	2	1,876
Upper Division	14,893		990	14,818	-1	987
Graduate Level	669		56	711	6	59
UH WEST O‘AHU	7,326		488	7,154	-2	478
Upper Division	7,326		488	7,154	-2	478
UH COMMUNITY COLLEGES	219,133		14,609	218,694	(<1)	14,579
Lower Division	218,855		14,590	218,183	(<1)	14,545
Upper Division	278		19	511	84	34
Hawai‘i	22,207		1,476	21,781	-2	1,453
Lower Division	22,207		1,476	21,781	-2	1,453
Honolulu	35,988.5		2,401	35,239	-2	2,351
Lower Division	35,974.5		2,400	35,092	-2	2,341
Upper Division	14		1	147	950	10
Kapi‘olani	62,072.5		4,142	62,646	1	4,175
Lower Division	61,981.5		4,136	62,527	1	4,167
Upper Division	91		6	119	31	8
Kaua‘i	8,874		592	9,428	6	627
Lower Division	8,874		592	9,428	6	627
Leeward	49,965		3,326	49,986	<1	3,336
Lower Division	49,965		3,326	49,986	<1	3,336
Maui	25,055		1,672	24,181	-3	1,609
Lower Division	24,882		1,660	23,936	-4	1,593
Upper Division	173		12	245	42	16
Windward	14,971		1,000	15,433	3	1,028
Lower Division	14,971		1,000	15,433	3	1,028

1/ Percent change between -.49 and 0 is noted as (<1). Percent change between -.9 and -.5 is rounded to -1.

SERIES: Course Registration Report
SOURCE: Banner Operational Data Store (ODS), IRO_SOCAD

University of Hawai‘i, Institutional Research Office

© 2005-2008 University of Hawai‘i

Table 3
Number of Classes and Average Class Size
University of Hawai'i
Fall 2005 to Fall 2006

College and Level	Fall 2005			Fall 2006		
	CLASSES		AVG	CLASSES		AVG
	No.	%Chg	SIZE	No.	%Chg	SIZE
UH TOTAL	7,952		21	8,087	2	21
Lower Division	5,032		24	5,099	1	23
Upper Division	1,868		20	1,895	1	20
Graduate Level	1,052		11	1,093	4	11
UH MANOA	3,691		22	3,740	1	21
Lower Division	1,176		33	1,174	(<1)	31
Upper Division	1,483		20	1,501	1	20
Graduate Level	1,032		11	1,065	3	11
UH HILO	713		21	732	3	21
Lower Division	413		24	424	3	23
Upper Division	280		18	280	0	18
Graduate Level	20		10	28	40	8
UH WEST O‘AHU	95		24	98	3	23
Upper Division	95		24	98	3	23
UH COMMUNITY COLLEGES	3,453		21	3,517	2	21
Lower Division	3,443		21	3,501	2	21
Upper Division	10		10	16	60	10
Hawai‘i	420		18	415	-1	18
Lower Division	420		18	415	-1	18
Honolulu	580		21	583	1	20
Lower Division	580		21	579	(<1)	20
Upper Division				4		11
Kapi‘olani	936		22	949	1	22
Lower Division	933		22	946	1	22
Upper Division	3		9	3	0	11
Kaua‘i	196		16	204	4	16
Lower Division	196		16	204	4	16
Leeward	724		23	720	-1	23
Lower Division	724		23	720	-1	23
Maui	382		22	416	9	20
Lower Division	375		22	407	9	20
Upper Division	7		10	9	29	10
Windward	215		24	230	7	23
Lower Division	215		24	230	7	23

1/ Excludes courses numbered -93 (Cooperative Education), -99 (Individual Instruction or Directed Studies), 700 (Thesis Research), and 800 (Dissertation Research), Aerospace Studies and Military Science classes. For UH West O`ahu, senior projects and practicums are also excluded.
2/ Percent change between -.49 and 0 is noted as (<1). Percent change between -.9 and -.5 is rounded to -1.

SERIES: Course Registration Report
SOURCE: Banner Operational Data Store (ODS), IRO_SOCAD

University of Hawai‘i, Institutional Research Office

© 2005-2008 University of Hawai‘i