COURSE REGISTRATION REPORT

UNIVERSITY OF HAWAIʻI – WEST OʻAHU

FALL 2007

Institutional Research Office

University of Hawaiʻi

July 2008

File Reference: Management and Planning Support Folder, Courses

Reports available online at: http://www.hawaii.edu/iro/maps.htm

University of Hawai‘i - West O‘ahu, Fall Semesters

Figure 1
Student Semester Hours (SSH)

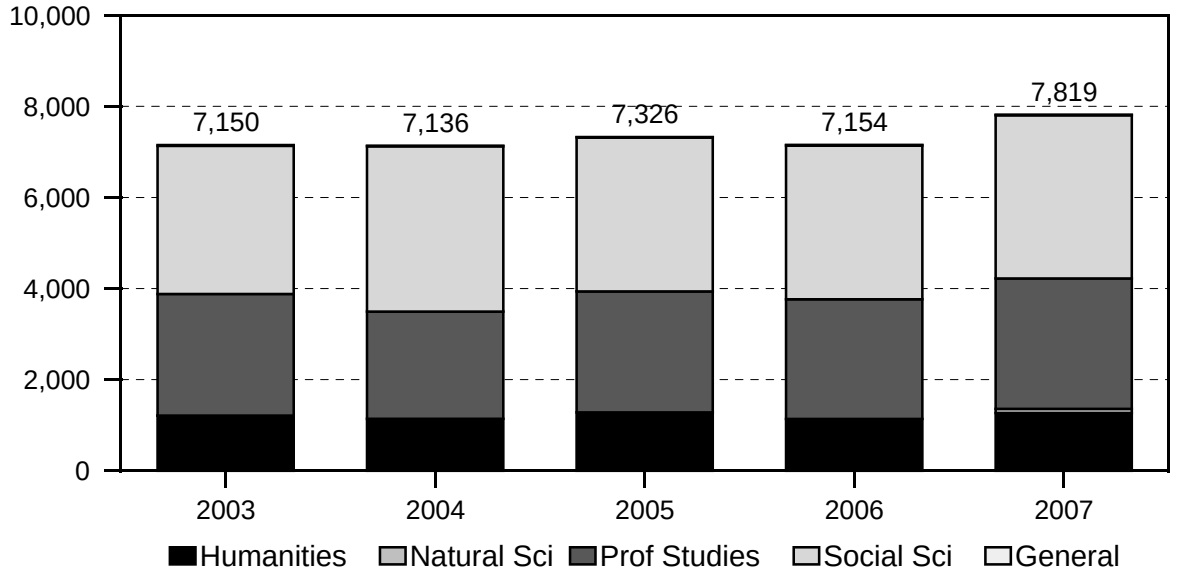

Figure 2
Total SSH, By Division

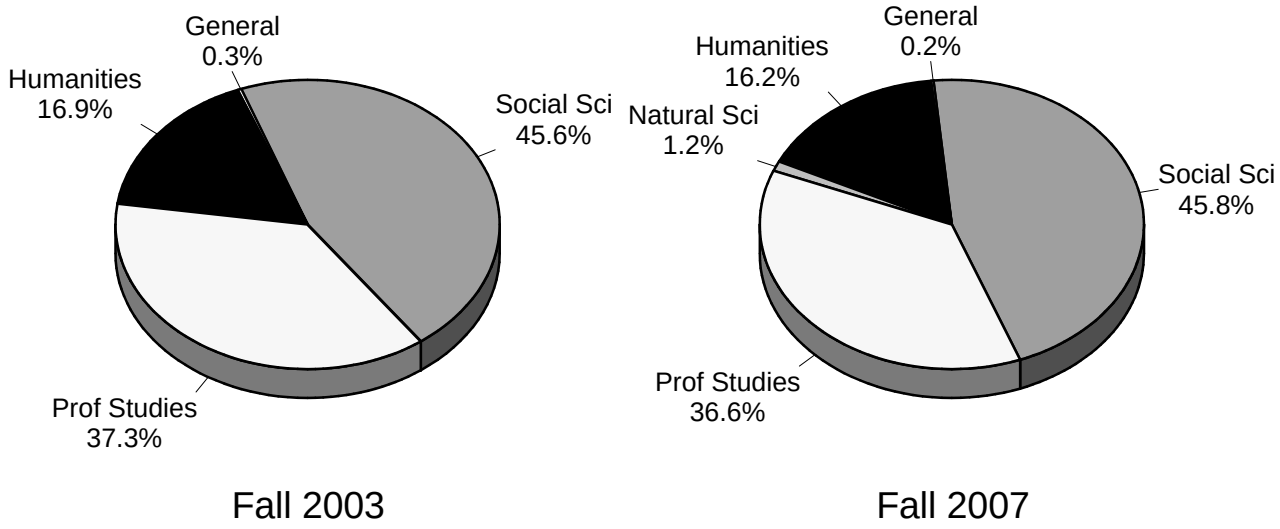

Figure 3
Course FTE

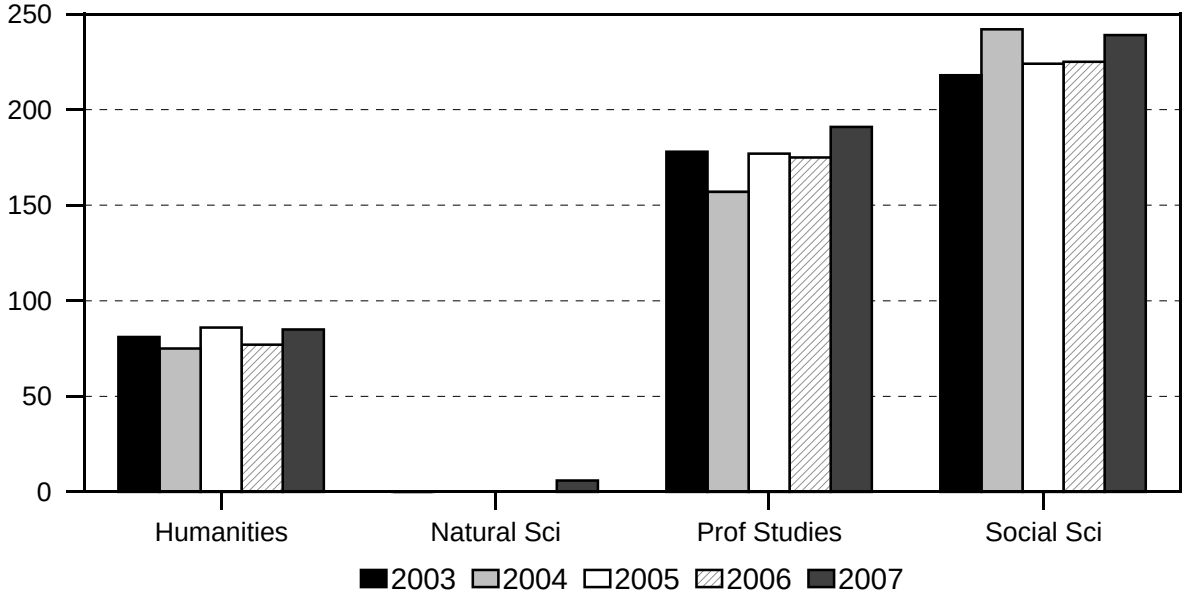

Figure 4
Average Class Size

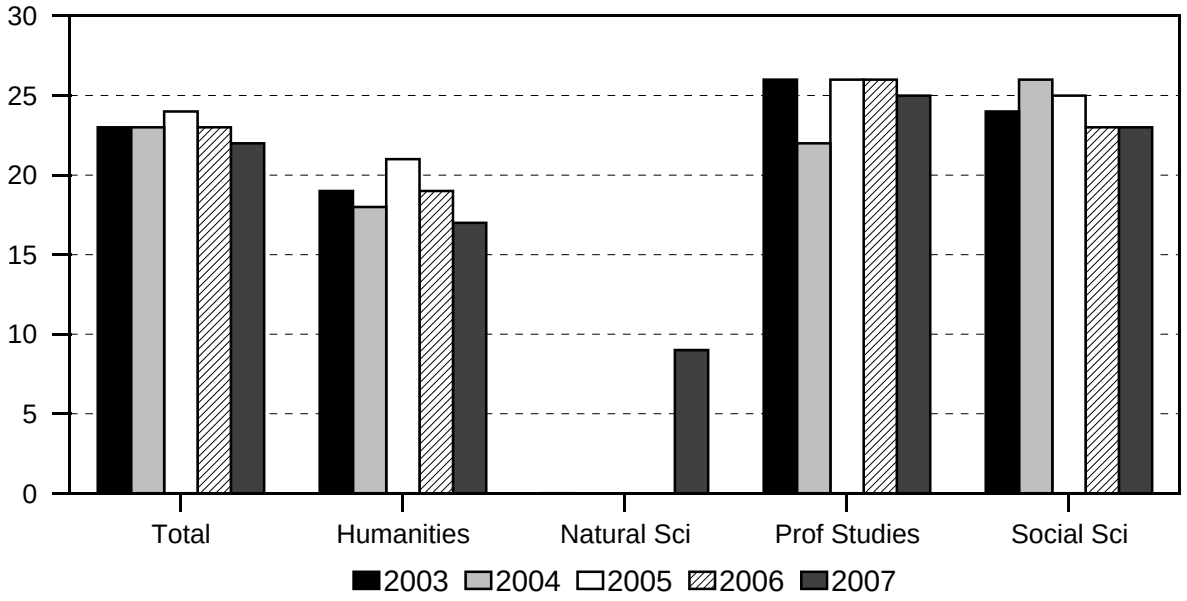

Table 1
Course Registration Summary, By Course Offering
University of Hawai'i - West O'ahu
Fall 2007

COURSE OFFERING	COURSES	CLASSES		SEMESTER HOURS	STUDENT REGIS	STUDENT SEM HRS	COURSE FTE
		No.	Avg Size				
TOTAL	110	117	22	351	2,684	7,819	521
Lower Division	20	21	11	57	226	539	35
Upper Division	90	96	24	294	2,458	7,280	486
Humanities	21	24	17	73	422	1,268	85
Lower Division	7	8	9	25	75	227	15
Upper Division	14	16	21	48	347	1,041	70
English	5	6	17	18	103	309	21
Lower Division	2	3	10	9	30	90	6
Upper Division	3	3	23	9	73	219	15
Hawaii-Pacific Studies	4	4	22	12	90	270	18
Hawaiian	1	1	2	4	2	8	1
History	7	7	16	21	114	342	23
Lower Division	3	3	10	9	31	93	6
Upper Division	4	4	21	12	83	249	17
Humanities	3	5	17	15	101	303	20
Philosophy	1	1	12	3	12	36	2
Natural Sciences	4	4	9	10	35	91	6
Astronomy	1	1	11	3	11	33	2
Biology	2	2	7	4	14	28	2
Mathematics	1	1	10	3	10	30	2
Professional Studies	35	37	25	111	956	2,861	191
Lower Division	1	1	15	3	15	45	3
Upper Division	34	36	25	108	941	2,816	188
Business Administration	15	17	28	51	511	1,527	102
Public Administration	20	20	21	60	445	1,334	89
Lower Division	1	1	15	3	15	45	3
Upper Division	19	19	22	57	430	1,289	86
Social Sciences	44	52	23	143	1,265	3,585	239
Lower Division	6	8	12	16	99	173	11
Upper Division	38	44	25	127	1,166	3,412	228
Anthropology	6	6	24	18	146	438	29
Lower Division	1	1	9	3	9	27	2
Upper Division	5	5	27	15	137	411	27
Early Childhood Education	2	4	13	12	52	156	10
Economics	4	4	15	12	61	183	12
Lower Division	1	1	6	3	6	18	1
Upper Division	3	3	18	9	55	165	11
Elementary Education	5	7	16	10	114	176	12
Lower Division	2	4	16	4	62	62	4
Upper Division	3	3	17	6	52	114	8
Political Science	6	6	19	18	113	339	23
Psychology	12	13	28	37	368	1,066	71
Lower Division	1	1	17	3	17	51	3
Upper Division	11	12	29	34	351	1,015	68
Social Sciences	3	6	30	18	242	720	48
Sociology	5	5	33	15	164	492	33
Women's Studies	1	1	5	3	5	15	1
General	6			14	6	14	
Lower Division	2			3	2	3	
Upper Division	4			11	4	11	
Aerospace Studies	4			7	4	7	

COURSE OFFERING	COURSES	CLASSES		SEMESTER HOURS	STUDENT REGIS	STUDENT SEM HRS	COURSE FTE
		No.	Avg Size				
Lower Division	2			3	2	3	
Upper Division	2			4	2	4	
Military Science & Leadership	2			7	2	7	

1/ Number of classes and average class size exclude directed reading and research, practicum, and senior project classes. Also excludes Aerospace Studies and Military Science classes.
2/ General Education and Lower Division Curriculum approved by Board of Regents in November 2006.

SERIES: Course Registration Report
SOURCE: Banner Operational Data Store (ODS), IRO_SOCAD, IRO_SOCEX

University of Hawai‘i, Institutional Research Office

© 2005-2008 University of Hawai‘i

Table 2
Student Semester Hours (SSH) and Course FTE
University of Hawai'i - West O'ahu
Fall 2005 to Fall 2007

	Fall 2005			Fall 2006			Fall 2007		
	SSH		COURSE	SSH		COURSE	SSH		COURSE
	No.	%Chg	FTE	No.	%Chg	FTE	No.	%Chg	FTE
TOTAL	7,326		488	7,154	-2	478	7,819	9	521
Lower Division							539		35
Upper Division	7,326		488	7,154	-2	478	7,280	2	486
Humanities	1,281		86	1,138	-11	77	1,268	11	85
Lower Division							227		15
Upper Division	1,281		86	1,138	-11	77	1,041	-9	70
Natural Sciences							91		6
Lower Division							91		6
Professional Studies	2,658		177	2,626	-1	175	2,861	9	191
Lower Division							45		3
Upper Division	2,658		177	2,626	-1	175	2,816	7	188
Social Sciences	3,379		224	3,378	(<1)	225	3,585	6	239
Lower Division							173		11
Upper Division	3,379		224	3,378	(<1)	225	3,412	1	228
General	8		1	12	50	1	14	17	< .5
Lower Division							3		< .5
Upper Division	8		1	12	50	1	11	-8	< .5

1/ Percent change between -.49 and 0 is noted as (<1). Percent change between -.9 and -.5 is rounded to -1.
2/ General Education and Lower Division Curriculum approved by Board of Regents in November 2006.

SERIES: Course Registration Report
SOURCE: Banner Operational Data Store (ODS), IRO_SOCAD

University of Hawaiʻi, Institutional Research Office

© 2005-2008 University of Hawaiʻi

Table 3
Number of Classes and Average Class Size
University of Hawai'i - West O'ahu
Fall 2005 to Fall 2007

	Fall 2005			Fall 2006			Fall 2007		
	Classes		Avg	Classes		Avg	Classes		Avg
	No.	%Chg	Size	No.	%Chg	Size	No.	%Chg	Size
TOTAL	95		24	98	3	23	117	19	22
Lower Division							21		11
Upper Division	95		24	98	3	23	96	-2	24
Humanities	19		21	19	0	19	24	26	17
Lower Division							8		9
Upper Division	19		21	19	0	19	16	-16	21
Natural Sciences							4		9
Lower Division							4		9
Professional Studies	32		26	31	-3	26	37	19	25
Lower Division							1		15
Upper Division	32		26	31	-3	26	36	16	25
Social Sciences	44		25	48	9	23	52	8	23
Lower Division							8		12
Upper Division	44		25	48	9	23	44	-8	25

1/ Excludes directed reading and research, practicum, and senior project classes. Also excludes Aerospace Studies and Military Science classes.
2/ Percent change between -.49 and 0 is noted as (<1). Percent change between -.9 and -.5 is rounded to -1.
3/ General Education and Lower Division Curriculum approved by Board of Regents in November 2006.

SERIES: Course Registration Report
SOURCE: Banner Operational Data Store (ODS), IRO_SOCAD

University of Hawai‘i, Institutional Research Office

© 2005-2008 University of Hawai‘i