COURSE REGISTRATION REPORT

UNIVERSITY OF HAWAI‘I - WEST O‘AHU

FALL 1996

Institutional Research Office

University of Hawai‘i

December 1996

File Reference: Management and Planning Support Folder, Courses

Reports now available online at : www2.hawaii.edu/iro/

University of Hawai‘i - West O‘ahu, Fall 1992 to Fall 1996

Figure 1
Student Semester Hours

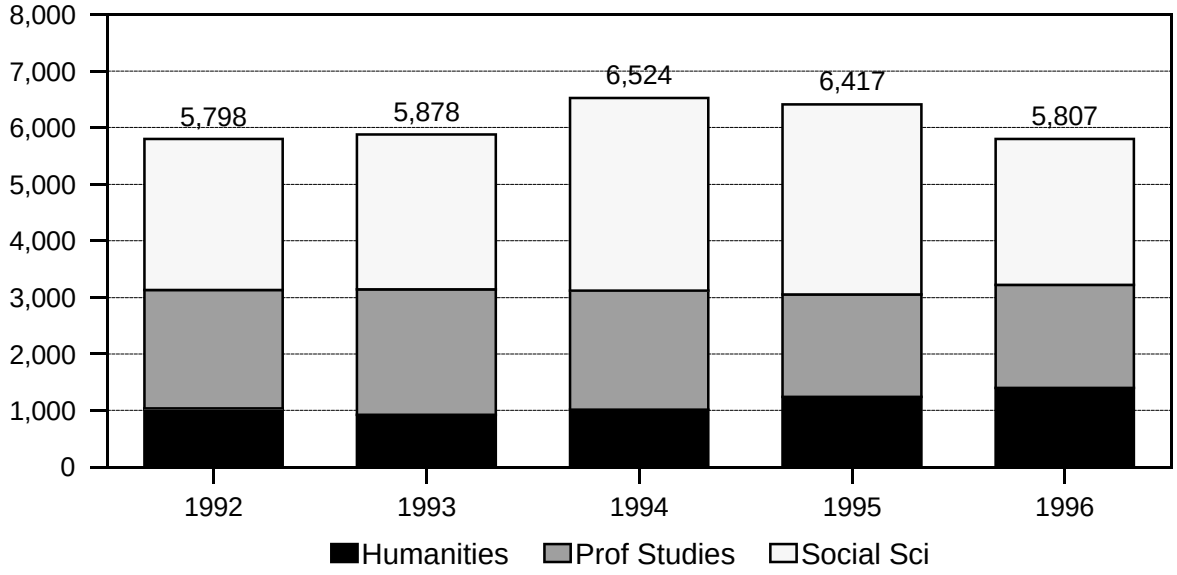

Figure 2
Total SSH, by Division

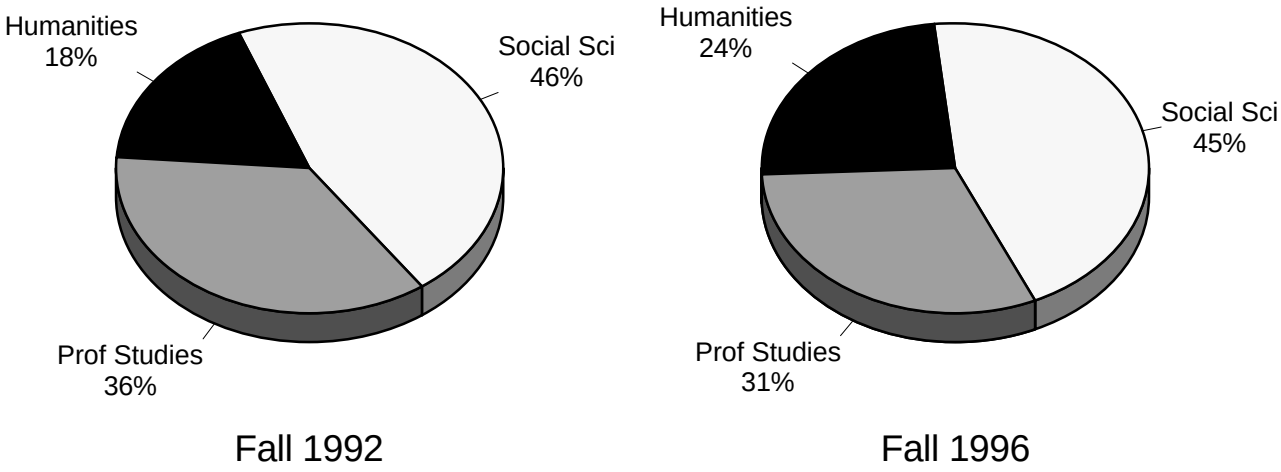

Fall 1992 Fall 1996

Figure 3
Course FTE

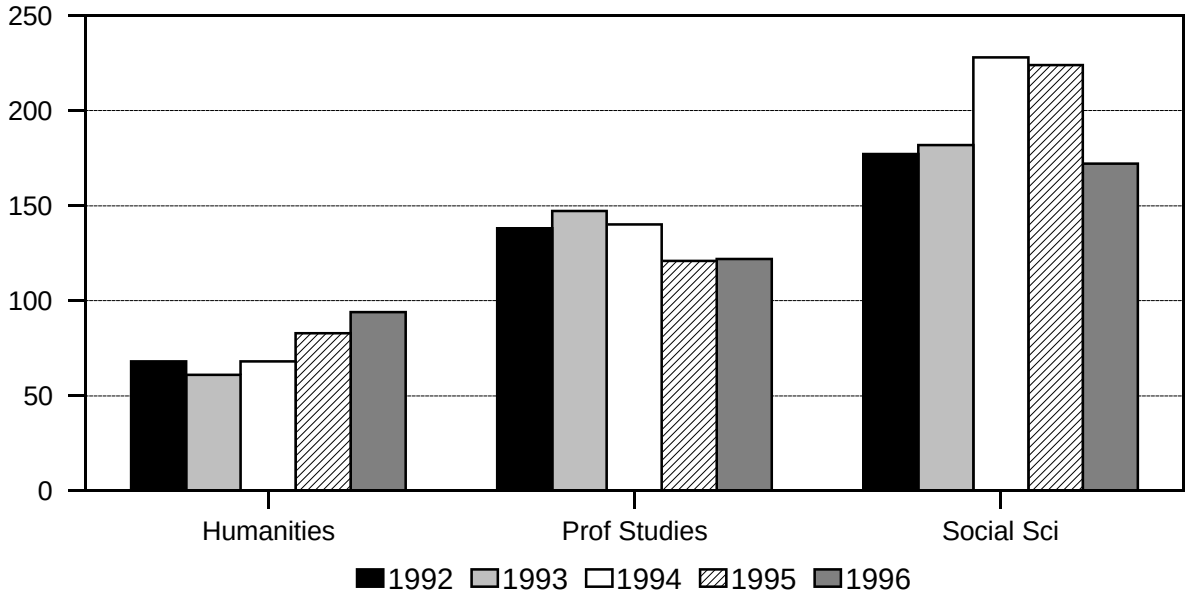

Figure 4
Average Class Size

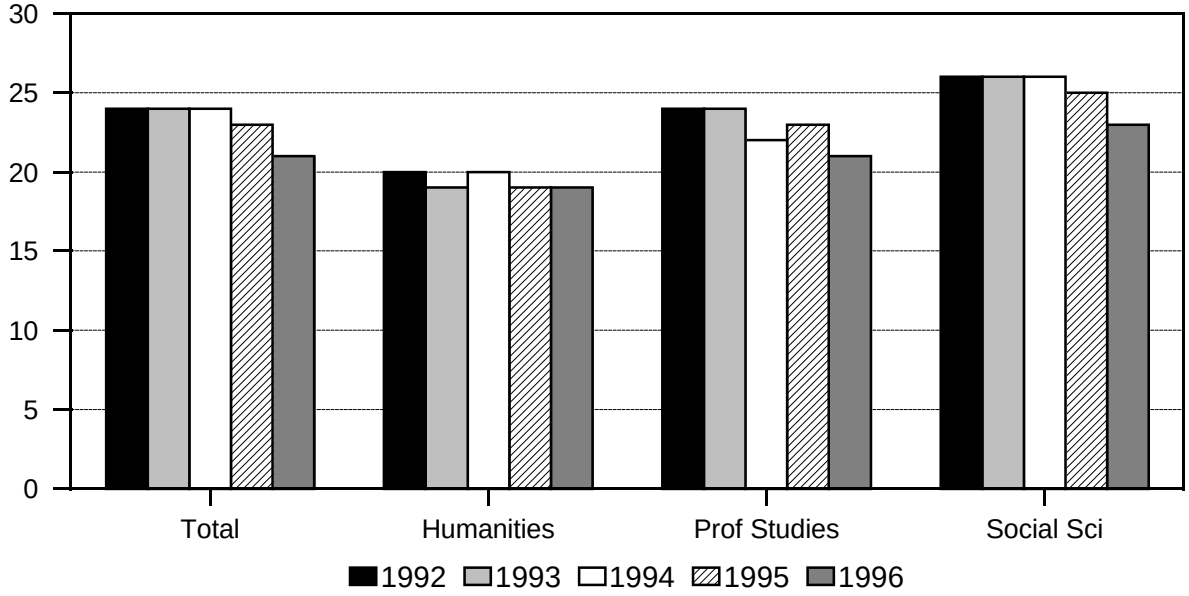

TABLE 1
COURSE REGISTRATION SUMMARY, BY DIVISION AND COURSE OFFERING
UNIVERSITY OF HAWAIʻI - WEST OʻAHU
FALL 1996

DIVISION AND COURSE OFFERING	COURSES		CLASSES		SEMESTER HOURS		STUDENT REGISTRATIONS		STUDENT SEMESTER HRS	
	No.	Pct.	No.	Pct.	No.	Pct.	No.	Pct.	No.	Pct.
TOTAL	82	100.0	90	100.0	267	100.0	1,936	100.0	5,807	100.0
HUMANITIES	19	23.2	24	26.7	72	27.0	468	24.2	1,400	24.1
English	6	7.3	6	6.7	18	6.7	103	5.3	305	5.3
History	6	7.3	6	6.7	18	6.7	108	5.6	324	5.6
Humanities	4	4.9	9	10.0	27	10.1	204	10.5	612	10.5
Philosophy	3	3.7	3	3.3	9	3.4	53	2.7	159	2.7
PROFESS STUDIES	26	31.7	28	31.1	84	31.5	607	31.4	1,826	31.4
Business Admin	11	13.4	13	14.4	39	14.6	315	16.3	945	16.3
Profess Studies	5	6.1	5	5.6	15	5.6	100	5.2	301	5.2
Public Admin	10	12.2	10	11.1	30	11.2	192	9.9	580	10.0
SOCIAL SCIENCES	37	45.1	38	42.2	111	41.6	861	44.5	2,581	44.4
Anthropology	5	6.1	5	5.6	15	5.6	99	5.1	297	5.1
Economics	5	6.1	5	5.6	15	5.6	75	3.9	225	3.9
Political Science	3	3.7	3	3.3	9	3.4	31	1.6	93	1.6
Psychology	11	13.4	11	12.2	30	11.2	299	15.4	895	15.4
Social Science	5	6.1	6	6.7	18	6.7	165	8.5	495	8.5
Sociology	8	9.8	8	8.9	24	9.0	192	9.9	576	9.9

TABLE 2
STUDENT SEMESTER HOURS AND COURSE FTE
UNIVERSITY OF HAWAI'I - WEST O'AHU
FALL 1992 TO FALL 1996

COURSE OFFERING	FALL 1992			FALL 1993			FALL 1994			FALL 1995			FALL 1996		
	SSH	%Chg	FTE	SSH	%Chg	FTE	SSH	%Chg	FTE	SSH	%Chg	FTE	SSH	%Chg	FTE
TOTAL	5,798	0.7	383	5,878	1.4	390	6,524	11.0	436	6,417	-1.6	428	5,807	-9.5	388
HUMANITIES	1,043	24.9	68	922	-11.6	61	1,019	10.5	68	1,236	21.3	83	1,400	13.3	94
American Studies										24		2			
English	232	36.5	15	180	-22.4	12	187	3.9	12	282	50.8	19	305	8.2	20
History	273	7.1	18	321	17.6	21	319	-0.6	21	282	-11.6	19	324	14.9	22
Humanities	307	28.5	20	226	-26.4	15	354	56.6	24	483	36.4	32	612	26.7	41
Philosophy	231	35.1	15	195	-15.6	13	159	-18.5	11	165	3.8	11	159	-3.6	11
PROFESS STUDIES	2,087	-12.6	138	2,217	6.2	147	2,098	-5.4	140	1,815	-13.5	121	1,826	0.6	122
Business Admin	859	-12.7	57	861	0.2	57	1,092	26.8	73	1,155	5.8	77	945	-18.2	63
Profess Studies	516	9.6	34	456	-11.6	30	312	-31.6	21	135	-56.7	9	301	123.0	20
Public Admin	712	-23.8	47	900	26.4	60	694	-22.9	46	525	-24.4	35	580	10.5	39
SOCIAL SCIENCES	2,668	5.4	177	2,739	2.7	182	3,407	24.4	228	3,366	-1.2	224	2,581	-23.3	172
Anthropology	390	103.1	26	318	-18.5	21	552	73.6	37	282	-48.9	19	297	5.3	20
Economics	378	14.5	25	222	-41.3	15	348	56.8	23	270	-22.4	18	225	-16.7	15
Political Science	195	-18.1	13	243	24.6	16	279	14.8	19	291	4.3	19	93	-68.0	6
Psychology	691	-9.3	46	931	34.7	62	1,179	26.6	79	1,128	-4.3	75	895	-20.7	60
Social Science	486	-16.8	32	315	-35.2	21	588	86.7	39	642	9.2	43	495	-22.9	33
Sociology	528	23.9	35	710	34.5	47	461	-35.1	31	753	63.3	50	576	-23.5	38

TABLE 3
NUMBER OF CLASSES AND AVERAGE CLASS SIZE
UNIVERSITY OF HAWAI‘I - WEST O‘AHU
FALL 1996

DIVISION AND COURSE OFFERING	NUMBER OF CLASSES	AVERAGE CLASS SIZE
TOTAL	90	21
HUMANITIES	24	19
English	6	17
History	6	18
Humanities	9	23
Philosophy	3	18
PROFESS STUDIES	28	21
Business Admin	13	24
Profess Studies	5	20
Public Admin	10	19
SOCIAL SCIENCES	38	23
Anthropology	5	20
Economics	5	15
Political Science	3	10
Psychology	11	27
Social Science	6	28
Sociology	8	24

Note: Adjustments are based on recommendations made by the campus.

TABLE 4
NUMBER OF CLASSES AND AVERAGE CLASS SIZE
UNIVERSITY OF HAWAIʻI - WEST OʻAHU
FALL 1992 TO FALL 1996

COURSE OFFERING	FALL 1992		FALL 1993		FALL 1994		FALL 1995		FALL 1996	
	No. of Classes	Avg Size	No. of Classes	Avg Size	No. of Classes	Avg Size	No. of Classes	Avg Size	No. of Classes	Avg Size
TOTAL	79	24	82	24	91	24	91	23	90	21
HUMANITIES	17	20	16	19	17	20	21	19	24	19
American Studies							1	8		
English	5	15	4	14	4	14	5	18	6	17
History	5	18	5	21	6	18	5	18	6	18
Humanities	4	25	4	19	4	29	7	22	9	23
Philosophy	3	26	3	22	3	18	3	18	3	18
PROFESS STUDIES .	28	24	31	24	31	22	26	23	28	21
Business Admin	13	22	12	24	17	21	16	24	13	24
Profess Studies	6	28	7	22	5	21	2	23	5	20
Public Admin	9	26	12	25	9	25	8	22	10	19
SOCIAL SCIENCES ...	34	26	35	26	43	26	44	25	38	23
Anthropology	6	22	4	26	7	26	7	13	5	20
Economics	5	25	4	19	6	19	5	18	5	15
Political Science	3	22	3	27	4	23	5	19	3	10
Psychology	9	25	11	28	13	30	11	34	11	27
Social Science	6	27	5	21	8	24	8	26	6	28
Sociology	5	35	8	30	5	31	8	31	8	24

Note: Adjustments are based on recommendations made by the campus.