COURSE REGISTRATION REPORT

UNIVERSITY OF HAWAIʻI – WEST OʻAHU

SPRING 2005

Institutional Research Office

University of Hawaiʻi

September 2008

File Reference: Management and Planning Support Folder, Courses

Reports available online at: http://www.hawaii.edu/iro/maps.htm

COURSE REGISTRATION REPORT
UNIVERSITY OF HAWAIʻI - WEST OʻAHU

University of Hawaiʻi - West Oʻahu, Spring Semesters

Figure 1 Student Semester Hours (SSH)
Figure 2 Course FTE
Figure 3 Average Class Size

Table 1 Course Registration Summary, By Course Offering
Table 2 Student Semester Hours (SSH) and Course FTE
Table 3 Number of Classes and Average Class Size

University of Hawai‘i - West O‘ahu - Spring Semesters

Figure 1
Student Semester Hours (SSH)

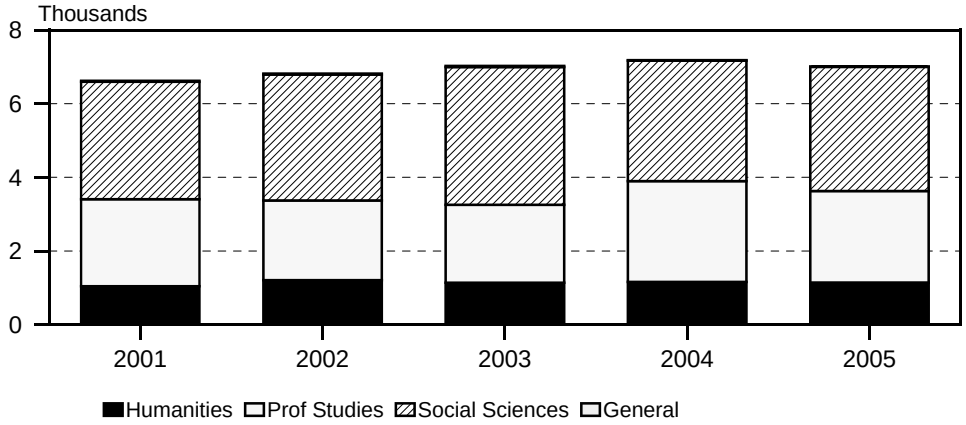

Figure 2
Course FTE

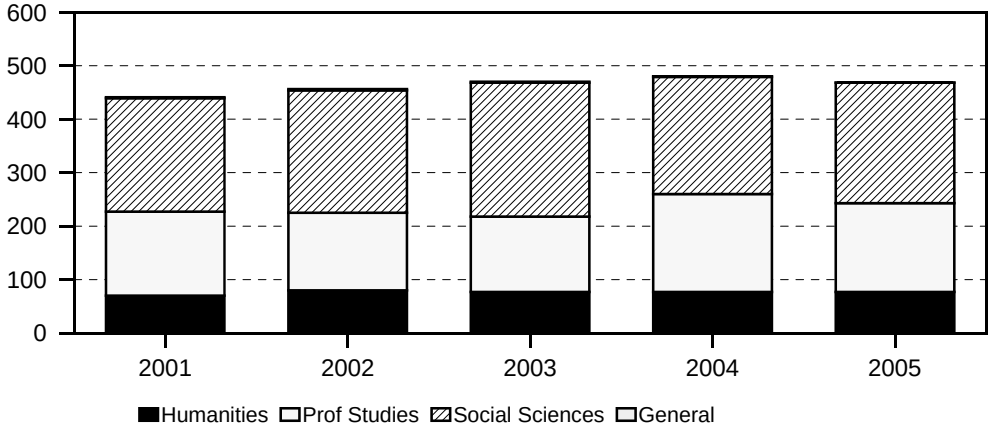

Figure 3
Average Class Size *

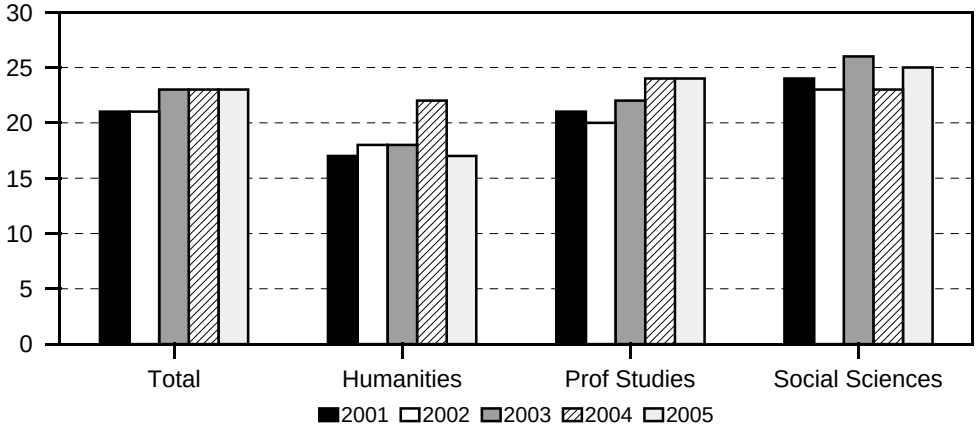

* Excludes Aerospace Studies and Military Science courses.

Table 1
Course Registration Summary, By Course Offering
University of Hawai'i - West O'ahu
Spring 2005

COURSE OFFERING	COURSES	CLASSES		SEMESTER HOURS	STUDENT REGIS	STUDENT SEM HRS	COURSE FTE
		No.	Avg Size				
TOTAL	87	95	23	293	2,333	7,005	468
Humanities	19	21	17	64	379	1,144	77
Hawaii-Pacific Studies	4	4	17	12	77	231	15
History	5	5	19	15	100	298	20
Humanities	3	5	20	16	105	325	22
Literature	4	4	12	12	48	143	10
Philosophy	3	3	16	9	49	147	10
Professional Studies	30	32	24	96	828	2,484	166
Business Administration	12	14	26	42	399	1,197	80
Public Administration	18	18	21	54	429	1,287	86
Social Sciences	36	42	25	126	1,124	3,370	225
Anthropology	6	6	23	18	138	414	28
Economics	5	6	24	18	145	435	29
Political Science	5	5	16	15	79	237	16
Psychology	11	13	26	39	352	1,056	70
Social Sciences	3	6	30	18	243	729	49
Sociology	6	6	28	18	167	499	33
General	2			7	2	7	
Aerospace Studies	1			3	1	3	
Military Science	1			4	1	4	

1/ Number of classes and average class size exclude directed reading and research, practicum, and senior project classes. Also excludes Aerospace Studies and Military Science classes.

SERIES: Course Registration Report
SOURCE: Banner Operational Data Store (ODS), IRO_SOCAD, IRO_SOCEX

University of Hawai‘i, Institutional Research Office

© 2005-2008 University of Hawai‘i

Table 2
Student Semester Hours (SSH) and Course FTE
University of Hawai'i - West O'ahu
Spring 2005

	Spring 2005		
	SSH		COURSE
	No.	%Chg	FTE
TOTAL	7,005		468
Upper Division	7,005		468
Humanities	1,144		77
Upper Division	1,144		77
Professional Studies	2,484		166
Upper Division	2,484		166
Social Sciences	3,370		225
Upper Division	3,370		225
General	7		< .5
Upper Division	7		< .5

1/ Percent change between -.49 and 0 is noted as (<1). Percent change between -.9 and -.5 is rounded to -1.

SERIES: Course Registration Report
SOURCE: Banner Operational Data Store (ODS), IRO_SOCAD

University of Hawai‘i, Institutional Research Office

© 2005-2008 University of Hawai‘i

Table 3
Number of Classes and Average Class Size
University of Hawai'i - West O'ahu
Spring 2005

	Spring 2005		
	Classes		Avg
	No.	%Chg	Size
TOTAL	95		23
Upper Division	95		23
Humanities	21		17
Upper Division	21		17
Professional Studies	32		24
Upper Division	32		24
Social Sciences	42		25
Upper Division	42		25

1/ Excludes directed reading and research, practicum, and senior project classes. Also excludes Aerospace Studies and Military Science classes.
2/ Percent change between -.49 and 0 is noted as (<1). Percent change between -.9 and -.5 is rounded to -1.

SERIES: Course Registration Report
SOURCE: Banner Operational Data Store (ODS), IRO_SOCAD

University of Hawaiʻi, Institutional Research Office

© 2005-2008 University of Hawaiʻi