COURSE REGISTRATION REPORT

UNIVERSITY OF HAWAIʻI – WEST OʻAHU

SPRING 2006

Institutional Research Office

University of Hawaiʻi

September 2008

File Reference: Management and Planning Support Folder, Courses

Reports available online at: http://www.hawaii.edu/iro/maps.htm

COURSE REGISTRATION REPORT
UNIVERSITY OF HAWAIʻI - WEST OʻAHU

University of Hawaiʻi - West Oʻahu, Spring Semesters

Figure 1 Student Semester Hours (SSH)
Figure 2 Course FTE
Figure 3 Average Class Size

Table 1 Course Registration Summary, By Course Offering
Table 2 Student Semester Hours (SSH) and Course FTE
Table 3 Number of Classes and Average Class Size

University of Hawai‘i - West O‘ahu - Spring Semesters

Figure 1
Student Semester Hours (SSH)

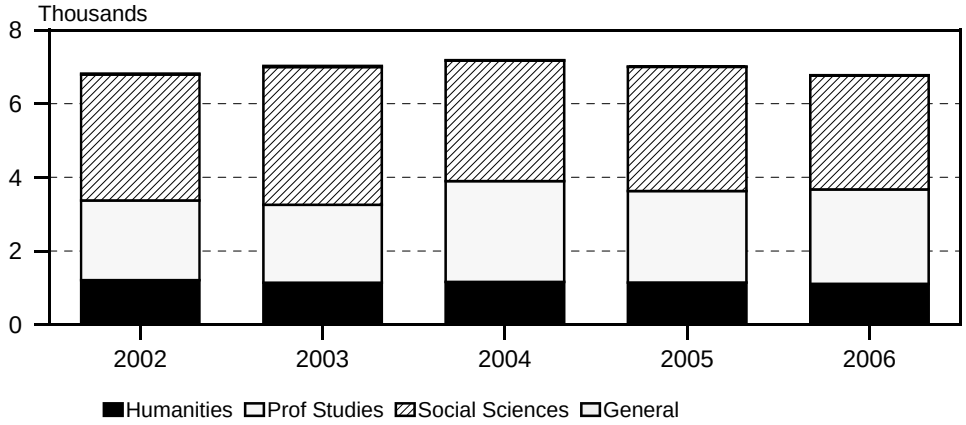

Figure 2
Course FTE

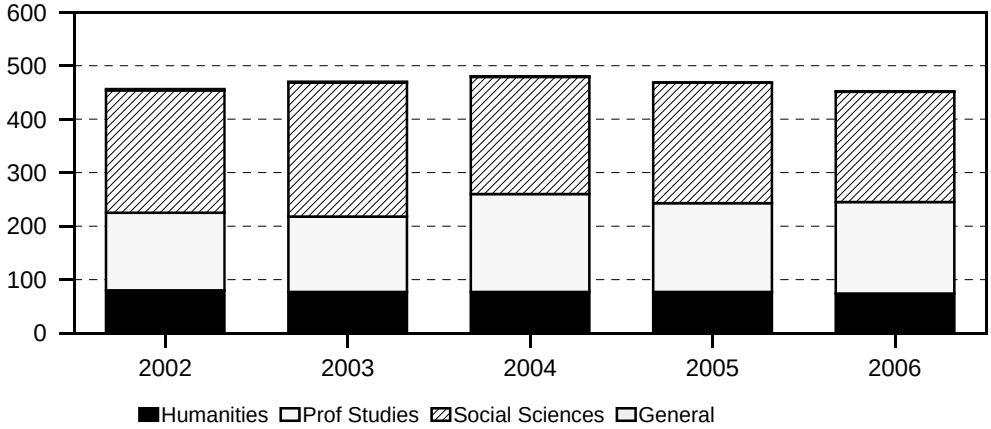

Figure 3
Average Class Size *

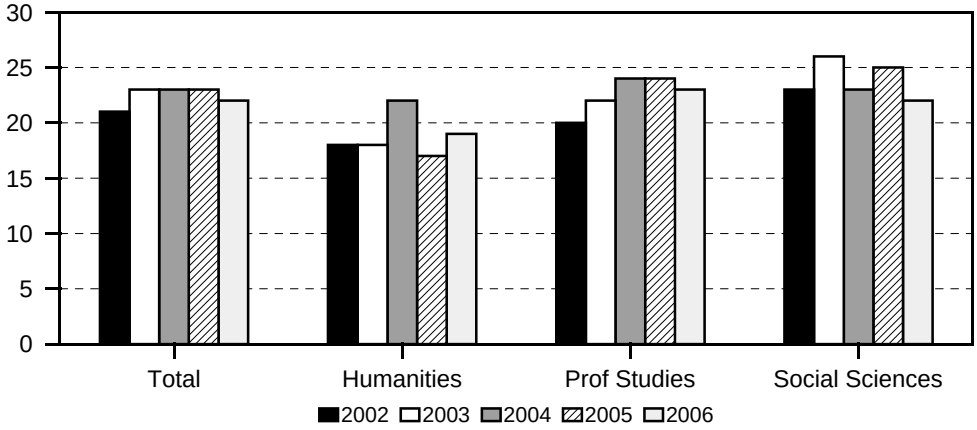

* Excludes Aerospace Studies and Military Science courses.

Table 1
Course Registration Summary, By Course Offering
University of Hawai'i - West O'ahu
Spring 2006

COURSE OFFERING	COURSES	CLASSES		SEMESTER HOURS	STUDENT REGIS	STUDENT SEM HRS	COURSE FTE
		No.	Avg Size				
TOTAL	92	98	22	303	2,251	6,773	452
Humanities	17	19	19	58	364	1,110	74
Hawaii-Pacific Studies	4	4	19	12	78	232	15
History	5	5	17	15	88	264	18
Humanities	3	5	21	16	111	353	24
Literature	3	3	18	9	55	165	11
Philosophy	2	2	16	6	32	96	6
Professional Studies	32	34	23	102	853	2,562	171
Business Administration	16	18	27	54	521	1,563	104
Public Administration	16	16	19	48	332	999	67
Social Sciences	41	45	22	135	1,031	3,089	206
Anthropology	4	4	21	12	86	256	17
Economics	6	6	22	18	129	387	26
Political Science	4	4	16	12	65	195	13
Psychology	14	14	26	42	360	1,080	72
Social Sciences	5	8	25	24	246	738	49
Sociology	8	9	16	27	145	433	29
General	2			8	3	12	1
Military Science & Leadership	2			8	3	12	1

1/ Number of classes and average class size exclude directed reading and research, practicum, and senior project classes. Also excludes Aerospace Studies and Military Science classes.

SERIES: Course Registration Report
SOURCE: Banner Operational Data Store (ODS), IRO_SOCAD, IRO_SOCEX

University of Hawai‘i, Institutional Research Office

© 2005-2008 University of Hawai‘i

Table 2
Student Semester Hours (SSH) and Course FTE
University of Hawai'i - West O'ahu
Spring 2005 to Spring 2006

	Spring 2005			Spring 2006		
	SSH		COURSE	SSH		COURSE
	No.	%Chg	FTE	No.	%Chg	FTE
TOTAL	7,005		468	6,773	-3	452
Upper Division	7,005		468	6,773	-3	452
Humanities	1,144		77	1,110	-3	74
Upper Division	1,144		77	1,110	-3	74
Professional Studies	2,484		166	2,562	3	171
Upper Division	2,484		166	2,562	3	171
Social Sciences	3,370		225	3,089	-8	206
Upper Division	3,370		225	3,089	-8	206
General	7		< .5	12	71	1
Upper Division	7		< .5	12	71	1

1/ Percent change between -.49 and 0 is noted as (<1). Percent change between -.9 and -.5 is rounded to -1.

SERIES: Course Registration Report
SOURCE: Banner Operational Data Store (ODS), IRO_SOCAD

University of Hawai‘i, Institutional Research Office

© 2005-2008 University of Hawai‘i

Table 3
Number of Classes and Average Class Size
University of Hawai'i - West O'ahu
Spring 2005 to Spring 2006

	Spring 2005			Spring 2006		
	Classes		Avg	Classes		Avg
	No.	%Chg	Size	No.	%Chg	Size
TOTAL	95		23	98	3	22
Upper Division	95		23	98	3	22
Humanities	21		17	19	-10	19
Upper Division	21		17	19	-10	19
Professional Studies	32		24	34	6	23
Upper Division	32		24	34	6	23
Social Sciences	42		25	45	7	22
Upper Division	42		25	45	7	22

1/ Excludes directed reading and research, practicum, and senior project classes. Also excludes Aerospace Studies and Military Science classes.
2/ Percent change between -.49 and 0 is noted as (<1). Percent change between -.9 and -.5 is rounded to -1.

SERIES: Course Registration Report
SOURCE: Banner Operational Data Store (ODS), IRO_SOCAD

University of Hawai‘i, Institutional Research Office

© 2005-2008 University of Hawai‘i