TUITION AND FEES SCHEDULE

UNIVERSITY OF HAWAIʻI

AY 2005-06 THROUGH AY 2011-12

Institutional Research Office
University of Hawaiʻi
August 2005

File Reference: Management and Planning Support Folder, Finance

Reports available online at: http://www.hawaii.edu/iro/maps.htm

Figure 1
Annual Resident Full-Time Semester Tuition & Fees (12 credits)
AY 1998-99 to AY 2005-06
UH Manoa

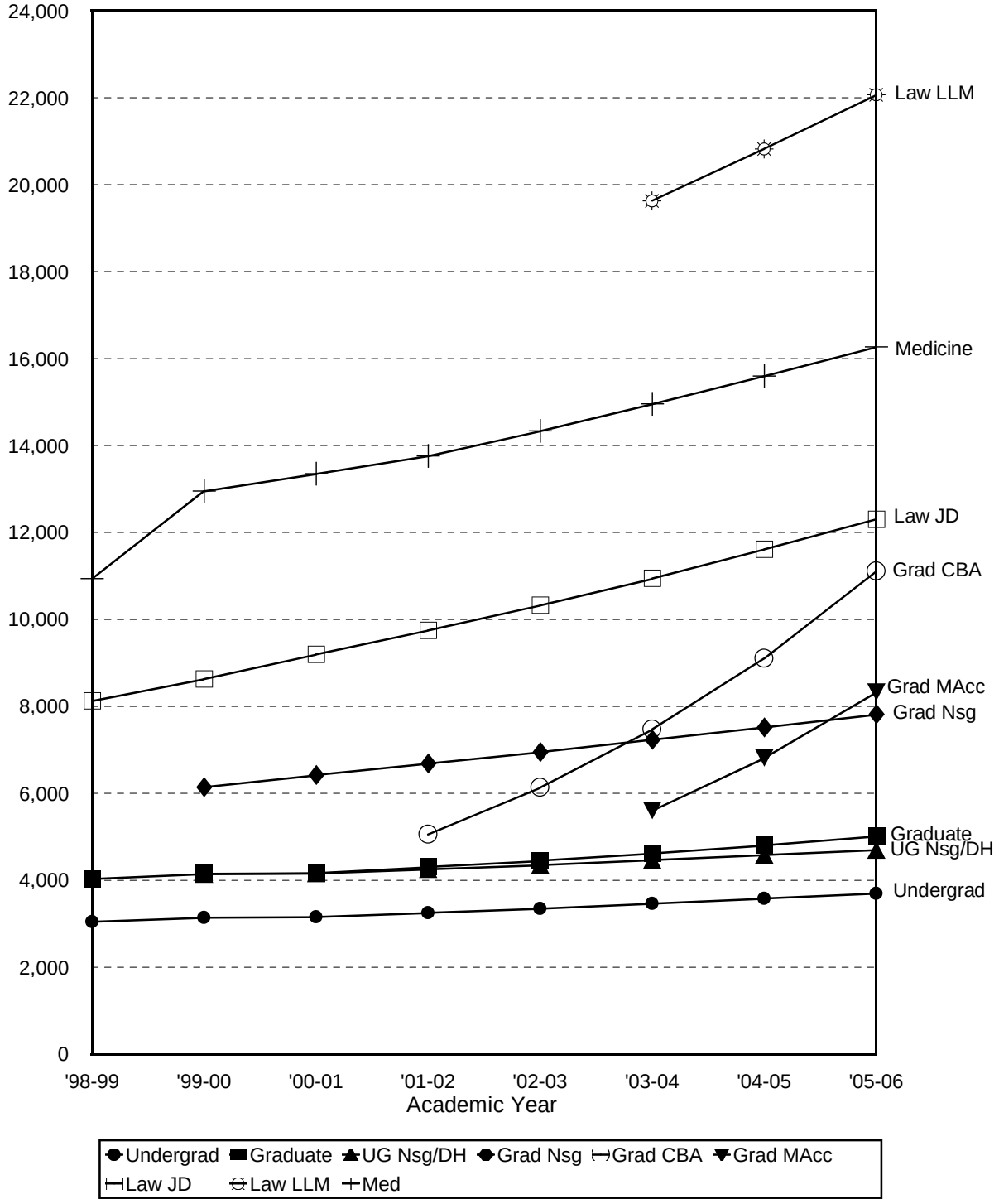

Figure 2
Annual Non-Resident Full-Time Semester Tuition & Fees (12 credits)
AY 1998-99 to AY 2005-06
UH Manoa

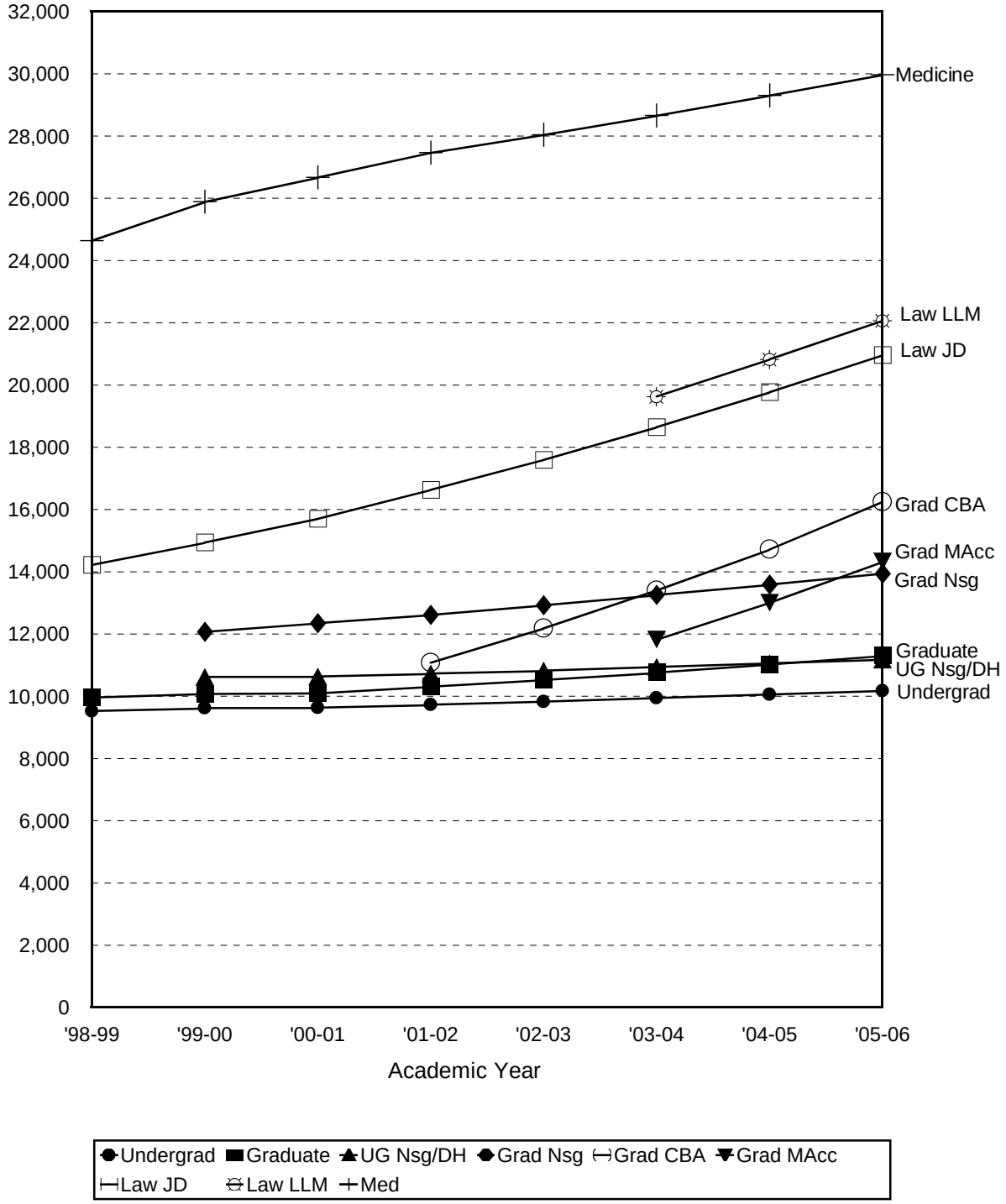

Figure 3
Annual Resident Full-Time Semester Tuition & Fees (12 credits)
AY 1998-99 to AY 2005-06
UH Hilo, UH West O‘ahu, UH Community Colleges

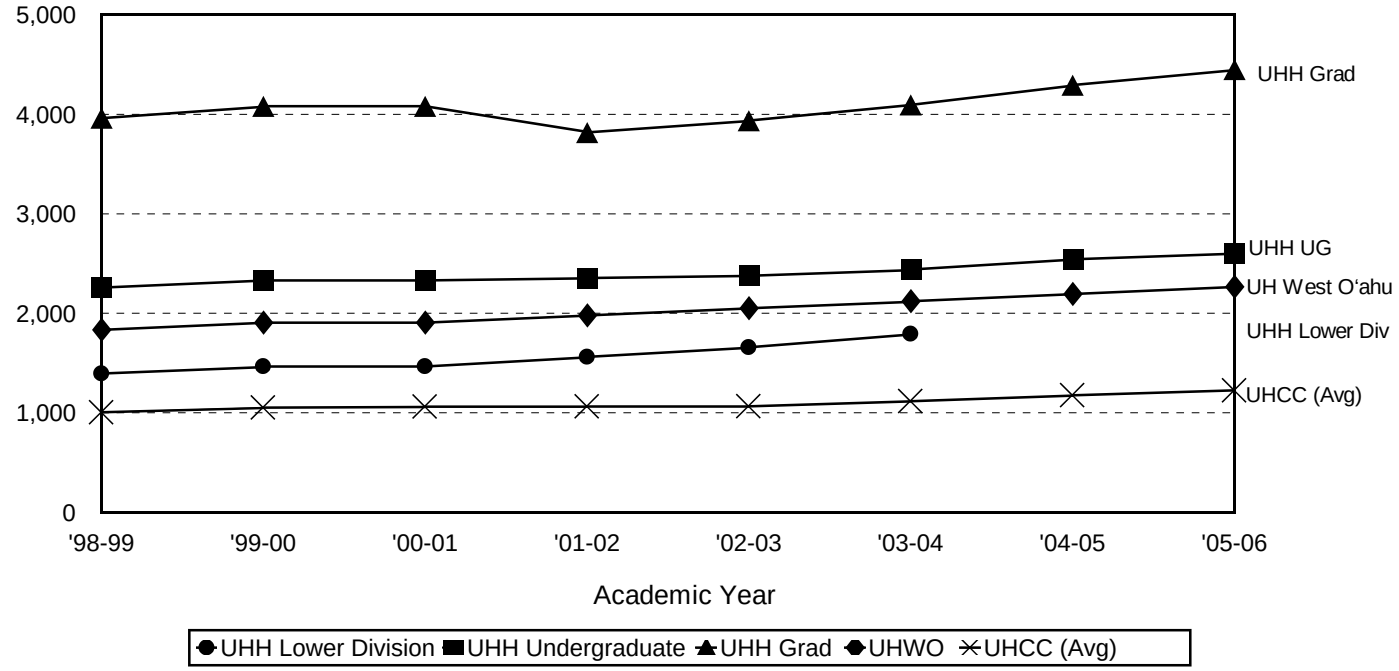

Figure 4
Annual Non-Resident Full-Time Semester Tuition & Fees (12 credits)
AY 1998-99 to AY 2005-06
UH Hilo, UH West O‘ahu, UH Community Colleges

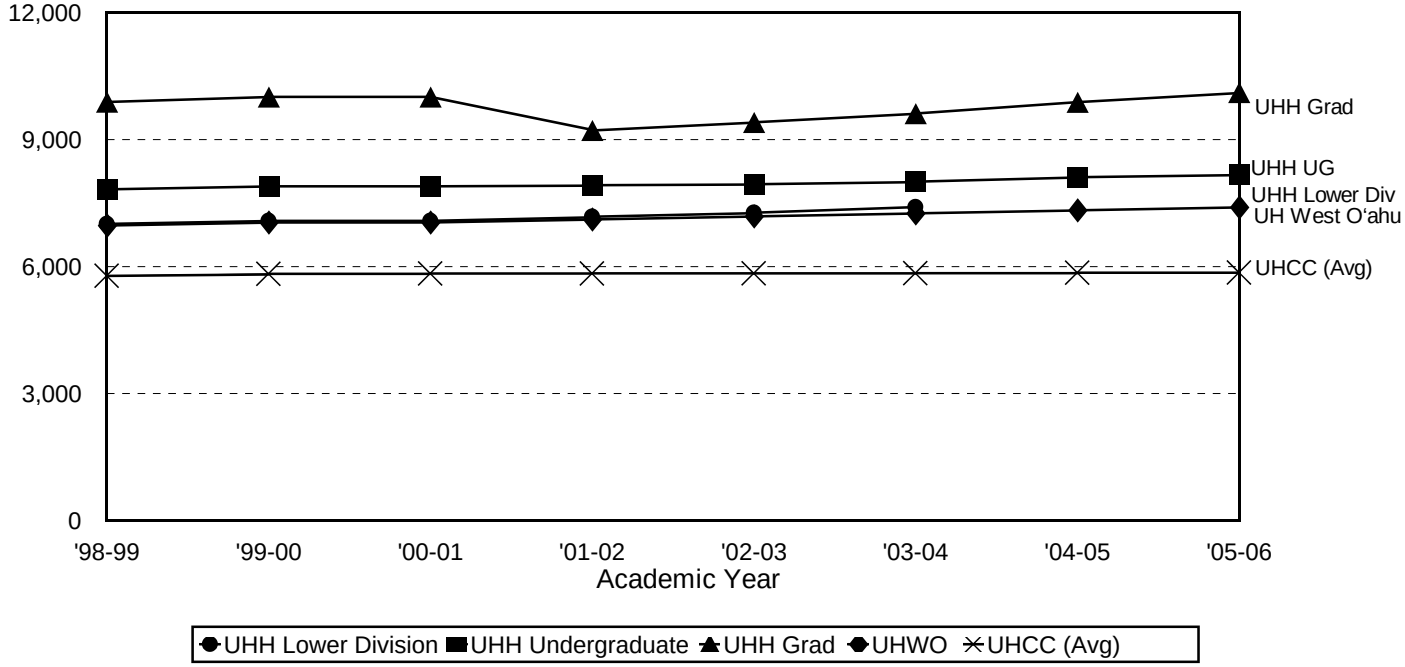

Note: Effective AY 2003-04, UH Hilo eliminated its lower division tuition rate. UH Hilo undergraduate students previously enrolled in 2002-03 as classified freshmen or classified sophomores and continuing their enrollment in fall 2003 as classified freshmen or classified sophomores are grandfathered at the lower division tuition rate for AY 2003-04.

TABLE 1
ANNUAL FULL-TIME TUITION AND FEES (12 credits)
UNIVERSITY OF HAWAI‘I
AY 1998-99 TO AY 2005-06

CAMPUS	ACADEMIC YEAR															
	1998-99		1999-00		2000-01		2001-02		2002-03		2003-04		2004-05		2005-06	
	$	% Chg	$	% Chg	$	% Chg	$	% Chg	$	% Chg	$	% Chg	$	% Chg	$	% Chg
UH MANOA																
Undergraduate																
Resident	3,045.40	3.3	3,141.40	3.2	3,156.40	0.5	3,252.40	3.0	3,348.40	3.0	3,464.40	3.5	3,580.40	3.3	3,696.40	3.2
Non-resident	9,525.40	1.0	9,621.40	1.0	9,636.40	0.2	9,732.40	1.0	9,828.40	1.0	9,944.40	1.2	10,060.40	1.2	10,176.40	1.2
Graduate																
Resident	4,029.40	3.1	4,149.40	3.0	4,164.40	0.4	4,308.40	3.5	4,452.40	3.3	4,616.40	3.7	4,804.40	4.1	5,012.40	4.3
Non-resident	9,957.40	1.2	10,077.40	1.2	10,092.40	0.1	10,308.40	2.1	10,524.40	2.1	10,760.40	2.2	11,020.40	2.4	11,300.40	2.5
Undergrad Nursing & Dental Hyg 1/																
Resident			4,141.40	NA	4,156.40	0.4	4,252.40	2.3	4,348.40	2.3	4,464.40	2.7	4,580.40	2.6	4,696.40	2.5
Non-resident			10,621.40	NA	10,636.40	0.1	10,732.40	0.9	10,828.40	0.9	10,944.40	1.1	11,060.40	1.1	11,176.40	1.0
Graduate Nursing 2/																
Resident			6,141.40	NA	6,420.40	4.5	6,684.40	4.1	6,948.40	3.9	7,232.40	4.1	7,516.40	3.9	7,820.40	4.0
Non-resident			12,069.40	NA	12,348.40	2.3	12,612.40	2.1	12,924.40	2.5	13,256.40	2.6	13,588.40	2.5	13,940.40	2.6
Graduate CBA Masters 3/																
Resident							5,052.40	NA	6,132.40	21.4	7,472.40	21.9	9,100.40	21.8	11,108.40	22.1
Non-resident							11,076.40	NA	12,180.40	10.0	13,400.40	10.0	14,716.40	9.8	16,244.40	10.4
Graduate CBA MAcc 4/																
Resident											5,600.40	N/A	6,810.40	21.6	8,324.40	22.2
Non-resident											11,816.40	N/A	13,002.40	10.0	14,324.40	10.2
Law JD 5/																
Resident	8,123.40	14.2	8,627.40	6.2	9,194.40	6.6	9,746.40	6.0	10,322.40	5.9	10,942.40	6.0	11,610.40	6.1	12,302.40	6.0
Non-resident	14,219.40	5.0	14,939.40	5.1	15,698.40	5.1	16,634.40	6.0	17,594.40	5.8	18,646.40	6.0	19,770.40	6.0	20,966.40	6.0
Law LLM 6/																
Resident											19,630.40	N/A	20,826.40	6.1	22,070.40	6.0
Non-resident											19,630.40	N/A	20,826.40	6.1	22,070.40	6.0
Medicine																
Resident	10,931.40	2.2	12,947.40	18.4	13,346.40	3.1	13,754.40	3.1	14,330.40	4.2	14,950.40	4.3	15,594.40	4.3	16,262.40	4.3
Non-resident	24,635.40	1.0	25,883.40	5.1	26,666.40	3.0	27,458.40	3.0	28,034.40	2.1	28,654.40	2.2	29,298.40	2.2	29,966.40	2.3

TABLE 1 (cont.)

CAMPUS	ACADEMIC YEAR															
	1998-99		1999-00		2000-01		2001-02		2002-03		2003-04		2004-05		2005-06	
	$	% Chg	$	% Chg	$	% Chg	$	% Chg	$	% Chg	$	% Chg	$	% Chg	$	% Chg
UH HILO																
Lower Division 7/																
Resident	1,394.00	5.4	1,466.00	5.2	1,466.00	0.0	1,562.00	6.5	1,658.00	6.1	*1,792.00*	8.1				
Non-resident	7,010.00	1.0	7,082.00	1.0	7,082.00	0.0	7,178.00	1.4	7,274.00	1.3	*7,408.00*	1.8				
Undergraduate 7/																
Resident	2,258.00	3.3	2,330.00	3.2	2,330.00	0.0	2,354.00	1.0	2,378.00	1.0	2,440.00	2.6	2,543.00	4.2	2,603.00	2.4
Non-resident	7,826.00	0.9	7,898.00	0.9	7,898.00	0.0	7,922.00	0.3	7,946.00	0.3	8,008.00	0.8	8,111.00	1.3	8,171.00	0.7
Graduate 8/																
Resident	3,962.00	NA	4,082.00	3.0	4,082.00	0.0	3,818.00	-6.5	3,938.00	3.1	4,096.00	4.0	4,295.00	4.9	4,451.00	3.6
Non-resident	9,890.00	NA	10,010.00	1.2	10,010.00	0.0	9,218.00	-7.9	9,410.00	2.1	9,616.00	2.2	9,887.00	2.8	10,115.00	2.3
UH WEST O'AHU																
Resident	1,834.00	4.1	1,906.00	3.9	1,906.00	0.0	1,978.00	3.8	2,050.00	3.6	2,122.00	3.5	2,194.00	3.4	2,266.00	3.3
Non-resident	6,970.00	1.0	7,042.00	1.0	7,042.00	0.0	7,114.00	1.0	7,186.00	1.0	7,258.00	1.0	7,330.00	1.0	7,402.00	1.0
UH COMMUNITY COLLEGES 9/																
UHCC Average																
Resident	1,004.43	5.0	1,052.42	4.8	1,061.00	0.8	1,063.14	0.2	1,064.58	0.1	1,116.14	4.8	1,175.86	5.4	1,225.58	4.2
Non-resident	5,780.43	0.8	5,828.42	0.8	5,837.00	0.1	5,839.14	<0.1	5,840.58	<0.1	5,844.14	0.1	5,855.86	0.2	5,857.58	<0.1
Hawai'i																
Resident	1,034.00	4.9	1,082.00	4.6	1,082.00	0.0	1,082.00	0.0	1,082.00	0.0	1,130.00	4.4	1,240.00	9.7	1,300.00	4.8
Non-resident	5,810.00	0.8	5,858.00	0.8	5,858.00	0.0	5,858.00	0.0	5,858.00	0.0	5,858.00	0.0	5,920.00	1.1	5,932.00	0.2
Honolulu																
Resident	994.00	5.1	1,042.00	4.8	1,052.00	1.0	1,052.00	0.0	1,062.00	1.0	1,110.00	4.5	1,158.00	4.3	1,206.00	4.1
Non-resident	5,770.00	0.8	5,818.00	0.8	5,828.00	0.2	5,828.00	0.0	5,838.00	0.2	5,838.00	0.0	5,838.00	0.0	5,838.00	0.0
Kapi'olani																
Resident	1,004.00	5.0	1,052.00	4.8	1,092.00	3.8	1,092.00	0.0	1,092.00	0.0	1,140.00	4.4	1,188.00	4.2	1,236.00	4.0
Non-resident	5,780.00	0.8	5,828.00	0.8	5,868.00	0.7	5,868.00	0.0	5,868.00	0.0	5,868.00	0.0	5,868.00	0.0	5,868.00	0.0
Kaua'i																
Resident	994.00	5.1	1,042.00	4.8	1,042.00	0.0	1,057.00	1.4	1,057.00	0.0	1,110.00	5.0	1,158.00	4.3	1,206.00	4.1
Non-resident	5,770.00	0.8	5,818.00	0.8	5,818.00	0.0	5,833.00	0.3	5,833.00	0.0	5,838.00	0.1	5,838.00	0.0	5,838.00	0.0
Leeward																
Resident	999.00	5.0	1,047.00	4.8	1,057.00	1.0	1,057.00	0.0	1,057.00	0.0	1,105.00	4.5	1,153.00	4.3	1,201.00	4.2
Non-resident	5,775.00	0.8	5,823.00	0.8	5,833.00	0.2	5,833.00	0.0	5,833.00	0.0	5,833.00	0.0	5,833.00	0.0	5,833.00	0.0

TABLE 1 (cont.)

CAMPUS	ACADEMIC YEAR															
	1998-99		1999-00		2000-01		2001-02		2002-03		2003-04		2004-05		2005-06	
	$	% Chg	$	% Chg	$	% Chg	$	% Chg	$	% Chg	$	% Chg	$	% Chg	$	% Chg
Maui																
Resident.....	1,002.00	5.0	1,050.00	4.8	1,050.00	0.0	1,050.00	0.0	1,050.00	0.0	1,098.00	4.6	1,166.00	6.2	1,214.00	4.1
Non-resident.....	5,778.00	0.8	5,826.00	0.8	5,826.00	0.0	5,826.00	0.0	5,826.00	0.0	5,826.00	0.0	5,846.00	0.3	5,846.00	0.0
Windward																
Resident.....	1,004.00	5.0	1,052.00	4.8	1,052.00	0.0	1,052.00	0.0	1,052.00	0.0	1,120.00	6.5	1,168.00	4.3	1,216.00	4.1
Non-resident.....	5,780.00	0.8	5,828.00	0.8	5,828.00	0.0	5,828.00	0.0	5,828.00	0.0	5,848.00	0.3	5,848.00	0.0	5,848.00	0.0

Note: Tuition and fees are subject to change.

1/ Effective AY 1999-00, undergraduate resident and non-resident nursing and dental hygiene students at UHM enrolled in clinical courses in the regular program and through distance learning pay a $500 per semester professional fee for no more than six semesters.

2/ Nursing graduate tuition was established in AY 1999-00.

3/ College of Business Administration graduate tuition was established in AY 2001-02 and applies to current and future masters degrees offered by the college, except the Master of Accountancy program. The CBA masters degrees offered in executive format charge the resident tuition established here plus additional fees delegated to and approved by the President.

4/ Master of Accountancy (MAcc) tuition was established in AY 2003-04.

5/ During AY 1997-98 and AY 1998-99, three separate law tuition rates were established and were based on the year of entry into the School of Law. Figures shown here reflect the tuition charged to the entering class of that academic year.

6/ Master in Law (LLM) tuition was established in AY 2003-04.

7/ Effective AY 2003-04, UH Hilo eliminated its lower division tuition rate. UH Hilo undergraduate students previously enrolled in 2002-03 as classified freshmen or classified sophomores and continuing their enrollment in fall 2003 as classified freshmen or classified sophomores are grandfathered at the lower division tuition schedule for AY 2003-04.

8/ UHH graduate tuition was established in AY 1998-99 and was based on UHM graduate tuition rates. In AY 2001-02, UHH established its own graduate tuition rate, separate from UHM.

9/ Effective AY 2001-02, UH community college tuition is charged on a per-credit basis for all enrolled credits. The amount shown here is based on 12 enrolled credits per semester and is shown for comparative purposes only. Student fees vary at each campus, so a 12-credit average fee is used.

TABLE 2
FULL-TIME TUITION AND FEES SCHEDULE (12 credits) 1/
UNIVERSITY OF HAWAI'I
AY 2005-06

CAMPUS	RESIDENT						NON-RESIDENT					
	Semester			Annual			Semester			Annual		
	Tuition	Fees	Total	Tuition	Fees	Total	Tuition	Fees	Total	Tuition	Fees	Total
UH MANOA												
Undergraduate ……	1,752.00	96.20	1,848.20	3,504.00	192.40	3,696.40	4,992.00	96.20	5,088.20	9,984.00	192.40	10,176.40
Graduate ……	2,400.00	106.20	2,506.20	4,800.00	212.40	5,012.40	5,544.00	106.20	5,650.20	11,088.00	212.40	11,300.40
Undergrad-Nursing & DH 2/ ……	1,752.00	596.20	2,348.20	3,504.00	1,192.40	4,696.40	4,992.00	596.20	5,588.20	9,984.00	1,192.40	11,176.40
Graduate-Nursing ……	3,804.00	106.20	3,910.20	7,608.00	212.40	7,820.40	6,864.00	106.20	6,970.20	13,728.00	212.40	13,940.40
Graduate - CBA Masters 3/ ……	5,448.00	106.20	5,554.20	10,896.00	212.40	11,108.40	8,016.00	106.20	8,122.20	16,032.00	212.40	16,244.40
Graduate - CBA MAcc ……	4,056.00	106.20	4,162.20	8,112.00	212.40	8,324.40	7,056.00	106.20	7,162.20	14,112.00	212.40	14,324.40
Law - JD ……	6,060.00	91.20	6,151.20	12,120.00	182.40	12,302.40	10,392.00	91.20	10,483.20	20,784.00	182.40	20,966.40
Law - LLM ……	10,944.00	91.20	11,035.20	21,888.00	182.40	22,070.40	10,944.00	91.20	11,035.20	21,888.00	182.40	22,070.40
Medicine ……	8,040.00	91.20	8,131.20	16,080.00	182.40	16,262.40	14,892.00	91.20	14,983.20	29,784.00	182.40	29,966.40
UH HILO												
Undergraduate 4/ ……	1,236.00	69.00	1,305.00	2,472.00	131.00	2,603.00	4,020.00	69.00	4,089.00	8,040.00	131.00	8,171.00
Graduate 4/ ……	2,160.00	69.00	2,229.00	4,320.00	131.00	4,451.00	4,992.00	69.00	5,061.00	9,984.00	131.00	10,115.00
UH WEST O'AHU ……	1,128.00	5.00	1,133.00	2,256.00	10.00	2,266.00	3,696.00	5.00	3,701.00	7,392.00	10.00	7,402.00
UH COMMUNITY COLLEGES 5/												
Hawai'i ……	588.00	62.00	650.00	1,176.00	124.00	1,300.00	2,904.00	62.00	2,966.00	5,808.00	124.00	5,932.00
Honolulu ……	588.00	15.00	603.00	1,176.00	30.00	1,206.00	2,904.00	15.00	2,919.00	5,808.00	30.00	5,838.00
Kapi'olani ……	588.00	30.00	618.00	1,176.00	60.00	1,236.00	2,904.00	30.00	2,934.00	5,808.00	60.00	5,868.00
Kaua'i ……	588.00	15.00	603.00	1,176.00	30.00	1,206.00	2,904.00	15.00	2,919.00	5,808.00	30.00	5,838.00
Leeward ……	588.00	12.50	600.50	1,176.00	25.00	1,201.00	2,904.00	12.50	2,916.50	5,808.00	25.00	5,833.00

TABLE 2 (cont.)

CAMPUS	RESIDENT						NON-RESIDENT					
	Semester			Annual			Semester			Annual		
	Tuition	Fees	Total	Tuition	Fees	Total	Tuition	Fees	Total	Tuition	Fees	Total
Leeward ……	588.00	12.50	600.50	1,176.00	25.00	1,201.00	2,904.00	12.50	2,916.50	5,808.00	25.00	5,833.00
Maui ……	588.00	19.00	607.00	1,176.00	38.00	1,214.00	2,904.00	19.00	2,923.00	5,808.00	38.00	5,846.00
Windward ……	588.00	20.00	608.00	1,176.00	40.00	1,216.00	2,904.00	20.00	2,924.00	5,808.00	40.00	5,848.00
UHCC Average ……	588.00	24.79	612.79	1,176.00	49.58	1,225.58	2,904.00	24.79	2,928.79	5,808.00	49.58	5,857.58

Note: Tuition and fees are subject to change.

1/ Unless a special tuition schedule applies, regular day tuition applies to any credit course offered throughout the year for which a General Fund appropriation is authorized.

2/ Undergraduate resident and non-resident nursing and dental hygiene students at UHM enrolled in clinical courses in the regular program and through distance learning also pay a $500 per semester professional fee for no more than six semesters.

3/ CBA graduate tuition applies to current and future masters degrees offered by the UHM College of Business Administration, except the Master of Accountancy program. The CBA masters degrees offered in executive format charge the resident tuition established here plus additional fees delegated to and approved by the President.

4/ Fees include a $7 per year student health fee.

5/ UH community college tuition is charged on a per-credit basis for all enrolled credits. The amount shown here is based on 12 enrolled credits per semester, and is shown for comparative purposes only. The per-credit rate is $49 per credit for residents, and $242 per credit for non-residents. Student fees vary at each campus, so a 12-credit average fee is used.

Source: Executive Memorandum No. 03-05, July 16, 2003; Office of the Dean of Student Services (UH Community College campuses, UH West O‘ahu); Office of the Vice Chancellor for Student Affairs (UH Hilo); Admissions & Records and School of Law (UH Manoa).

TABLE 3
SEMESTER PART-TIME TUITION & FEES SCHEDULE (1-11 credits) 1/
UNIVERSITY OF HAWAI‘I
AY 2005-06

CAMPUS	RESIDENT			NON-RESIDENT		
	Semester			Semester		
	Tuition	Fees	Total	Tuition	Fees	Total
UH Manoa						
Undergraduate						
1 credit	146.00	88.80	234.80	416.00	88.80	504.80
2 credits	292.00	89.10	381.10	832.00	89.10	921.10
3 credits	438.00	89.40	527.40	1,248.00	89.40	1,337.40
4 credits	584.00	89.70	673.70	1,664.00	89.70	1,753.70
5 credits	730.00	90.00	820.00	2,080.00	90.00	2,170.00
6 credits	876.00	90.30	966.30	2,496.00	90.30	2,586.30
7 credits	1,022.00	90.60	1,112.60	2,912.00	90.60	3,002.60
8 credits	1,168.00	90.90	1,258.90	3,328.00	90.90	3,418.90
9 credits	1,314.00	91.20	1,405.20	3,744.00	91.20	3,835.20
10 credits	1,460.00	91.20	1,551.20	4,160.00	91.20	4,251.20
11 credits	1,606.00	91.20	1,697.20	4,576.00	91.20	4,667.20
Graduate						
1 credit	200.00	103.80	303.80	462.00	103.80	565.80
2 credits	400.00	104.10	504.10	924.00	104.10	1,028.10
3 credits	600.00	104.40	704.40	1,386.00	104.40	1,490.40
4 credits	800.00	104.70	904.70	1,848.00	104.70	1,952.70
5 credits	1,000.00	105.00	1,105.00	2,310.00	105.00	2,415.00
6 credits	1,200.00	105.30	1,305.30	2,772.00	105.30	2,877.30
7 credits	1,400.00	105.60	1,505.60	3,234.00	105.60	3,339.60
8 credits	1,600.00	105.90	1,705.90	3,696.00	105.90	3,801.90
9 credits	1,800.00	106.20	1,906.20	4,158.00	106.20	4,264.20
10 credits	2,000.00	106.20	2,106.20	4,620.00	106.20	4,726.20
11 credits	2,200.00	106.20	2,306.20	5,082.00	106.20	5,188.20
Undergrad-Nursing & DH 2/						
1 credit	146.00	588.80	734.80	416.00	588.80	1,004.80
2 credits	292.00	589.10	881.10	832.00	589.10	1,421.10
3 credits	438.00	589.40	1,027.40	1,248.00	589.40	1,837.40
4 credits	584.00	589.70	1,173.70	1,664.00	589.70	2,253.70
5 credits	730.00	590.00	1,320.00	2,080.00	590.00	2,670.00
6 credits	876.00	590.30	1,466.30	2,496.00	590.30	3,086.30
7 credits	1,022.00	590.60	1,612.60	2,912.00	590.60	3,502.60
8 credits	1,168.00	590.90	1,758.90	3,328.00	590.90	3,918.90
9 credits	1,314.00	591.20	1,905.20	3,744.00	591.20	4,335.20
10 credits	1,460.00	591.20	2,051.20	4,160.00	591.20	4,751.20
11 credits	1,606.00	591.20	2,197.20	4,576.00	591.20	5,167.20
Graduate-Nursing						
1 credit	317.00	103.80	420.80	572.00	103.80	675.80
2 credits	634.00	104.10	738.10	1,144.00	104.10	1,248.10
3 credits	951.00	104.40	1,055.40	1,716.00	104.40	1,820.40
4 credits	1,268.00	104.70	1,372.70	2,288.00	104.70	2,392.70
5 credits	1,585.00	105.00	1,690.00	2,860.00	105.00	2,965.00
6 credits	1,902.00	105.30	2,007.30	3,432.00	105.30	3,537.30
7 credits	2,219.00	105.60	2,324.60	4,004.00	105.60	4,109.60
8 credits	2,536.00	105.90	2,641.90	4,576.00	105.90	4,681.90
9 credits	2,853.00	106.20	2,959.20	5,148.00	106.20	5,254.20
10 credits	3,170.00	106.20	3,276.20	5,720.00	106.20	5,826.20
11 credits	3,487.00	106.20	3,593.20	6,292.00	106.20	6,398.20

TABLE 3 (cont.)

CAMPUS	RESIDENT			NON-RESIDENT		
	Semester			Semester		
	Tuition	Fees	Total	Tuition	Fees	Total
Graduate-CBA Masters 3/						
1 credit	454.00	103.80	557.80	668.00	103.80	771.80
2 credits	908.00	104.10	1,012.10	1,336.00	104.10	1,440.10
3 credits	1,362.00	104.40	1,466.40	2,004.00	104.40	2,108.40
4 credits	1,816.00	104.70	1,920.70	2,672.00	104.70	2,776.70
5 credits	2,270.00	105.00	2,375.00	3,340.00	105.00	3,445.00
6 credits	2,724.00	105.30	2,829.30	4,008.00	105.30	4,113.30
7 credits	3,178.00	105.60	3,283.60	4,676.00	105.60	4,781.60
8 credits	3,632.00	105.90	3,737.90	5,344.00	105.90	5,449.90
9 credits	4,086.00	106.20	4,192.20	6,012.00	106.20	6,118.20
10 credits	4,540.00	106.20	4,646.20	6,680.00	106.20	6,786.20
11 credits	4,994.00	106.20	5,100.20	7,348.00	106.20	7,454.20
Graduate-CBA MAcc						
1 credit	338.00	103.80	441.80	588.00	103.80	691.80
2 credits	676.00	104.10	780.10	1,176.00	104.10	1,280.10
3 credits	1,014.00	104.40	1,118.40	1,764.00	104.40	1,868.40
4 credits	1,352.00	104.70	1,456.70	2,352.00	104.70	2,456.70
5 credits	1,690.00	105.00	1,795.00	2,940.00	105.00	3,045.00
6 credits	2,028.00	105.30	2,133.30	3,528.00	105.30	3,633.30
7 credits	2,366.00	105.60	2,471.60	4,116.00	105.60	4,221.60
8 credits	2,704.00	105.90	2,809.90	4,704.00	105.90	4,809.90
9 credits	3,042.00	106.20	3,148.20	5,292.00	106.20	5,398.20
10 credits	3,380.00	106.20	3,486.20	5,880.00	106.20	5,986.20
11 credits	3,718.00	106.20	3,824.20	6,468.00	106.20	6,574.20
Law - JD						
1 credit	505.00	88.80	593.80	866.00	88.80	954.80
2 credits	1,010.00	89.10	1,099.10	1,732.00	89.10	1,821.10
3 credits	1,515.00	89.40	1,604.40	2,598.00	89.40	2,687.40
4 credits	2,020.00	89.70	2,109.70	3,464.00	89.70	3,553.70
5 credits	2,525.00	90.00	2,615.00	4,330.00	90.00	4,420.00
6 credits	3,030.00	90.30	3,120.30	5,196.00	90.30	5,286.30
7 credits	3,535.00	90.60	3,625.60	6,062.00	90.60	6,152.60
8 credits	4,040.00	90.90	4,130.90	6,928.00	90.90	7,018.90
9 credits	4,545.00	91.20	4,636.20	7,794.00	91.20	7,885.20
10 credits	5,050.00	91.20	5,141.20	8,660.00	91.20	8,751.20
11 credits	5,555.00	91.20	5,646.20	9,526.00	91.20	9,617.20
Law - LLM						
1 credit	912.00	88.80	1,000.80	912.00	88.80	1,000.80
2 credits	1,824.00	89.10	1,913.10	1,824.00	89.10	1,913.10
3 credits	2,736.00	89.40	2,825.40	2,736.00	89.40	2,825.40
4 credits	3,648.00	89.70	3,737.70	3,648.00	89.70	3,737.70
5 credits	4,560.00	90.00	4,650.00	4,560.00	90.00	4,650.00
6 credits	5,472.00	90.30	5,562.30	5,472.00	90.30	5,562.30
7 credits	6,384.00	90.60	6,474.60	6,384.00	90.60	6,474.60
8 credits	7,296.00	90.90	7,386.90	7,296.00	90.90	7,386.90
9 credits	8,208.00	91.20	8,299.20	8,208.00	91.20	8,299.20
10 credits	9,120.00	91.20	9,211.20	9,120.00	91.20	9,211.20
11 credits	10,032.00	91.20	10,123.20	10,032.00	91.20	10,123.20
Medicine						
1 credit	670.00	88.80	758.80	1,241.00	88.80	1,329.80
2 credits	1,340.00	89.10	1,429.10	2,482.00	89.10	2,571.10
3 credits	2,010.00	89.40	2,099.40	3,723.00	89.40	3,812.40
4 credits	2,680.00	89.70	2,769.70	4,964.00	89.70	5,053.70
5 credits	3,350.00	90.00	3,440.00	6,205.00	90.00	6,295.00

TABLE 3 (cont.)

CAMPUS	RESIDENT			NON-RESIDENT		
	Semester			Semester		
	Tuition	Fees	Total	Tuition	Fees	Total
6 credits	4,020.00	90.30	4,110.30	7,446.00	90.30	7,536.30
7 credits	4,690.00	90.60	4,780.60	8,687.00	90.60	8,777.60
8 credits	5,360.00	90.90	5,450.90	9,928.00	90.90	10,018.90
9 credits	6,030.00	91.20	6,121.20	11,169.00	91.20	11,260.20
10 credits	6,700.00	91.20	6,791.20	12,410.00	91.20	12,501.20
11 credits	7,370.00	91.20	7,461.20	13,651.00	91.20	13,742.20
UH Hilo 4/						
Undergraduate						
1 credit	103.00	34.50	137.50	335.00	34.50	369.50
2 credits	206.00	34.50	240.50	670.00	34.50	704.50
3 credits	309.00	34.50	343.50	1,005.00	34.50	1,039.50
4 credits	412.00	34.50	446.50	1,340.00	34.50	1,374.50
5 credits	515.00	69.00	584.00	1,675.00	69.00	1,744.00
6 credits	618.00	69.00	687.00	2,010.00	69.00	2,079.00
7 credits	721.00	69.00	790.00	2,345.00	69.00	2,414.00
8 credits	824.00	69.00	893.00	2,680.00	69.00	2,749.00
9 credits	927.00	69.00	996.00	3,015.00	69.00	3,084.00
10 credits	1,030.00	69.00	1,099.00	3,350.00	69.00	3,419.00
11 credits	1,133.00	69.00	1,202.00	3,685.00	69.00	3,754.00
Graduate						
1 credit	180.00	34.50	214.50	416.00	34.50	450.50
2 credits	360.00	34.50	394.50	832.00	34.50	866.50
3 credits	540.00	34.50	574.50	1,248.00	34.50	1,282.50
4 credits	720.00	34.50	754.50	1,664.00	34.50	1,698.50
5 credits	900.00	69.00	969.00	2,080.00	69.00	2,149.00
6 credits	1,080.00	69.00	1,149.00	2,496.00	69.00	2,565.00
7 credits	1,260.00	69.00	1,329.00	2,912.00	69.00	2,981.00
8 credits	1,440.00	69.00	1,509.00	3,328.00	69.00	3,397.00
9 credits	1,620.00	69.00	1,689.00	3,744.00	69.00	3,813.00
10 credits	1,800.00	69.00	1,869.00	4,160.00	69.00	4,229.00
11 credits	1,980.00	69.00	2,049.00	4,576.00	69.00	4,645.00
UH West O‘ahu						
1 credit	94.00	5.00	99.00	308.00	5.00	313.00
2 credits	188.00	5.00	193.00	616.00	5.00	621.00
3 credits	282.00	5.00	287.00	924.00	5.00	929.00
4 credits	376.00	5.00	381.00	1,232.00	5.00	1,237.00
5 credits	470.00	5.00	475.00	1,540.00	5.00	1,545.00
6 credits	564.00	5.00	569.00	1,848.00	5.00	1,853.00
7 credits	658.00	5.00	663.00	2,156.00	5.00	2,161.00
8 credits	752.00	5.00	757.00	2,464.00	5.00	2,469.00
9 credits	846.00	5.00	851.00	2,772.00	5.00	2,777.00
10 credits	940.00	5.00	945.00	3,080.00	5.00	3,085.00
11 credits	1,034.00	5.00	1,039.00	3,388.00	5.00	3,393.00
UH Community Colleges 5/						
Hawai‘i						
1 credit	49.00	31.00	80.00	242.00	31.00	273.00
2 credits	98.00	31.00	129.00	484.00	31.00	515.00
3 credits	147.00	31.00	178.00	726.00	31.00	757.00
4 credits	196.00	31.00	227.00	968.00	31.00	999.00
5 credits	245.00	62.00	307.00	1,210.00	62.00	1,272.00
6 credits	294.00	62.00	356.00	1,452.00	62.00	1,514.00
7 credits	343.00	62.00	405.00	1,694.00	62.00	1,756.00
8 credits	392.00	62.00	454.00	1,936.00	62.00	1,998.00

TABLE 3 (cont.)

CAMPUS	RESIDENT			NON-RESIDENT		
	Semester			Semester		
	Tuition	Fees	Total	Tuition	Fees	Total
9 credits.....	441.00	62.00	503.00	2,178.00	62.00	2,240.00
10 credits.....	490.00	62.00	552.00	2,420.00	62.00	2,482.00
11 credits.....	539.00	62.00	601.00	2,662.00	62.00	2,724.00
Honolulu						
1 credit.....	49.00	10.50	59.50	242.00	10.50	252.50
2 credits.....	98.00	11.00	109.00	484.00	11.00	495.00
3 credits.....	147.00	11.50	158.50	726.00	11.50	737.50
4 credits.....	196.00	12.00	208.00	968.00	12.00	980.00
5 credits.....	245.00	12.50	257.50	1,210.00	12.50	1,222.50
6 credits.....	294.00	13.00	307.00	1,452.00	13.00	1,465.00
7 credits.....	343.00	13.50	356.50	1,694.00	13.50	1,707.50
8 credits.....	392.00	14.00	406.00	1,936.00	14.00	1,950.00
9 credits.....	441.00	14.50	455.50	2,178.00	14.50	2,192.50
10 credits.....	490.00	15.00	505.00	2,420.00	15.00	2,435.00
11 credits.....	539.00	15.00	554.00	2,662.00	15.00	2,677.00
Kapiʻolani						
1 credit.....	49.00	12.00	61.00	242.00	12.00	254.00
2 credits.....	98.00	14.00	112.00	484.00	14.00	498.00
3 credits.....	147.00	16.00	163.00	726.00	16.00	742.00
4 credits.....	196.00	18.00	214.00	968.00	18.00	986.00
5 credits.....	245.00	20.00	265.00	1,210.00	20.00	1,230.00
6 credits.....	294.00	22.00	316.00	1,452.00	22.00	1,474.00
7 credits.....	343.00	24.00	367.00	1,694.00	24.00	1,718.00
8 credits.....	392.00	26.00	418.00	1,936.00	26.00	1,962.00
9 credits.....	441.00	28.00	469.00	2,178.00	28.00	2,206.00
10 credits.....	490.00	30.00	520.00	2,420.00	30.00	2,450.00
11 credits.....	539.00	30.00	569.00	2,662.00	30.00	2,692.00
Kauai 6/						
1 credit.....	49.00	1.25	50.25	242.00	1.25	243.25
2 credits.....	98.00	2.50	100.50	484.00	2.50	486.50
3 credits.....	147.00	3.75	150.75	726.00	3.75	729.75
4 credits.....	196.00	5.00	201.00	968.00	5.00	973.00
5 credits.....	245.00	6.25	251.25	1,210.00	6.25	1,216.25
6 credits.....	294.00	7.50	301.50	1,452.00	7.50	1,459.50
7 credits.....	343.00	8.75	351.75	1,694.00	8.75	1,702.75
8 credits.....	392.00	10.00	402.00	1,936.00	10.00	1,946.00
9 credits.....	441.00	11.25	452.25	2,178.00	11.25	2,189.25
10 credits.....	490.00	12.50	502.50	2,420.00	12.50	2,432.50
11 credits.....	539.00	13.75	552.75	2,662.00	13.75	2,675.75
Leeward						
1 credit.....	49.00	8.00	57.00	242.00	8.00	250.00
2 credits.....	98.00	8.50	106.50	484.00	8.50	492.50
3 credits.....	147.00	9.00	156.00	726.00	9.00	735.00
4 credits.....	196.00	9.50	205.50	968.00	9.50	977.50
5 credits.....	245.00	10.00	255.00	1,210.00	10.00	1,220.00
6 credits.....	294.00	10.50	304.50	1,452.00	10.50	1,462.50
7 credits.....	343.00	11.00	354.00	1,694.00	11.00	1,705.00
8 credits.....	392.00	11.50	403.50	1,936.00	11.50	1,947.50
9 credits.....	441.00	12.00	453.00	2,178.00	12.00	2,190.00
10 credits.....	490.00	12.50	502.50	2,420.00	12.50	2,432.50
11 credits.....	539.00	12.50	551.50	2,662.00	12.50	2,674.50

TABLE 3 (cont.)

CAMPUS	RESIDENT			NON-RESIDENT		
	Semester			Semester		
	Tuition	Fees	Total	Tuition	Fees	Total
Maui						
1 credit.....	49.00	6.00	55.00	242.00	6.00	248.00
2 credits.....	98.00	8.00	106.00	484.00	8.00	492.00
3 credits.....	147.00	10.00	157.00	726.00	10.00	736.00
4 credits.....	196.00	12.00	208.00	968.00	12.00	980.00
5 credits.....	245.00	14.00	259.00	1,210.00	14.00	1,224.00
6 credits.....	294.00	16.00	310.00	1,452.00	16.00	1,468.00
7 credits.....	343.00	18.00	361.00	1,694.00	18.00	1,712.00
8 credits.....	392.00	19.00	411.00	1,936.00	19.00	1,955.00
9 credits.....	441.00	19.00	460.00	2,178.00	19.00	2,197.00
10 credits.....	490.00	19.00	509.00	2,420.00	19.00	2,439.00
11 credits.....	539.00	19.00	558.00	2,662.00	19.00	2,681.00
Windward						
1 credit.....	49.00	2.00	51.00	242.00	2.00	244.00
2 credits.....	98.00	4.00	102.00	484.00	4.00	488.00
3 credits.....	147.00	6.00	153.00	726.00	6.00	732.00
4 credits.....	196.00	8.00	204.00	968.00	8.00	976.00
5 credits.....	245.00	10.00	255.00	1,210.00	10.00	1,220.00
6 credits.....	294.00	12.00	306.00	1,452.00	12.00	1,464.00
7 credits.....	343.00	14.00	357.00	1,694.00	14.00	1,708.00
8 credits.....	392.00	16.00	408.00	1,936.00	16.00	1,952.00
9 credits.....	441.00	18.00	459.00	2,178.00	18.00	2,196.00
10 credits.....	490.00	20.00	510.00	2,420.00	20.00	2,440.00
11 credits.....	539.00	20.00	559.00	2,662.00	20.00	2,682.00
UHCC Average						
1 credit.....	49.00	10.11	59.11	242.00	10.11	252.11
2 credits.....	98.00	11.29	109.29	484.00	11.29	495.29
3 credits.....	147.00	12.46	159.46	726.00	12.46	738.46
4 credits.....	196.00	13.64	209.64	968.00	13.64	981.64
5 credits.....	245.00	19.25	264.25	1,210.00	19.25	1,229.25
6 credits.....	294.00	20.43	314.43	1,452.00	20.43	1,472.43
7 credits.....	343.00	21.61	364.61	1,694.00	21.61	1,715.61
8 credits.....	392.00	22.64	414.64	1,936.00	22.64	1,958.64
9 credits.....	441.00	23.54	464.54	2,178.00	23.54	2,201.54
10 credits.....	490.00	24.43	514.43	2,420.00	24.43	2,444.43
11 credits.....	539.00	24.61	563.61	2,662.00	24.61	2,686.61

Note: Tuition and fees are subject to change.

1/ Unless a special tuition schedule applies, regular day tuition applies to any credit course offered throughout the year for which a General Fund appropriation is authorized.

2/ Undergraduate resident and non-resident nursing and dental hygiene students at UHM enrolled in clinical courses in the regular program and through distance learning also pay a $500 per semester professional fee for no more than six semesters.

3/ CBA graduate tuition applies to current and future masters degrees offered by the UHM College of Business Administration, except the Master of Accountancy program. The CBA masters degrees offered in executive format charge the resident tuition established here plus additional fees delegated to and approved by the President.

4/ Fees include a $7 per year student health fee.

5/ UH community college tuition is charged on a per-credit basis for all enrolled credits. Figures in this table show up to 11 credits. However, student are allowed to register for additional credits and pay the additional per-credit tuition charges.

6/ Kaua‘i Community College charges student fees of $1.25 per semester hour up to $15.00.

Source: Executive Memorandum No. 03-05, July 16, 2003; Office of the Dean of Student Services (UH Community College campuses and UH West O‘ahu); Office of the Vice Chancellor for Student Affairs (UH Hilo); Schedule of Classes (UH Manoa).

TABLE 4
PER-CREDIT-HOUR AND FULL-TIME SEMESTER TUITION SCHEDULE 1/
UNIVERSITY OF HAWAI'I
AY 2006-2007 THROUGH 2011-2012 2/
(Subject to Change, Excludes Fees)

CAMPUS	ACADEMIC YEAR																							
	2006-2007				2007-2008				2008 - 2009				2009 - 2010				2010 - 2011				2011 - 2012			
	Resident		Non-Resident		Resident		Non-Resident		Resident		Non-Resident		Resident		Non-Resident		Resident		Non-Resident		Resident		Non-Resident	
	Per SH	FT	Per SH	FT	Per SH	FT	Per SH	FT	Per SH	FT	Per SH	FT	Per SH	FT	Per SH	FT	Per SH	FT	Per SH	FT	Per SH	FT	Per SH	FT
UH MANOA 3/																								
Undergraduate 4/	180	2,160	508	6,096	214	2,568	600	7,200	248	2,976	692	8,304	282	3,384	784	9,408	316	3,792	876	10,512	350	4,200	968	11,616
Graduate	243	2,916	571	6,852	286	3,432	680	8,160	329	3,948	789	9,468	372	4,464	898	10,776	415	4,980	1,007	12,084	458	5,496	1,116	13,392
Graduate-Nursing	385	4,620	707	8,484	453	5,436	842	10,104	521	6,252	977	11,724	589	7,068	1,112	13,344	657	7,884	1,247	14,964	725	8,700	1,382	16,584
Graduate-CBA Masters 5/	454	5,448	678	8,136	454	5,448	688	8,256	538	6,456	826	9,912	622	7,464	964	11,568	706	8,472	1,102	13,224	790	9,480	1,240	14,880
Graduate - MAcc	412	4,944	647	7,764	454	5,448	688	8,256	538	6,456	826	9,912	622	7,464	964	11,568	706	8,472	1,102	13,224	790	9,480	1,240	14,880
Law - JD	537	6,444	943	11,316	569	6,828	1,020	12,240	601	7,212	1,097	13,164	633	7,596	1,174	14,088	665	7,980	1,251	15,012	697	8,364	1,328	15,936
Law - LLM	993	11,916	993	11,916	1,074	12,888	1,074	12,888	1,155	13,860	1,155	13,860	1,236	14,832	1,236	14,832	1,317	15,804	1,317	15,804	1,398	16,776	1,398	16,776
Medicine	761	9,132	1,461	17,532	852	10,224	1,681	20,172	943	11,316	1,901	22,812	1,034	12,408	2,121	25,452	1,125	13,500	2,341	28,092	1,216	14,592	2,561	30,732
UH HILO 3/																								
Undergraduate	125	1,500	398	4,776	147	1,764	461	5,532	169	2,028	524	6,288	191	2,292	587	7,044	213	2,556	650	7,800	235	2,820	713	8,556
Graduate	208	2,496	480	5,760	236	2,832	544	6,528	264	3,168	608	7,296	292	3,504	672	8,064	320	3,840	736	8,832	348	4,176	800	9,600
Pharmacy 6/					767	9,204	1,513	18,156	849	10,188	1,711	20,532	931	11,172	1,909	22,908	1,013	12,156	2,107	25,284	1,095	13,140	2,305	27,660
UH WEST O'AHU 3/	114	1,368	366	4,392	134	1,608	424	5,088	154	1,848	482	5,784	174	2,088	540	6,480	194	2,328	598	7,176	214	2,568	656	7,872
UH COMMUNITY COLLEGES 7/																								
High 8/	56	672	281	3,372	63	756	320	3,840	71	852	360	4,320	79	948	400	4,800	88	1,056	441	5,292	97	1,164	482	5,784
Low 8/	56	672	249	2,988	63	756	256	3,072	71	852	264	3,168	79	948	272	3,264	88	1,056	281	3,372	97	1,164	290	3,480

Note: Tuition rates are subject to change. Figures listed exclude fees.

1/ Unless a special tuition schedule applies, regular day tuition applies to any credit course offered throughout the year for which a General Fund appropriation is authorized.

2/ Tuition rates were approved by the Board of Regents, May 19, 2005, unless otherwise noted. Tuition schedules are subject to change. Fees are not included in figures.

3/ Full-time (FT) tuition applies to students enrolling for 12 or more credits at UH-Manoa, UH Hilo, and UH West O'ahu. In accordance with University concurrent enrollment policy, students enrolling at multiple institutions/campuses during the same term pay the applicable tuition at each campus.

4/ Undergraduate resident and non-resident nursing and dental hygiene students at UHM enrolled in clinical courses in the regular program and through distance learning also pay a $500 per semester professional fee for no more than six semesters.

5/ The CBA master degrees offered in executive format charge the resident tuition established here plus additional fees delegated to and approved by the President.

6/ The projected entry date for the first class of students at the UH Hilo College of Pharmacy is fall 2007.

7/ Community Colleges tuition is charged on a per-credit basis for all enrolled credits. The full-time amount shown is based on 12 enrolled credits, and shown for comparative purposes only.

8/ With appropriate notification, individual UH Community Colleges may elect to charge up to the UHCC high, but not below the UHCC low.

Source: Executive Memorandum No. 05-01, May 23, 2005

TABLE 5
CONTINUING EDUCATION & COMMUNITY SERVICE PER-CREDIT-TUITION SCHEDULE
UNIVERSITY OF HAWAI'I
AY 2005-06 THROUGH AY 2011-12 1/
(Subject to Change, Excludes Fees)

CAMPUS	ACADEMIC YEAR													
	2005-2006		2006-2007		2007 - 2008		2008 - 2009		2009 -2010		2010 - 2011		2011 - 2012	
	Resident	Non-Res	Resident	Non-Res	Resident	Non-Res	Resident	Non-Res	Resident	Non-Res	Resident	Non-Res	Resident	Non-Res
UH MANOA OUTREACH COLLEGE 2/														
Undergraduate 3/	146	416	180	508	214	600	248	692	282	784	316	876	350	968
Graduate	200	462	243	571	286	680	329	789	372	898	415	1007	458	1116
Graduate-Nursing	317	572	385	707	453	842	521	977	589	1112	657	1247	725	1382
Graduate-CBA Masters 4/	454	668	454	678	454	688	538	826	622	964	706	1102	790	1240
Graduate - MAcc	338	588	412	647	454	688	538	826	622	964	706	1102	790	1240
Law-JD	537	943	537	943	569	1020	601	1097	633	1174	665	1251	697	1328
Law-LLM	912	912	993	993	1074	1074	1155	1155	1236	1236	1317	1317	1398	1398
UH HILO CCECS 2/														
Undergraduate	103	335	125	398	147	461	169	524	191	587	213	650	235	713
Graduate	180	416	208	480	236	544	264	608	292	672	320	736	348	800

Note: Tuition rates subject to change. Figures listed exclude fees.

1/ AY 2005-06 tuition rates were approved by the Board of Regents, March 16, 2001, unless otherwise noted. Tuition rates effective AY 2006-07 were approved by the Board of Regents, May 19, 2005. Tuition schedules are subject to change. Fees are not included in figures.

2/ At all campuses, tuition is not charged for credit courses subsidized under contractual agreements. In accordance with University concurrent enrollment policy, students enrolling at multiple institutions/campuses during the same term pay the applicable tuition at each campus.

3/ Undergraduate resident and nonresident nursing and dental hygiene students at UHM enrolled in the regular program a $500/semester professional fee for no more than six semesters.

4/ The CBA master degrees offered in executive format charge the resident tuition established here plus additional fees delegated to and approved by the President.

Source: Executive Memorandum No. 03-05, July 16, 2003 and Executive Memorandum No. 05-01, May 23, 2005

TABLE 6
SUMMER SESSION PER-CREDIT-TUITION SCHEDULE
UNIVERSITY OF HAWAI'I
AY 2005-06 THROUGH AY 2011-12 1/
(Subject to Change, Excludes Fees)

CAMPUS	ACADEMIC YEAR													
	2005-2006 Summer 2006		2006-2007 Summer 2007		2007-2008 Summer 2008		2008-2009 Summer 2009		2009-2010 Summer 2010		2010-2011 Summer 2011		2011-2012 Summer 2012	
	Resident	Non-Res	Resident	Non-Res	Resident	Non-Res	Resident	Non-Res	Resident	Non-Res	Resident	Non-Res	Resident	Non-Res
UH MANOA 2/														
Undergraduate 3/	146	146	180	180	214	214	248	248	282	282	316	316	350	350
Graduate	200	200	243	243	286	286	329	329	372	372	415	415	458	458
Graduate - Nursing	317	317	385	707	453	842	521	977	589	1112	657	1247	725	1382
Graduate - CBA Masters 4/	454	668	454	678	454	688	538	826	622	964	706	1102	790	1240
Graduate - MAcc	338	588	412	647	454	688	538	826	622	964	706	1102	790	1240
Law - JD	505	866	537	943	569	1020	601	1097	633	1174	665	1251	697	1328
Law - LLM	912	912	993	993	1074	1074	1155	1155	1236	1236	1317	1317	1398	1398
UH HILO 2/	146	146												
Undergraduate			180	180	214	214	248	248	282	282	316	316	350	350
Graduate			243	243	286	286	329	329	372	372	415	415	458	458
UH WEST O'AHU 2/	146	146	180	180	214	214	248	248	282	282	316	316	350	350
UH COMMUNITY COLLEGES: SUMMER/SPECIAL TERM/ CUSTOMIZED PROGRAM 2/	113	146	147	180	181	214	215	248	249	282	283	316	317	350

Note: Tuition rates subject to change. Figures listed exclude fees.

1/ AY 2005-06 tuition rates were approved by the Board of Regents, March 16, 2001, unless otherwise noted. Tuition rates effective AY 2006-07 were approved by the Board of Regents, May 19, 2005. Tuition schedules are subject to change. Fees are not included in figures.

2/ At all campuses, tuition is not charged for credit courses subsidized under contractual agreements. In accordance with University concurrent enrollment policy, students enrolling at multiple institutions/campuses during the same term pay the applicable tuition at each campus.

3/ Undergraduate resident and nonresident nursing and dental hygiene students at UHM enrolled in the regular program a $500/semester professional fee for no more than six semesters.

4/ The CBA master degrees offered in executive format charge the resident tuition established here plus additional fees delegated to and approved by the President.

Source: Executive Memorandum No. 03-05, July 16, 2003 and Executive Memorandum No. 05-01, May 23, 2005

TABLE 7
APPRENTICE AND JOURNEY WORKER
PER-CLOCK-HOUR TUITION SCHEDULE 1/
UNIVERSITY OF HAWAI'I
AY 2005-06 THROUGH AY 2011-12
(Subject to Change, Excludes Fees)

	ACADEMIC YEAR						
	2005-2006	2006-2007	2007-2008	2008-2009	2009-2010	2010-2011	2011-2012
UH COMMUNITY COLLEGES	0.40	0.40	0.40	0.40	0.40	0.40	0.40

Note: Tuition rates subject to change. Figures listed exclude fees.

1/ AY 2005-06 rates were approved by Board of Regents, March 16, 2001. Rates effective AY 2006-07 were approved by the Board of Regents, May 19, 2005.

Source: Executive Memorandum No. 03-05, July 16, 2003 and Executive Memorandum No. 05-01, May 23, 2005